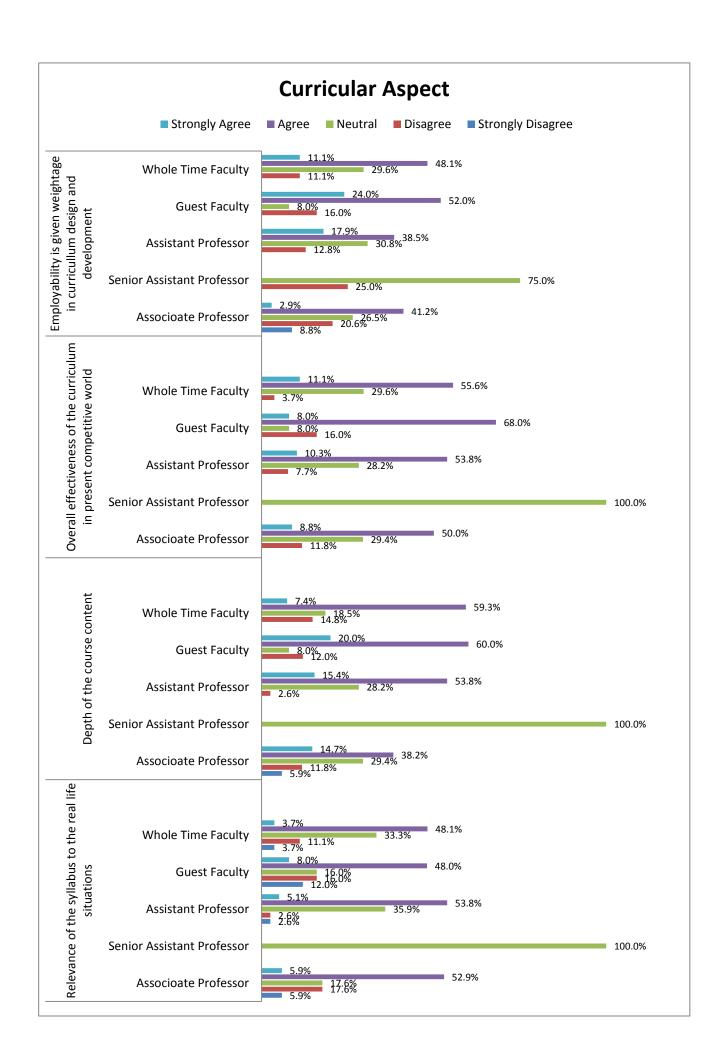
FACULTY FEEDBACK ANALYSIS (2013-2014)

Table1: Curricular Aspect of the Faculty

Curricular Aspect		Strongly Disagree	Disagree	Neutral	Agree	Strongly Agree	total
	Associate	2	6	6	18	2	34
	Professor	6%	18%	18%	53%	6%	100%
	Senior	0	0	4	0	0	4
Delevere of the	Assistant Professor			100%			100%
Relevance of the syllabus to the real life	Assistant	0	1	1	14	21	37
situations	Professor	0%	3%	3%	38%	57%	100%
Situations	Guest	3	4	4	12	2	25
	Faculty			16%	48%		100%
	Whole	1	3	9	13	1	27
	Time Faculty		11%	33%	48%		100%
	Associate	2	4	10	13	5	34
	Professor	6%	12%	29%	38%	15%	100%
	Senior	0	0	4	0	0	4
Depth of the course content	Assistant Professor			100%			100%
	Assistant	0	1	11	21	6	39
	Professor	0%	3%	28%	54%	15%	100%
	Guest	0	3	2	15	5	25
	Faculty		12%	8%	60%	20%	100%
	Whole	0	4	5	16	2	27
	Time Faculty		15%	19%	59%	7%	100%
	Associate	0	4	10	17	2	33
	Professor	0%	12%	30%	52%	6%	100%
	Senior	0	0	4	0	0	4
Overall effectiveness of	Assistant Professor			100%			100%
the curriculum in present	Assistant	0	3	11	21	4	39
competitive world	Professor		8%	28%	54%	10%	100%
	Guest	0	4	2	17	2	25
	Faculty		16%	8%	68%	8%	100%
	Whole	0	1	8	15	3	27
	Time Faculty		4%	30%	56%	11%	100%
	Associate	3	7	9	14	1	34
	Professor	9%	21%	26%	41%	3%	100%
	Senior	0	1	3	0	0	4
Employability is given	Assistant Professor		25%	75%			100%
weightage in curriculum design and development	Assistant	0	5	12	15	7	39
design and development	Professor		13%	31%	38%	18%	100%
	Guest	0	4	2	13	6	25
	Faculty		16%	8%	52%	24%	100%
	Whole	0	3	8	13	3	27
	Time Faculty		11%	30%	48%	11%	100%



A. CURRICULAR ASPECT

1. Relevance of the syllabus to the real life situations

• **Associate Professor**: 1. 53% agree the condition.

2. 18% mark it as neutral.

3. Other 18% disagree with the condition. Remaining

percentages are not significant.

• Senior Assistant Professor: 1. All the senior assistant professor i.e. 100%

considers the above mentioned condition as neutral.

• **Assistant Professor**: 1. 57% strongly agrees with the condition.

2. 38% agrees it and remaining percentages are not

significant.

• Guest Faculty: 1. 48% agrees the condition

2. 16% regards as neutral.

3. Other 16% disagree with the condition and 12% strongly

disagree. Remaining percentages are not significant.

• Whole time faculty: 1. 48% agree with the condition.

2. 33% marks the condition as neutral

3. 11% disagree with the condition. Remaining percentages

are insignificant.

2. Depth of the course content

Associate Professor: 1. 38% agree the condition.

2. 29% mark it as neutral.

3. 15% strongly agree with the condition.

4. 12% disagree with the condition. Remaining percentages

are not significant.

• Senior Assistant Professor: 1. All the senior assistant professor i.e. 100% Considers the

above mentioned condition as neutral.

Assistant Professor:
 1. 54% agrees the condition

2. 28% regards as neutral.

3. 15% strongly agrees with. Remaining percentages are not

significant.

• Guest Faculty: 1. 60% agrees the condition

2. 20% strongly agrees with the condition.

3. 12% disagrees with. Remaining percentages are not significant.

• Whole time faculty: 1. 59% agree with the condition.

2. 19% marks the condition as neutral

3. 15% disagree with the condition. Remaining percentages

are not significant.

3. Overall effectiveness of the curriculum in present competitive world

• **Associate Professor**: 1. 52% agree the condition.

2. 30% mark it as neutral.

3. 12% disagree with the condition. Remaining percentages

are negligible.

• Senior Assistant Professor: 1. According to all the senior assistant professor i.e. 100%

Consider the above mentioned condition as neutral.

Assistant Professor:
 1. 54% strongly agrees with the condition.

2. 28% regards the condition as neutral. Remaining

percentages are not significant.

• Guest Faculty: 1. 68% agrees the condition

2. Other 16% disagree with the condition. Whereas remaining

percentages are insignificant.

• Whole time faculty: 1. 56% agree with the condition.

2. 30% marks the condition as neutral

3. 11% strongly agree with the condition. Remaining

percentages are insignificant.

4. Employability is given weightage in curriculum design and development

Associate Professor:
 1. 41% agree the condition.

2. 26% mark it as neutral.

3. 21% disagree with the condition. Remaining percentages

are not significant.

• **Senior Assistant Professor:** 1. 75% mark it as neutral.

2. 25% disagree with the condition.

• **Assistant Professor**: 1. 38% agrees with the condition.

2. 31% regards the condition as neutral.

3. 18% strongly agrees with the condition.

4. 13% disagrees with the condition.

Guest Faculty:1. 52% agrees the condition

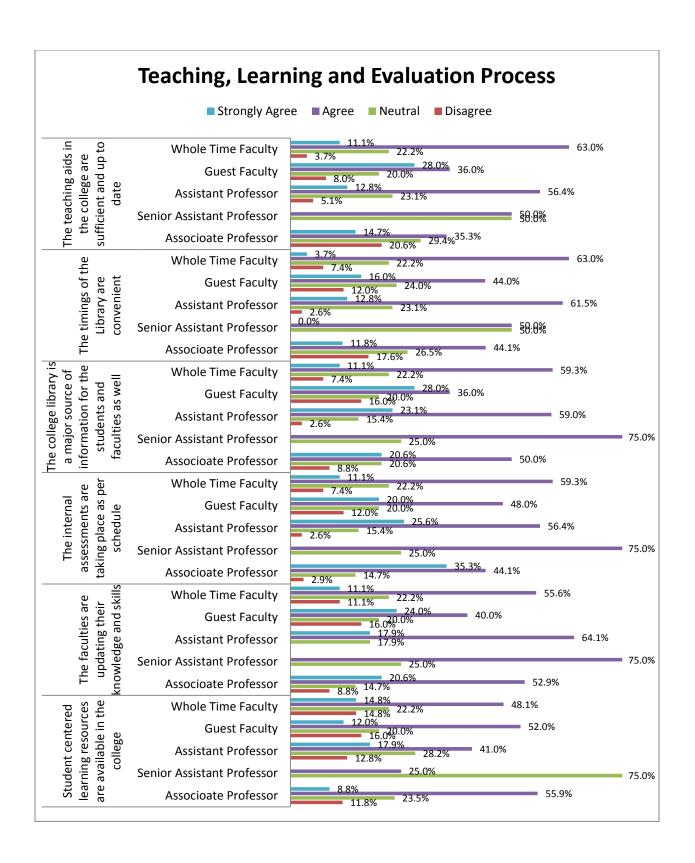
- 2. 24% strongly agrees with
- 3. Other 16% disagree with the condition. Whereas remaining percentages are insignificant.
- Whole time faculty:
- 1. 48% agrees with the condition.
- 2. 30% considers it as neutral
- 3. 11% strongly agree with the condition. However other
- 11% disagree with the above condition.

Table 2- Teaching, Learning and Evaluation Process:

		Strongly Disagree	Disagree	Neutral	Agree	Strongly Agree	Total
	Associate	0	4	8	19	3	34
	Professor		12%	24%	56%	9%	100%
	Senior	0	0	3	1	0	4
Student centered learning resources are	Assistant Professor			75%	25%		100%
available in the college	Assistant	0	5	11	16	7	39
	Professor		13%	28%	41%	18%	100%
	Guest	0	4	5	13	3	25
	Faculty		16%	20%	52%	12%	100%
	Whole Time	0	4	6	13	4	27
	Faculty		15%	22%	48%	15%	100%
	Associate	1	3	5	18	7	34
	Professor	3	9%	15%	53%	21%	100%
The faculties are updating their knowledge and skills	Senior Assistant Professor	0	0	1	3	0	4
		18		25%	75%		100%
	Assistant	0	0	7	25	7	39
	Professor			18%	64%	18%	100%
	Guest Faculty	0	4	5	10	6	25
			16%	20%	40%	24%	100%
	Whole Time Faculty	0	3	6	15	3	27
		-	11%	22%	56%	11%	100%
	Associate	1	1	5	15	12	34
	Professor	3%	3%	15%	44%	35%	100%
	Senior	0	0	1	3	0	4
- 1	Assistant Professor			25%	75%		100%
The internal assessments are taking	Assistant	0	1	6	22	10	39
place as per schedule	Professor		3%	15%	56%	26%	100%
	Guest	0	3	5	12	5	25
	Faculty	-	12%	20%	48%	20%	100%
	Whole Time	0	2	6	16	3	27
	Faculty		7%	22%	59%	11%	100%
	Associate	0	3	7	17	7	34
	Professor		9%	21%	50%	21%	100%
The college library is a	Senior	0	0	1	3	0	4
The college library is a major source of	Assistant Professor		3	25%	75%		100%
information for the	Assistant	0	1	6	23	9	39

students and faculties	Professor		3%	15%	59%	23%	100%
as well	Guest	0	4	5	9	7	25
	Faculty		16%	20%	36%	28%	100%
	Whole Time	0	2	6	16	3	27
	Faculty		7%	22%	59%	11%	100%
	Associate	0	6	9	15	4	34
	Professor		18%	26%	44%	12%	100%
	Senior	0	0	2	2	0	4
The timings of the	Assistant Professor			50%	50%	0%	100%
Library are convenient	Assistant	0	1	9	24	5	39
	Professor		3%	23%	62%	13%	100%
	Guest	1	3	6	11	4	25
	Faculty	4%	12%	24%	44%	16%	100%
	Whole Time	1	2	6	17	1	27
	Faculty	4%	7%	22%	63%	4%	100%
	Associate	0	7	10	12	5	34
	Professor		21%	29%	35%	15%	100%
	Senior	0	0	2	2	0	4
	Assistant Professor			50%	50%		100%
The teaching aids in the college are sufficient	Assistant	1	2	9	22	5	39
and up to date	Professor	3%	5%	23%	56%	13%	100%
	Guest	2	2	5	9	7	25
	Faculty	8%	8%	20%	36%	28%	100%
	Whole Time Faculty	0	1	6	17	3	27
			4%	22%	63%	11%	100%
	Associate	2	2	8	18	4	34
	Professor	6%	6%	24%	53%	12%	100%
	Senior	0	0	2	2	0	4
The teachers are	Assistant Professor			50%	50%		100%
encouraged to carry research	Assistant	0	3	7	24	5	39
research	Professor		8%	18%	62%	13%	100%
	Guest	1	2	5	13	4	25
	Faculty	4%	8%	20%	52%	16%	100%
	Whole Time	1	3	6	16	1	27
	Faculty	4%	11%	22%	59%	4%	100%
	Associate	1	1	6	20	6	34
	Professor	3%	3%	18%	59%	18%	100%
The teachers are	Senior Assistant	0	0	2	2	0	4
encouraged to organize	Professor		0%	50%	50%		100%
seminars/workshop/sym posia/conferences	Assistant	0	2	6	22	9	39
posia/conferences	Professor		5%	15%	56%	23%	100%
	Guest	1	3	5	10	6	25
	Faculty	4%	12%	20%	40%	24%	100%
	Whole Time	1	1	7	14	4	27
	Faculty	4%	4%	26%	52%	15%	100%
	Associate	0	3	6	21	4	34
	Professor		9%	18%	62%	12%	100%
	Senior	0	0	2	2	0	4

The teachers are encouraged to	Assistant Professor			50%	50%	0%	100%
participate in	Assistant	0	3	7	22	7	39
seminars/workshops/sy mposia/conferences	Professor		8%	18%	56%	18%	100%
imposi <i>ai</i> conferences	Guest	0	3	4	15	3	25
	Faculty		12%	16%	60%	12%	100%
	Whole Time	0	3	7	17	0	27
	Faculty		11%	26%	63%		100%
The teachers are encouraged to undertake extension	Associate	1	2	11	15	5	34
	Professor	3%	6%	32%	44%	15%	100%
	Senior	0	0	3	1	0	4
	Assistant Professor			75%	25%		100%
	Assistant	0	1	10	22	6	39
service programmers	Professor		3%	26%	56%	15%	100%
	Guest Faculty	0	4	4	11	6	25
			16%	16%	44%	24%	100%
	Whole Time	1	1	5	17	3	27
	Faculty	4%	4%	19%	63%	11%	100%
	Associate	2	7	8	14	3	34
	Professor	6%	21%	24%	41%	9%	100%
	Senior	0	2	2	0	0	4
The evaluation system followed by the	Assistant Professor		50%	50%			100%
University is effective	Assistant	0	4	14	19	2	39
•	Professor		10%	36%	49%	5%	100%
	Guest	0	3	5	11	6	25
	Faculty		12%	20%	44%	24%	100%
	Whole Time	0	5	5	16	1	27
	Faculty		19%	19%	59%	4%	100%



B. Teaching. Learning and Evaluation Process

1. Student centered learning resources are available in the college

Associate Professor: 1. 56% agrees with the condition.

2. 24% marks it as neutral.

3. 12% disagree with the condition. Remaining

percentages are insignificant.

• **Senior Assistant Professor**: 1. 75% mark it as neutral.

2. 25% disagree with the condition.

Assistant Professor:
 1. 41% agrees with the condition.

2. 28% regards the condition as neutral.3. 18% strongly agrees with the condition.

4. 13% disagrees with the condition.

• Guest Faculty: 1. 52% agree with the condition.

2. 20% marks the condition as neutral.3. 16% disagrees with the condition4. 12% strongly agree with the condition.

• Whole time faculty: 1. 48% agree with the condition.

2. 22% marks the condition as neutral.3. 15% disagrees with the condition

4. Other 15% strongly agree with the condition.

2. The faculties are updating their knowledge and skill

Associate Professor:1. 53% agrees with the condition.

2. 21% strongly agrees with.

3. 15% marks the condition as neutral. Remaining

percentages are not significant.

• **Senior Assistant Professor:** 1. 75% agrees with the condition.

2. 25% regards the condition as neutral.

• **Assistant Professor:** 1. 64% agree with the condition.

2. 18% marks the condition as neutral.

3. Other 18% strongly agrees with the condition.

• **Guest Faculty:** 1. 40% agree with the condition.

2. 24% strongly agree with the condition.3. 16% disagrees with the condition4. 20% marks the condition as neutral.

• Whole time faculty: 1. 56% agree with the condition.

2. 22% marks the condition as neutral.

- 3. 11% disagrees with the condition
- 4. Other 11% strongly agree with the condition.

3. The internal assessments are taking place as per schedule

- Associate Professor:
 1. 44% agrees with the condition.
 - 2. 35% strongly agrees with.
 - 3. 15% marks the condition as neutral. Remaining

percentages are insignificant.

- **Senior Assistant Professor:** 1. 75% agrees with the condition.
 - 2. 25% regards the condition as neutral.
- **Assistant Professor:** 1. 56% agree with the condition.
 - 2. 26% strongly agrees with.
 - 3. 15% marks the condition as neutral. Remaining

percentages are not significant.

- Guest Faculty: 1. 48% agree with the condition.
 - 2. 20% marks the condition as neutral.
 - 3. 12% disagrees with the condition
 - 4. Remaining 20% strongly agrees with the condition.
- Whole time faculty: 1. 59% agree with the condition.
 - 2. 22% marks the condition as neutral.
 - 3. 11% strongly agrees with the condition. Remaining

percentages are negligible.

4. The college library is a major source of information for the students and faculties as well

- **Associate Professor:** 1. 50% agrees with the condition.
 - 2. 21% strongly agrees with.
 - 3. Other 21% marks the condition as neutral. Remaining

percentages are insignificant.

- **Senior Assistant Professor:** 1. 75% agrees with the condition.
 - 2. 25% regards the condition as neutral.
- **Assistant Professor:** 1. 59% agree with the condition.
 - 2. 23% strongly agrees with.
 - 3. 15% marks the condition as neutral. Remaining

- Guest Faculty: 1. 36% agree with the condition.
 - 2. 28% strongly agrees with the condition
 - 3. 20% marks the condition as neutral.
 - 4. 16% disagrees with the condition

• Whole time faculty: 1. 59% agree with the condition.

2. 22% marks the condition as neutral.

3. 11% strongly agrees with the condition. Remaining

percentages are not significant.

5. The timings of the library are convenient

• **Associate Professor:** 1. 44% agrees with the condition.

2. 26% marks the condition as neutral3. 18% disagrees with the condition

4. 12% strongly agrees with the condition.

• **Senior Assistant Professor:** 1. 50% agrees with the condition.

2. 50% regards the condition as neutral.

Assistant Professor:
 1. 62% agree with the condition.

2. 13% strongly agrees with.

3. 23% marks the condition as neutral. Remaining

percentages are not significant.

• Guest Faculty: 1. 44% agree with the condition.

2. 24% marks the condition as neutral.3. 16% strongly agree with the condition.

4. 12% disagrees with the condition

• Whole time faculty: 1. 63% agree with the condition.

2. 22% marks the condition as neutral.

3. 4% strongly agrees and strongly disagree with the

condition. Remaining percentages are negligible.

6. The teaching aids in the college are sufficient and up to date

• **Associate Professor:** 1. 35% agrees with the condition.

2. 29% marks the condition as neutral3. 21% disagrees with the condition

4. 15% strongly agrees with the condition.

• **Senior Assistant Professor**: 1. 50% agrees with the condition.

2. 50% regards the condition as neutral.

Assistant Professor:
 1. 56% agree with the condition.

2. 13% strongly agrees with.

3. 23% marks the condition as neutral. Remaining

• Guest Faculty: 1. 36% agree with the condition.

2. 20% marks the condition as neutral.

3. 28% strongly agree with the condition.

Whole time faculty: 1. 63% agree with the condition.

2. 22% marks the condition as neutral.

3. 11% strongly agrees with the condition. Remaining

percentages are negligible.

7. The teachers are encouraged to carry research

Associate Professor:
 1. 53% agrees with the condition.

2. 24% marks the condition as neutral

3. 12% strongly agrees with the condition.

• **Senior Assistant Professor:** 1. 50% agrees with the condition.

2. 50% regards the condition as neutral.

• **Assistant Professor:** 1. 62% agree with the condition.

2. 13% strongly agrees with.

3. 18% marks the condition as neutral. Remaining

percentages are not significant.

Guest Faculty: 1. 52% agree with the condition.

2. 20% marks the condition as neutral.

3. 16% strongly agree with the condition. Remaining

percentages are not significant.

• Whole time faculty: 1. 59% agree with the condition.

2. 22% marks the condition as neutral.

3. 11% disagrees with the condition. Remaining

percentages are negligible.

8. The teachers are encouraged to organize seminars/workshop/symposia/conference

• **Associate Professor:** 1. 59% agrees with the condition.

2. 22% marks the condition as neutral

3. 11% disagrees with the condition. Remaining

percentages are negligible.

• **Senior Assistant Professor**: 1. 50% agrees with the condition.

2. 50% regards the condition as neutral.

• **Assistant Professor:** 1. 56% agree with the condition.

2. 23% strongly agrees with.

3. 15% marks the condition as neutral. Remaining

• Guest Faculty: 1. 40% agree with the condition.

2. 20% marks the condition as neutral.3. 24% strongly agree with the condition.

4. 12% disagrees with the condition

Whole time faculty: 1. 52% agree with the condition.

2. 26% marks the condition as neutral.

3. 15% strongly agrees with the condition. Remaining

percentages are negligible.

9. The teachers are encouraged to participate in seminars/workshop/symposia/conference

• **Associate Professor**: 1. 62% agrees with the condition.

2. 18% marks the condition as neutral

3. 12% strongly agrees with the condition. Remaining

percentages are negligible.

• **Senior Assistant Professor:** 1. 50% agrees with the condition.

2. 50% regards the condition as neutral.

• **Assistant Professor**: 1. 56% agree with the condition.

2. 18% strongly agrees with.

3. 18% marks the condition as neutral. Remaining

percentages are not significant.

• Guest Faculty: 1. 60% agree with the condition.

2. 16% marks the condition as neutral.

3. 12% strongly agree with the condition.

4. 12% disagrees with the condition.

• Whole time faculty: 1. 63% agree with the condition.

2. 26% marks the condition as neutral.

3. 11% disagrees with the condition.

10. The teachers are encouraged to undertake extension service programs

Associate Professor: 1. 44% agrees with the condition.

2. 15% strongly agrees with.

3. 32% regards the condition as neutral. Remaining

percentages are not significant.

• **Senior Assistant Professor:** 1. 25% agrees with the condition.

2. 75% regards the condition as neutral.

Assistant Professor: 1. 56% agree with the condition.

2. 26% marks the condition as neutral.

3. 15% strongly agree with the condition.

- **Guest Faculty:** 1. 44% agree with the condition.
 - 2. 24% strongly agree with the condition.
 - 3. 16% disagrees with the condition
 - 4. 16% marks the condition as neutral.
- Whole time faculty: 1. 63% agree with the condition.
 - 2. 19% marks the condition as neutral.
 - 3. 11% strongly agree with the condition. Remaining percentages are not significant.

11. The evaluation system followed by the university is effective

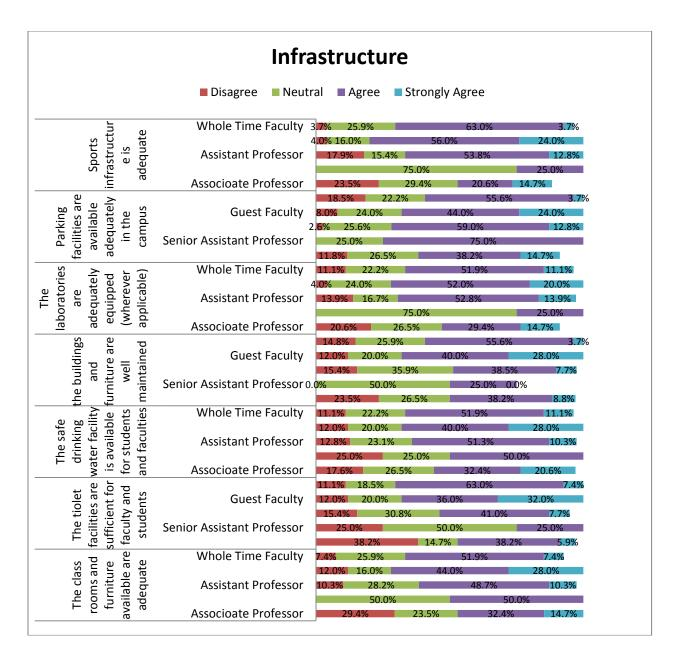
- **Associate Professor:** 1. 41% agrees with the condition.
 - 2. 21% disagrees with.
 - 3. 24% marks the condition as neutral. Remaining percentages are insignificant.
- **Senior Assistant Professor:** 1. 50% disagrees with the condition.
 - 2. 50% regards the condition as neutral.
- **Assistant Professor:** 1. 49% agrees with the condition.
 - 2. 36% marks the condition as neutral. Remaining percentages are not significant.
- Guest Faculty: 1. 44% agree with the condition.
 - 2. 24% strongly agrees with the condition
 - 3. 20% marks the condition as neutral.
 - 4. 12% disagrees with the condition.
- Whole time faculty: 1. 59% agree with the condition.
 - 2. 19% marks the condition as neutral. 3. 19% disagrees with the condition. Remaining percentages are not significant

Table 3 - Infrastructure

The class rooms and furniture	Associate	0	10	8	11	5	34
available are adequate	Professor						
			29%	24%	32%	15%	100%
	Senior	0	0	2	2	0	4
	Assistant						
	Professor						
				50%	50%		100%
	Assistant	1	4	11	19	4	39
	Professor						
		3%	10%	28%	49%	10%	100%
	Guest Faculty	0	3	4	11	7	25
			12%	16%	44%	28%	100%
	Whole Time	2	2	7	14	2	27
	Faculty						
		7%	7%	26%	52%	7%	100%
The toilet facilities are	Associate	1	13	5	13	2	34

sufficient for faculty and	Professor						
students	110103501	3%	38%	15%	38%	6%	100%
	Senior Assistant	0	1	2	1	0	4
	Professor						
			25%	50%	25%	1	100%
	Assistant Professor	2	6	12	16	3	39
		5%	15%	31%	41%	8%	100%
	Guest Faculty	0	3	5	9	8	25
			12%	20%	36%	32%	100%
	Whole Time Faculty	0	3	5	17	2	27
			11%	19%	63%	7%	100%
The safe drinking water facility is available for students and	Associate Professor	1	6	9	11	7	34
faculties		3%	18%	26%	32%	21%	100%
	Senior Assistant Professor	0	1	1	2	0	4
			25%	25%	50%		100%
	Assistant Professor	1	5	9	20	4	39
	-	3%	13%	23%	51%	10%	100%
	Guest Faculty	0	3	5	10	7	25
	_		12%	20%	40%	28%	100%
	Whole Time Faculty	1	3	6	14	3	27
		4%	11%	22%	52%	11%	100%
The buildings and furniture are well maintained	Associate Professor	1	8	9	13	3	34
		3%	24%	26%	38%	9%	100%
	Senior Assistant Professor	1	0	2	1	0	4
	Tiolessoi	25%	0%	50%	25%	0%	100%
	Assistant Professor	1	6	14	15	3	39
	Tiolessoi	3%	15%	36%	38%	8%	100%
	Guest Faculty	0	3	5	10	7	25
	Guest Faculty	0%	12%	20%	40%	28%	100%
	Whole Time Faculty	0	4	7	15	1	27
	racarry	0%	15%	26%	56%	4%	100%
The laboratories are adequately equipped (wherever	Associate Professor	3	7	9	10	5	34
applicable)		9%	21%	26%	29%	15%	100%
аррисаотся	Senior Assistant Professor	0	0	3	1	0	4
				75%	25%		100%
	Assistant Professor	1	5	6	19	5	36
		3%	14%	17%	53%	14%	100%
	Guest Faculty	0	1	6	13	5	25
	ĺ		4%	24%	52%	20%	100%
	Whole Time Faculty	1	3	6	14	3	27
	, , ,	4%	11%	22%	52%	11%	100%
Parking facilities are available adequately in the campus	Associate Professor	3	4	9	13	5	34

			9%	12%	26%	38%	15%	100%
		Senior	0	0	1	3	0	4
		Assistant						
		Professor						
					25%	75%		100%
		Assistant Professor	0	1	10	23	5	39
				3%	26%	59%	13%	100%
		Guest Faculty	0	2	6	11	6	25
				8%	24%	44%	24%	100%
		Whole Time Faculty	0	5	6	15	1	27
				19%	22%	56%	4%	100%
Sports intadequate	frastructure is	Associate Professor	4	8	10	7	5	34
•			12%	24%	29%	21%	15%	100%
		Senior Assistant Professor	0	0	3	1	0	4
					75%	25%		100%
		Assistant Professor	0	7	6	21	5	39
				18%	15%	54%	13%	100%
		Guest Faculty	0	1	4	14	6	25
		•		4%	16%	56%	24%	100%
		Whole Time Faculty	1	1	7	17	1	27
			4%	4%	26%	63%	4%	100%



C. Infrastructure

1. The classrooms and furniture available are adequate

- **Associate Professor:** 1. 32% agrees with the condition.
 - 2. 24% marks the condition as neutral
 - 3. 29% disagrees with the condition
 - 4. 15% strongly agrees with the condition.
- **Senior Assistant Professor:** 1. 50% agrees with the condition.
 - 2. 50% regards the condition as neutral.

- Assistant Professor:
 1. 49% agree with the condition.
 - 2. 28% marks the condition as neutral. Remaining

percentages are not significant.

- Guest Faculty: 1. 44% agree with the condition.
 - 2. 16% marks the condition as neutral.
 - 3. 28% strongly agree with the condition.
 - 4. 12% disagrees with the condition.
- Whole time faculty: 1. 52% agree with the condition.
 - 2. 26% marks the condition as neutral. Remaining

percentages are not significant.

2. The toilet facilities are sufficient for faculty and students

- Associate Professor:1. 38% agrees with the condition.
 - 2. 15% regards the condition as neutral.
 - 3. 38% disagrees with the condition. Remaining

percentages are not significant.

- Senior Assistant Professor: 1. 25% agrees with the condition.
 - 2. 50% regards the condition as neutral.
 - 3. 25% disagrees with the condition.
- **Assistant Professor:** 1.41% agree with the condition.
 - 2. 31% marks the condition as neutral.
 - 3. 15% disagree with the condition. Remaining

percentages are not significant.

- **Guest Faculty:** 1. 36% agree with the condition.
 - 2. 32% strongly agree with the condition.
 - 3. 12% disagrees with the condition.
 - 4. 20% marks the condition as neutral.
- Whole time faculty: 1. 63% agree with the condition.
 - 2. 19% marks the condition as neutral.
 - 3. 11% disagree with the condition. Remaining

percentages are not significant.

3. The safe drinking water facility is available for students and faculties

- Associate Professor:
 1. 32% agrees with the condition.
 - 2. 26% marks the condition as neutral.
 - 3. 21% strongly agree with the condition
 - 4. 18% disagrees with the condition. Remaining

- **Senior Assistant Professor:** 1. 50% agrees with the condition.
 - 2. 25% regards the condition as neutral.
 - 3. 25% disagrees with the condition.
- **Assistant Professor :** 1. 51% agree with the condition.
 - 2. 23% marks the condition as neutral.
 - 3. 13% disagrees with the condition. Remaining

percentages are not significant.

- Guest Faculty: 1. 40% agree with the condition.
 - 2. 28% strongly agrees with the condition3. 20% marks the condition as neutral.
 - 4. 12% disagrees with the condition. Remaining

percentages are not significant.

- Whole time faculty: 1. 52% agree with the condition.
 - 2. 22% marks the condition as neutral.
 - 3. 11% strongly agrees with the condition
 - 4. 11% disagrees with the condition. Remaining

percentages are not significant

4. The buildings and furniture are well maintained

- Associate Professor:1. 38% agrees with the condition.
 - 2. 26% marks the condition as neutral.
 - 3. 24% disagrees with the condition.
- **Senior Assistant Professor:** 1. 25% agrees with the condition.
 - 2. 50% regards the condition as neutral.
 - 3. 25% strongly disagree with the condition.
- **Assistant Professor:** 1. 38% agree with the condition.
 - 2. 36% marks the condition as neutral.
 - 3. 15% disagrees with the condition. Remaining

percentages are not significant.

- Guest Faculty: 1. 40% agree with the condition.
 - 2. 20% marks the condition as neutral.
 - 3. 28% strongly agree with the condition.
 - 4. 12% disagrees with the condition.
- Whole time faculty: 1.56% agree with the condition.
 - 2. 26% marks the condition as neutral.
 - 3. 15% disagree with the condition. Remaining

5. The laboratories are adequately equipped (whenever applicable)

Associate Professor:1. 29% agrees with the condition.

2. 26% marks the condition as neutral

3. 15% strongly agrees with the condition.

4. 21% disagrees with the condition Remaining

percentages are negligible.

• **Senior Assistant Professor:** 1. 25% agrees with the condition.

2. 75% regards the condition as neutral.

• **Assistant Professor:** 1. 53% agree with the condition.

2. 14% strongly agrees with.

3. 17% marks the condition as neutral.

4. 14% disagrees with the condition. Remaining

percentages are not significant.

• Guest Faculty: 1. 52% agree with the condition.

2. 24% marks the condition as neutral.

3. 20% strongly agree with the condition. Remaining

percentages are not significant.

■ Whole time faculty: 1. 52% agrees with the condition.

2. 22% marks the condition as neutral

3. 11% strongly agrees with the condition.

4. 11% disagrees with the condition. Remaining

percentages are negligible.

6. Parking facilities are available adequately in the campus

• **Associate Professor:** 1. 38% agrees with the condition.

2. 26% regards the condition as neutral.

3. 12% disagrees with the condition.

4. 15% strongly agrees with the condition. . Remaining

percentages are negligible.

• **Senior Assistant Professor:** 1. 75% agrees with the condition.

2. 25% regards the condition as neutral.

• **Assistant Professor:** 1. 59% agree with the condition.

2. 26% marks the condition as neutral.

3. 13% strongly agrees with the condition. Remaining

percentages are not significant.

• Guest Faculty: 1. 44% agree with the condition.

2. 24% strongly agree with the condition.

- 3. 24% marks the condition as neutral. Remaining percentages are not significant.
- Whole time faculty:
- 1. 56% agree with the condition.
- 2. 22% marks the condition as neutral.
- 3. 19% disagree with the condition. Remaining percentages are not significant.

7. Sports infrastructure is adequate

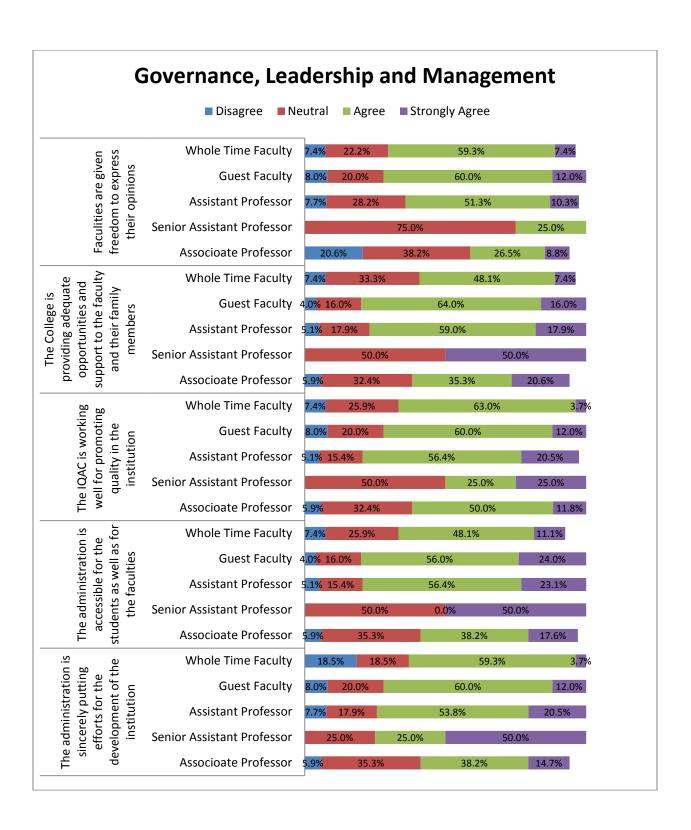
- Associate Professor:1. 21% agrees with the condition.
 - 2. 29% marks the condition as neutral3. 24% disagrees with the condition.
 - 4. 15% strongly agrees with the condition.
 - 5. 12% strongly disagree with the condition.
- **Senior Assistant Professor:** 1. 25% agrees with the condition.
 - 2. 75% regards the condition as neutral.
- **Assistant Professor:** 1. 54% agree with the condition.
 - 2. 13% strongly agrees with.
 - 3. 15% marks the condition as neutral.4.18% disagrees with the condition.
- Guest Faculty: 1. 56% agree with the condition.
 - 2. 16% marks the condition as neutral.
 - 3. 24% strongly agree with the condition. Remaining
 - percentages are negligible.
- **Whole time faculty:** 1. 63% agree with the condition.
 - 2. 26% marks the condition as neutral. Remaining
 - percentages are negligible.

Table 4- Governance, Leadership and Management

	Associate	2	2	12	13	5	34
	Professor	6%	6%	35%	38%	15	100%
		070	070	33%	36%	%	100%
	Senior	0	0	1	1	2	4
	Assistant						
	Professor						
The administration is sincerely				25%	25%	50	100%
putting efforts for the						%	
development of the institution	Assistant	0	3	7	21	8	39
	Professor						
			8%	18%	54%	21	100%
						%	
	Guest Faculty	0	2	5	15	3	25
			8%	20%	60%	12	100%
						%	
	Whole Time	0	5	5	16	1	27

	Faculty						
	1 de die		19%	19%	59%	4 %	100%
	Associate Professor	1	2	12	13	6	34
		3%	6%	35%	38%	18 %	100%
	Senior Assistant Professor	0	0	2	0	2	4
The administration is	Tiolessor			50%	0%	50 %	100%
accessible for the students as well as for the faculties	Assistant Professor	0	2	6	22	9	39
			5%	15%	56%	23 %	100%
	Guest Faculty	0	1	4	14	6	25
			4%	16%	56%	24 %	100%
	Whole Time Faculty	2	2	7	13	3	27
		7%	7%	26%	48%	11 %	100%
	Associate Professor	0	2	11	17	4	34
	110100001		6%	32%	50%	12	100%
	Senior Assistant Professor	0	0	2	1	1	4
The IQAC is working well for				50%	25%	25 %	100%
promoting quality in the institution	Assistant Professor	1	2	6	22	8	39
		3%	5%	15%	56%	21 %	100%
	Guest Faculty	0	2	5	15	3	25
			8%	20%	60%	12 %	100%
	Whole Time Faculty	0	2	7	17	1	27
			7%	26%	63%	4 %	100%
	Associate Professor	2	2	11	12	7	34
		6%	6%	32%	35%	21 %	100%
	Senior Assistant Professor	0	0	2	0	2	4
The College is providing adequate opportunities and				50%		50 %	100%
support to the faculty and their family members	Assistant Professor	0	2	7	23	7	39
<u>.</u>			5%	18%	59%	18 %	100%
	Guest Faculty	0	1	4	16	4	25
		0%	4%	16%	64%	16 %	100%
	Whole Time Faculty	1	2	9	13	2	27
		4%	7%	33%	48%	7	100%

						%	
	Associate Professor	2	7	13	9	3	34
		6%	21%	38%	26%	9 %	100%
	Senior Assistant Professor	0	0	3	1	0	4
				75%	25%	0 %	100%
Faculties are given freedom to express their opinions	Assistant Professor	1	3	11	20	4	39
		3%	8%	28%	51%	10 %	100%
	Guest Faculty	0	2	5	15	3	25
			8%	20%	60%	12 %	100%
	Whole Time Faculty	1	2	6	16	2	27
		4%	7%	22%	59%	7 %	100%



D. Governance, Leadership and Management

1. The administration is sincerely putting efforts for the development of the institution

• **Associate Professor**: 1. 38% agrees with the condition.

2. 35% regards the condition as neutral.

3. 15% strongly agrees with the condition. Remaining

percentages are not significant.

• Senior Assistant Professor: 1. 25% agrees with the condition.

2. 25% regards the condition as neutral.3. 50% strongly agrees with the condition.

• **Assistant Professor:** 1. 54% agree with the condition.

2. 18% marks the condition as neutral.

3. 21% strongly agree with the condition. Remaining

percentages are not significant.

• Guest Faculty: 1. 60% agree with the condition.

2. 12% strongly agree with the condition.

3. 20% marks the condition as neutral. Remaining

percentages are not significant.

• Whole time faculty: 1. 59% agree with the condition.

2. 19% marks the condition as neutral.

3. 19% disagree with the condition. Remaining

percentages are not significant.

2. The administration is accessible for the students as well as for the faculties

Associate Professor:
 1. 38% agrees with the condition.

2. 35% regards the condition as neutral.

3. 18% strongly agrees with the condition. Remaining

percentages are not significant.

• **Senior Assistant Professor**: 1. 50% strongly agrees with the condition.

2. 50% regards the condition as neutral.

• **Assistant Professor:** 1. 56% agree with the condition.

2. 15% marks the condition as neutral.

3. 23% strongly agree with the condition. Remaining

percentages are not significant.

• Guest Faculty: 1. 56% agree with the condition.

2. 24% strongly agree with the condition.

3. 16% marks the condition as neutral. Remaining

- Whole time faculty: 1. 48% agree with the condition.
 - 2. 26% marks the condition as neutral.
 - 3. 11% strongly agree with the condition. Remaining percentages are not significant.

3. The IQAC is working well fo4 promoting quality in the institution

- Associate Professor: 1. 50% agrees with the condition.
 - 2. 32% marks the condition as neutral
 - 3. 12% strongly agree with the condition. Remaining

percentages are not significant.

- **Senior Assistant Professor:** 1. 25% agrees with the condition.
 - 2. 50% regards the condition as neutral.
 - 3. 25% strongly disagree with the condition.
- **Assistant Professor**: 1. 56% agree with the condition.
 - 2. 15% marks the condition as neutral.
 - 3. 21% strongly agrees with the condition. Remaining

percentages are not significant.

- Guest Faculty: 1. 60% agree with the condition.
 - 2. 20% marks the condition as neutral.
 - 3. 12% strongly agree with the condition. Remaining

percentages are not significant.

- Whole time faculty: 1. 63% agree with the condition.
 - 2. 26% marks the condition as neutral. Remaining

percentages are not significant.

4. The College is providing adequate opportunities and support to the faculty and their family members

- **Associate Professor:** 1. 35% agrees with the condition.
 - 2. 32% regards the condition as neutral.
 - 3. 21% strongly agrees with the condition. Remaining

percentages are not significant.

- **Senior Assistant Professor:** 1. 50% regards the condition as neutral.
 - 2. 50% strongly agrees with the condition.
- **Assistant Professor**: 1. 59% agree with the condition.
 - 2. 18% marks the condition as neutral.
 - 3. 18% strongly agree with the condition. Remaining

- **Guest Faculty:** 1. 64% agree with the condition.
 - 2. 16% strongly agree with the condition.

3. 16% marks the condition as neutral. Remaining percentages are not significant.

Whole time faculty:

- 1. 48% agree with the condition.
- 2. 33% marks the condition as neutral. Remaining percentages are not significant.

5. Faculties are given freedom to express their opinions

Associate Professor:

- 1. 26% agrees with the condition.
- 2. 38% regards the condition as neutral.
- disagrees with the condition. Remaining

percentages are not significant.

- **Senior Assistant Professor:** 1. 75% regards the condition as neutral.
 - 2. 25% agrees with the condition.

Assistant Professor:

- 1. 51% agree with the condition.
- 2.28% regards the condition as neutral
- 3.10% strongly agree with the condition. Remaining

percentages are not significant.

Guest Faculty:

- 1. 60% agree with the condition.
- 2. 38% regards the condition as neutral.
- 3. 12% strongly agree with the condition. Remaining

percentages are not significant.

Whole time faculty:

- 1. 59% agree with the condition
- 2.22% regards the condition neutral. Remaining as

percentages are not significant.

Conclusion:

From the above tables we have seen that in Curricular Aspect for the conditions Relevance of the syllabus to the real life situations, Depth of the course content, Overall effectiveness in the curriculum in present competitive world and Employability is given weightage in curriculum design and development

Associate Professors has agreed with the conditions with 53%,38%,52%, 41%

Senior Associate Professor has regards the conditions as neutral with 100%, 100%, 100%, 75%

Assistant Professors strongly with 57% and agreed with the condition with agree 54%, 54%, 38%

Whole time Faculty agrees with the condition with 57%, 54%,54%38%

Guest Faculty agrees with 48%,59%,56%,48%.

In Teaching ,Learning and Evaluation Process for the condition the teachers are encoursed to participate in seminars to participate in seminars/workshops/symposia/conferences the Associate Professors has agreed with the conditions with maximum of 62% Senior Assistant Professors and Assistant Professors agreed with the condition the faculities are updating their knowledge and skills with maximum of 75%, 64% the whole time faculty has agreed with the condition the timings of the library are convenient, the teaching aids in the college are sufficient and up to date and the teachers are encouraged to participate in seminars/workshops/symposia/conferences with maximum of 63% Guest faculty agreed with the condition the teachers are encouraged to participate in seminars/workshops/symposia/conferences with maximum of 60%

In Infrastructure for the condition the toilet facilities are sufficient for faculty and students the Associate Professors and whole time Faculty has agreed with maximum of 38%,63% Parking faculities are available adequately in the campus the Associate Professors has agreed with maximum of 38%, Senior Assistant Professors with 75% Sports infrastructure is adequate whole time Faculty and Guest Faculty agreed with the maximum of 63%,56%

Lastly in Governance, Leadership and Management for the condition the IQAC is working well for promoting quality in the institution the Associate Professors , Senior Assistant Professors and whole time Faculty has agreed with the condition with maximum of 50%, 25% and 63% for the condition the college is providing adequate opportunities and support to the faculty and their family members the Guest Faculty has agreed with the maximum of 64%