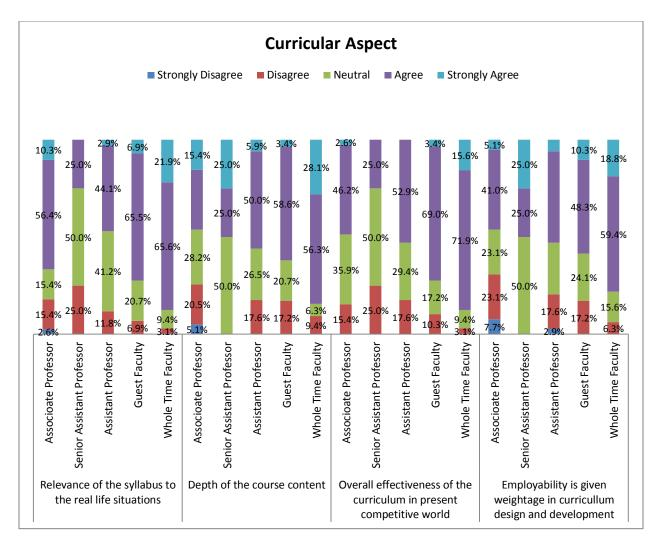
FACULTY FEEDBACK ANALYSIS (2014-2015)

Table 1: Curricular Aspect of the Faculties

Curricular Aspect		Strongly Disagree	Disagree	Neutral	Agree	Strongly Agree	total
Relevance of the syllabus	Associate	1	6	6	22	4	39
to the real life situations	Professor	3%	15%	15%	56%	10%	100%
	Senior	0	1	2	1	0	4
	Assistant	0%	25%	50%	25%	0%	100%
	Professor						
	Assistant	0	4	14	15	1	34
	Professor	0%	12%	41%	44%	3%	100%
	Guest	0	2	6	19	2	29
	Faculty	0%	7%	21%	66%	7%	100%
	Whole	0	1	3	21	7	32
	Time	0%	3%	9%	66%	22%	100%
	Faculty						
Depth of the course	Associate	2	8	11	12	6	39
content	Professor	5%	21%	28%	31%	15%	100%
	Senior	0	0	2	1	1	4
	Assistant Professor	0%	0%	50%	25%	25%	100%
	Assistant	0	6	9	17	2	34
	Professor	0%	18%	26%	50%	6%	100%
	Guest	0	5	6	17	1	29
	Faculty	0.0%	17.2%	20.7%	58.6%	3.4%	100.0%
	Whole	0	3	2	18	9	32
	Time Faculty	0.0%	9.4%	6.3%	56.3%	28.1%	100.0%
Overall effectiveness of	Associate	0	6	14	18	1	39
the curriculum in present	Professor	0.0%	15.4%	35.9%	46.2%	2.6%	100.0%
competitive world	Senior	0	1	2	1	0	4
	Assistant Professor	0%	0	1	0	0	1
	Assistant	0	6	10	18	0	34
	Professor	0%	18%	29%	53%	0%	100%
	Guest	0	3	5	20	1	29
	Faculty	0%	10%	17%	69%	3%	100%
	Whole	0	1	3	23	5	32
	Time Faculty	0%	3%	9%	72%	16%	100%
Employability is given	Associate	3	9	9	16	2	39
weightage in curriculum	Professor	8%	23%	23%	41%	5%	100%
design and development	Senior	0	0	2	1	1	4
	Assistant Professor	0%	0%	50%	25%	25%	100%
	Assistant	1	6	9	16	2	34
	Professor	3%	18%	26%	47%	6%	100%
	Guest	0	5	7	14	3	29
	Faculty	0%	17%	24%	48%	10%	100%
	Whole	0	2	5	19	6	32
	Time	0%	6%	16%	59%	19%	100%
	Faculty						



A. CURRICULAR ASPECT

1. Relevance of the syllabus to the real life situations

- Associate Professor:1. 56% agree the condition.
 - 2. 15% mark it as neutral.
 - 3.15% disagree with the condition. Remaining

percentages are not significant.

- Senior Assistant Professor: 1. 50% mark it as neutral.
 - 2. 25% disagree with the condition.
 - 3. 25% agrees with it.
- **Assistant Professor:** 1. 44% agrees the condition
 - 2. 41% regards as neutral.
 - 3.12% disagree with the condition. Remaining

• Guest Faculty: 1. 66% agrees with the condition

2.21% regards as neutral. Remaining percentages are

not significant.

• Whole time faculty: 1. 66% agree with the condition.

2. 22% strongly agree with the condition. Remaining

percentages are insignificant.

2. Depth of the course content

• **Associate Professor**: 1. 31% agree with the condition.

2. 28% mark it as neutral.

3. 15% strongly agree with the condition.

4. 21% disagree with the condition. Remaining

percentages are not significant.

• **Senior Assistant Professor**: 1. 50% mark it as neutral.

2. 25% strongly agree with the condition.

3. 25% agrees with it.

Assistant Professor:
 1. 50% agrees the condition

2. 26% regards as neutral.

3. 18% disagrees with. Remaining percentages are not

significant.

• Guest Faculty: 1. 58.6% agrees with the condition

2. 20.7% mark it as neutral.

3. 17.2% disagrees with. Remaining percentages are

not significant.

■ Whole time faculty: 1. 56.3% agree with the condition.

2. 28.1% strongly agree with the condition. Remaining percentages are not significant.

3. Overall effectiveness of the curriculum in present competitive world

• **Associate Professor**: 1. 46.2% agree with the condition.

2. 35.9% mark it as neutral.

3. 15.4% disagree with the condition. Remaining

percentages are negligible.

- **Senior Assistant Professor**: 1. 50% mark it as neutral.
 - 2. 25% agree with the condition.
 - 3. 25% disagrees with it.
- **Assistant Professor:** 1. 53% agree with the condition.
 - 2. 29% mark it as neutral.
 - 3. 18% disagree with the condition. Remaining

percentages have no significance.

- Guest Faculty: 1. 69% agrees the condition
 - 2. 17% mark it as neutral. Whereas remaining

percentages are insignificant.

- Whole time faculty: 1. 72% agree with the condition.
 - 2. 16% strongly agree with the condition. Remaining

percentages are not significant.

4. Employability is given weightage in curriculum design and development

- Associate Professor:1. 41% agree the condition.
 - 2. 23% mark it as neutral.
 - 3. 23% disagree with the condition. Remaining

percentages are not significant.

- **Senior Assistant Professor**: 1. 50% mark it as neutral.
 - 2. 25% disagree with the condition.
 - 3. 25% strongly agree with the condition.
- Assistant Professor:
 1. 47% agrees with the condition.
 - 2. 26% regards the condition as neutral.
 - 3. 18% disagrees with the condition. Remaining

percentages are not significant.

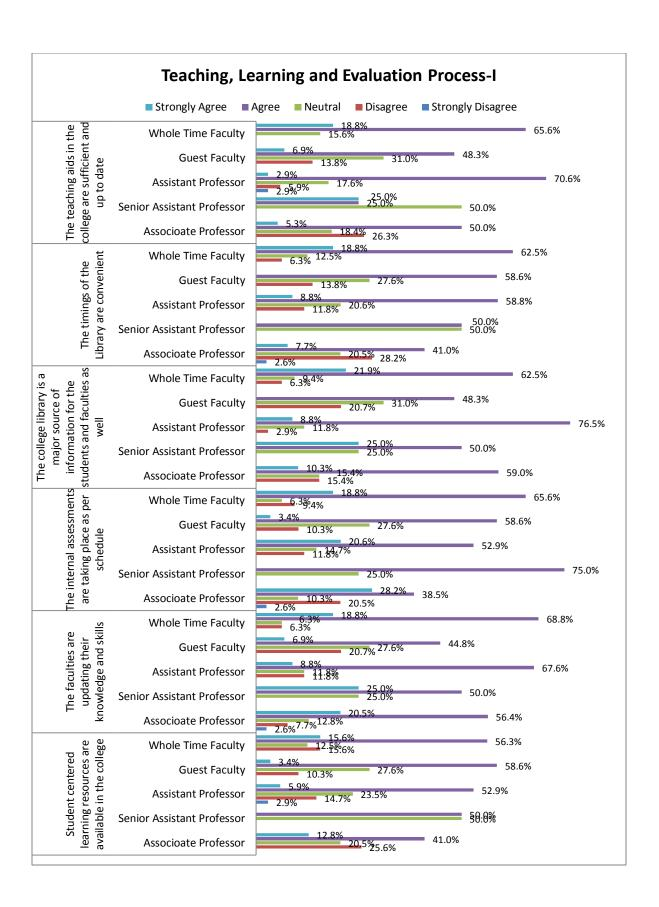
- Guest Faculty: 1. 48% agrees with the condition
 - 2. 24% regards the condition as neutral.
 - 3.17% disagree with the condition. Whereas remaining percentages are not significant.
- Whole time faculty: 1. 59% agrees with the condition.
 - 2. 16% considers it as neutral
 - 3. 19% strongly agree with the condition. Remaining

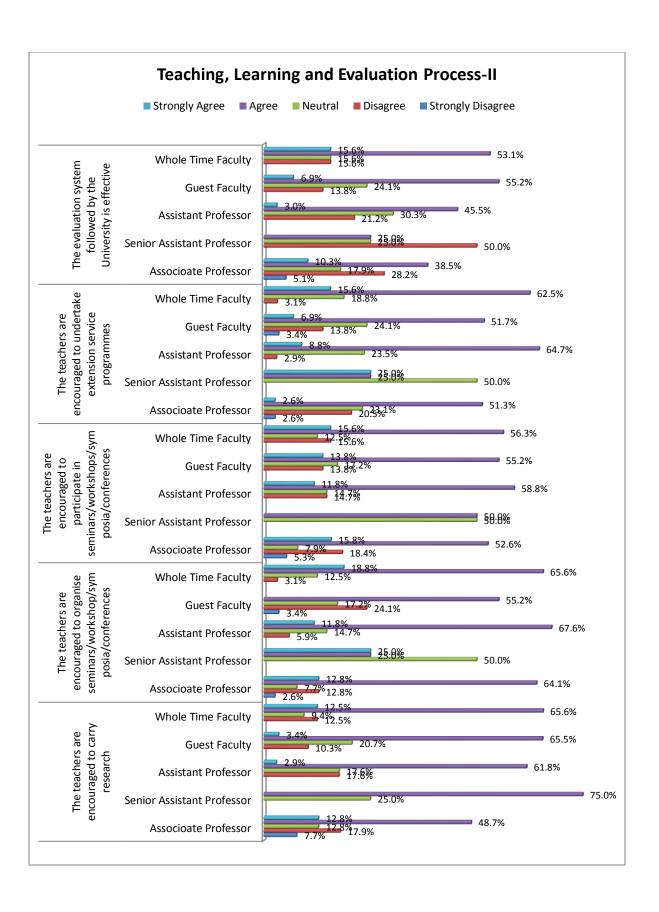
Table 2- Teaching, Learning and Evaluation Process

		Strongly Disagree	Disagree	Neutral	Agree	Strongly Agree	Total
	Associate	0	10	8	16	5	39
	Professor	0%	26%	21%	41%	13%	100%
	Senior	0	0	2	2	0	4
	Assistant	0%	0%	50%	50%	0%	100%
Student centered	Professor						
learning resources are	Assistant	1	5	8	18	2	34
available in the college	Professor	3%	15%	24%	53%	6%	100%
	Guest	0	3	8	17	1	29
	Faculty	0%	10%	28%	59%	3%	100%
	Whole Time	0	5	4	18	5	32
	Faculty	0%	16%	13%	56%	16%	100%
	Associate	1	3	5	22	8	39
	Professor	3%	8%	13%	56%	21%	100%
	Senior	0	0	1	2	1	4
	Assistant	0%	0%	25%	50%	25%	100%
	Professor						
The faculties are	Assistant	0	4	4	23	3	34
updating their	Professor	0%	12%	12%	68%	9%	100%
knowledge and skills	Guest	0	6	8	13	2	29
	Faculty	0%	21%	28%	45%	7%	100%
	Whole Time	0	2	2	22	6	32
	Faculty	0%	6%	6%	69%	19%	100%
	Associate	1	8	4	15	11	39
	Professor	3%	21%	10%	38%	28%	100%
	Senior	0	0	1	3	0	4
	Assistant	0%	0%	25%	75%	0%	100%
	Professor	0,0	070	2370	7370	070	10070
The internal assessments	Assistant	0%	400%	500%	1800%	700%	3400%
are taking place as per	Professor	0%	12%	15%	53%	21%	100%
schedule	Guest	0	3	8	17	1	29
	Faculty	0%	10%	28%	59%	3%	100%
	Whole Time	0	3	2	21	6	32
	Faculty	0%	9%	6%	66%	19%	100%
	Associate	0	6	6	23	4	39
	Professor	0%	15%	15%	59%	10%	100%
	Senior	0	0	1370	2	1070	4
The college library is a	Assistant	0%	0%	25%	50%	25%	100%
major source of	Professor	0 70	0 /0	23/0	3070	25/0	100/0
information for the	Assistant	0	1	4	26	3	34
students and faculties as	Professor	0%	3%	12%	76%	9%	100%
well	Guest	0	6	9	14	0	29
	Faculty	0%	21%	31%	48%	0%	100%
	Whole Time	0	2170	3	20	7	32
	Faculty		-	3	20	+ ′	32
	1 acuity	00/	60/	00/	620/	220/	1000
		0%	6%	9%	63%	22%	100%
	Associate	1	11	8	16	3	39
	Professor	3%	28%	21%	41%	8%	100%
	Senior	0	0	2	2	0	4
The timings of the	Assistant Professor	0%	0%	50%	50%	0%	100%
The timings of the Library are convenient		0	4	7	20	3	34
Library are convenient	Assistant	U	4	1	∠U	3	34

	Professor	0%	12%	21%	59%	9%	100%
	Guest	0	4	8	17	0	29
	Faculty	0%	14%	28%	59%	0%	100%
	Whole Time	0	2	4	20	6	32
	Faculty	0%	6%	13%	63%	19%	100%
	Associate	0	10	7	19	2	38
	Professor	0%	26%	18%	50%	5%	100%
	Senior	0	0	2	1	1	4
	Assistant	0%	0%	50%	25%	25%	100%
	Professor						
The teaching aids in the	Assistant	1	2	6	24	1	34
college are sufficient and	Professor	3%	6%	18%	71%	3%	100%
up to date	Guest	0	4	9	14	2	29
	Faculty	0%	14%	31%	48%	7%	100%
	Whole Time	0	0	5	21	6	32
	Faculty	0%	0%	16%	66%	19%	100%
	Associate	3	7	5	19	5	39
	Professor	8%	18%	13%	49%	13%	100%
	Senior	0	0	1	3	0	4
	Assistant	0%	0%	25%	75%	0%	100%
The teachers are	Professor						
encouraged to carry	Assistant	0	6	6	21	1	34
research	Professor	0%	18%	18%	62%	3%	100%
	Guest	0	3	6	19	1	29
	Faculty	0%	10%	21%	66%	3%	100%
	Whole Time	0	4	3	21	4	32
	Faculty	0%	13%	9%	66%	13%	100%
	Associate	1	5	3	25	5	39
	Professor	3%	13%	8%	64%	13%	100%
	Senior	0	0	2	1	1	4
The teachers are	Assistant	0%	0%	50%	25%	25%	100%
encouraged to organize	Professor					_	
seminars/workshop/sym	Assistant	0	2	5	23	4	34
posia/conferences	Professor	0%	6%	15%	68%	12%	100%
	Guest	1	7	5	16	0	29
	Faculty	3%	24%	17%	55%	0%	100%
	Whole Time	0	1	4	21	6	32
	Faculty	0%	3%	13%	66%	19%	100%
	Associate	2	7	3	20	6	38
	Professor	5%	18%	8%	53%	16%	100%
Tri	Senior	0	0	2	2	0	4
The teachers are	Assistant	0%	0%	50%	50%	0%	100%
encouraged to	Professor	0	-		20	4	24
participate in seminars/workshops/sy	Assistant	0	5	5	20	4	34
mposia/conferences	Professor	0%	15%	15%	59%	12%	100%
inposia/comercites	Guest	0	4	5	16	4	29
	Faculty	0%	14%	17%	55%	14%	100%
	Whole Time	0	5	4	18	5	32
	Faculty	0%	16%	13%	56%	16%	100%
	Associate	1	8	9	20	1	39
	Professor	3%	21%	23%	51%	3%	100%
	Senior	0	0	2	1	1	4
	Assistant	0%	0%	50%	25%	25%	100%
The teachers are	Professor						
encouraged to	Assistant	0	1	8	22	3	34

undertake extension	Professor	0%	3%	24%	65%	9%	100%
service programmes	Guest	1	4	7	15	2	29
	Faculty	3%	14%	24%	52%	7%	100%
	Whole Time	0	1	6	20	5	32
	Faculty	0%	3%	19%	63%	16%	100%
	Associate	2	11	7	15	4	39
	Professor	5%	28%	18%	38%	10%	100%
	Senior	0	2	1	1	0	4
	Assistant	0%	50%	25%	25%	0%	100%
The evaluation system	Professor						
followed by the	Assistant	0	7	10	15	1	33
University is effective	Professor	0%	21%	30%	45%	3%	100%
	Guest	0	4	7	16	2	29
	Faculty	0%	14%	24%	55%	7%	100%
	Whole Time	0	5	5	17	5	32
	Faculty	0%	16%	16%	53%	16%	100%





B. TEACHING LEARNING AND EVALUATION PROCESS

1. Student centered learning resources are available in the college

• **Associate Professor**: 1. 41% agrees with the condition.

2. 21% marks it as neutral.

3. 26% disagree with the condition.

4. 13% strongly agrees with the condition.

• **Senior Assistant Professor**: 1. 50% mark it as neutral.

2. 50% agree with the condition.

Assistant Professor:
 1. 53% agrees with the condition.

2. 24% regards the condition as neutral.

3. 15% disagrees with the condition. Remaining

percentages are not significant.

• **Guest Faculty**: 1. 59% agree with the condition.

2. 28% marks the condition as neutral. Remaining

percentages are not significant.

• Whole time faculty: 1. 56% agree with the condition.

2. 13% marks the condition as neutral.3. 16% disagrees with the condition

4. Other 16% strongly agree with the condition.

2. The faculties are updating their knowledge and skill

• **Associate Professor**: 1. 56% agrees with the condition.

2. 21% strongly agrees with.

3. 13% marks the condition as neutral. Remaining

percentages are not significant.

Senior Assistant Professor:
 1. 50% agrees with the condition.

2. 25% regards the condition as neutral.

3. 25% strongly agree with the condition

Assistant Professor:
 1. 68% agree with the condition.

2. 12% marks the condition as neutral.

3. Other **12% disagrees** with the condition.

Remaining percentages are not significant.

• Guest Faculty: 1. 45% agree with the condition.

2. 21% disagrees with the condition

3. 28% marks the condition as neutral. Remaining

percentages are not significant.

• Whole time faculty: 1. 69% agree with the condition.

2.19% strongly agree with the condition. Remaining

percentages are insignificant.

3. The internal assessments are taking place as per schedule.

• **Associate Professor**: 1. 38% agrees with the condition.

2. 28% strongly agrees with.

3. 21% disagrees with the condition .Remaining

percentages are insignificant.

• **Senior Assistant Professor**: 1. 75% agrees with the condition.

2. 25% regards the condition as neutral.

Assistant Professor:
 1. 53% agree with the condition.

2. 21% strongly agrees with.

3. 15% marks the condition as neutral.

4. 12% disagrees with the condition. Remaining

percentages are not significant.

Guest Faculty: 1. 59% agree with the condition.

2. 28% marks the condition as neutral. . Remaining

percentages are not significant.

• Whole time faculty: 1. 66% agree with the condition.

2.19% strongly agrees with the condition. Remaining

percentages are not significant.

4. The college library is a major source of information for the students and faculties as well.

Associate Professor: 1. 59% agrees with the condition.

2. 15% disagrees with.

3. 15% marks the condition as neutral. Remaining

percentages are insignificant.

• **Senior Assistant Professor**: 1. 50% agrees with the condition.

- 2. 25% regards the condition as neutral.
- 3. 25% strongly agrees with.
- **Assistant Professor:** 1. 76% agree with the condition.
 - 2. 12% marks the condition as neutral. Remaining

- Guest Faculty: 1. 48% agree with the condition.
 - 2. 31% marks the condition as neutral.3. 21% disagrees with the condition.
- Whole time faculty: 1. 63% agree with the condition.

2.22% strongly agrees with the condition. Remaining

percentages are not significant.

5. The timings of the library are convenient.

Associate Professor:
 1. 41% agrees with the condition.

2. 21% marks the condition as neutral3. 28% disagrees with the condition4. 8% strongly agrees with the condition.

- **Senior Assistant Professor**: 1. 50% agrees with the condition.
 - 2. 50% regards the condition as neutral.
- Assistant Professor:
 1. 59% agree with the condition.
 - 2. 12% disagrees with the condition
 - 3. 21% marks the condition as neutral. Remaining

percentages are not significant.

- Guest Faculty: 1. 59% agree with the condition.
 - 2. 28% marks the condition as neutral.
 - 3. 14% disagrees with the condition. Remaining

percentages are not significant.

- Whole time faculty: 1. 63% agree with the condition.
 - 2. 13% marks the condition as neutral.
 - 3. 19% strongly agrees with the condition. Remaining

percentages are negligible.

6. The teaching aids in the college are sufficient and up to date

• **Associate Professor**: 1. 50% agrees with the condition.

2. 18% marks the condition as neutral

3.26% disagrees with the condition. Remaining

percentages are not significant.

• **Senior Assistant Professor**: 1.25% agrees with the condition.

2. 50% regards the condition as neutral.3.25% strongly agree with the condition.

• **Assistant Professor:** 1. 71% agree with the condition.

2. 6% disagrees with.

3. 18% marks the condition as neutral. Remaining

percentages are not significant.

• **Guest Faculty:** 1. 48% agree with the condition.

2. 31% marks the condition as neutral.3. 14% disagree with the condition.

• Whole time faculty: 1. 66% agree with the condition.

2. 16% marks the condition as neutral.

3. 19% strongly agrees with the condition. Remaining

percentages are negligible.

7. The teachers are encouraged to carry research

• **Associate Professor**: 1. 49% agrees with the condition.

2. 13% marks the condition as neutral and strongly

agrees

3. 18% disagrees with the condition.

Senior Assistant Professor:
 1. 75% agrees with the condition.

2. 25% regards the condition as neutral.

Assistant Professor:
 1. 62% agree with the condition.

2. 18% marks the condition as neutral and disagree.

Remaining percentages are not significant.

Guest Faculty: 1. 66% agree with the condition.

2. 21% marks the condition as neutral.

3. 10% disagree with the condition. Remaining

• Whole time faculty: 1. 66% agree with the condition.

2. 9% marks the condition as neutral.

3. 13% disagrees with the condition and strongly agree. Remaining percentages are negligible.

8. The teachers are encouraged to organize seminars/workshop/symposia/conference

Associate Professor:
 1. 64% agrees with the condition.

2. 13% disagrees with the condition and strongly

agree. Remaining percentages are negligible.

• **Senior Assistant Professor**: 1. 25% agrees with the condition and strongly agree.

2. 50% regards the condition as neutral.

• **Assistant Professor**: 1. 68% agree with the condition.

2. 12% strongly agrees with.

3. 15% marks the condition as neutral. Remaining

percentages are not significant.

• **Guest Faculty:** 1. 55% agree with the condition.

2. 17% marks the condition as neutral.

3. 24% disagree with the condition. Remaining

percentages are negligible.

• Whole time faculty: 1. 66% agree with the condition.

2. 13% marks the condition as neutral.

3. 19% strongly agrees with the condition. Remaining

percentages are negligible.

9. The teachers are encouraged to participate in seminars/workshop/symposia/conference.

• **Associate Professor**: 1. 53% agrees with the condition.

2. 18% marks the condition as disagree.

3.16% strongly agrees with the condition. Remaining

percentages are negligible.

Senior Assistant Professor:
 1. 50% agrees with the condition.

- 2. 50% regards the condition as neutral.
- Assistant Professor:
 1. 59% agree with the condition.
 - 2. 15% disagrees with.
 - 3. 15% marks the condition as neutral. Remaining

- **Guest Faculty:** 1. 55% agree with the condition.
 - 2. 17% marks the condition as neutral.3. 14% strongly agree with the condition.
 - 4. 14% disagrees with the condition.
- Whole time faculty: 1. 56% agree with the condition.
 - 2. 13% marks the condition as neutral.
 - 3. 16% disagrees with the condition and strongly

agree.

10. The teachers are encouraged to undertake extension service programs

- Associate Professor:1. 51% agrees with the condition.
 - 2. 21% disagrees with.
 - 3. 23% regards the condition as neutral. Remaining

percentages are not significant.

- **Senior Assistant Professor**: 1. 25% agrees with the condition.
 - 2. 50% and 25% regards the condition as neutral and

strongly agrees.

- Assistant Professor:
 1. 65% agree with the condition.
 - 2. 24% marks the condition as neutral.
 - 3. 9% strongly agree with the condition.
- **Guest Faculty:** 1. 52% agree with the condition.
 - 2. 14% disagrees with the condition.
 - 3. 24% marks the condition as neutral.
- Whole time faculty: 1. 63% agree with the condition.
 - 2. 19% marks the condition as neutral.
 - 3. 16% strongly agree with the condition. Remaining

11. The evaluation system followed by the university is effective

Associate Professor:1. 38% agrees with the condition.

2. 28% disagrees with.

3. 18% marks the condition as neutral. Remaining

percentages are insignificant.

• **Senior Assistant Professor**: 1. 25% agrees with the condition and neutral.

2. 50% regards the condition as disagree.

Assistant Professor:
 1. 45% agrees with the condition.

2. 30% marks the condition as neutral.

3. 21% disagree with. Remaining percentages are not

significant.

• **Guest Faculty**: 1. 55% agree with the condition.

2. 14% disagrees with the condition

3. 24% marks the condition as neutral.

• Whole time faculty: 1. 53% agree with the condition.

2. 16% marks the condition as neutral, disagree and

strongly agree. Remaining percentages are

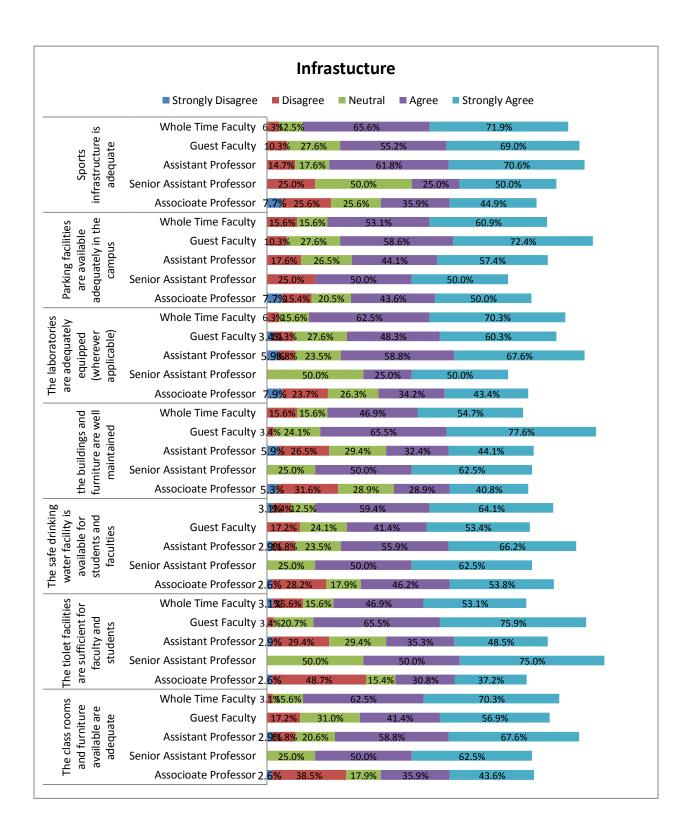
not significant.

Table 3: INFRASTRUCTURE

		Strongly Disagree	Disagree	Neutral	Agree	Strongly Agree	Total
	Associate	1	15	7	14	2	39
	Professor	3%	38%	18%	36%	5%	100%
	Senior	0	0	1	2	1	4
	Assistant Professor	0%	0%	25%	50%	25%	100%
The class rooms and	Assistant	1	4	7	20	2	34
furniture available	Professor	3%	12%	21%	59%	6%	100%
are adequate	Guest	0	5	9	12	3	29
	Faculty	0%	17%	31%	41%	10%	100%
	Whole	0	1	5	20	6	32
	Time Faculty	0%	3%	16%	63%	19%	100%
	Associate	1	19	6	12	1	39
	Professor	3%	49%	15%	31%	3%	100%
	Senior	0	0	2	2	0	4
	Assistant Professor	0%	0%	50%	50%	0%	100%
The toilet facilities	Assistant	1	10	10	12	1	34

are sufficient for	Professor	3%	29%	29%	35%	3%	100%
faculty and students	Guest	0	1	6	19	3	29
incurry unit students	Faculty	0%	3%	21%	66%	10%	100%
	Whole	1	5	5	15	6	32
	Time	3%	16%	16%	47%	19%	100%
	Faculty	270	1070	1070	.,,,	1570	10070
	Associate	1	11	7	18	2	39
	Professor	3%	28%	18%	46%	5%	100%
	Senior	0	0	1	2	1	4
	Assistant	0%	0%	25%	50%	25%	100%
	Professor						
The safe drinking	Assistant	1	4	8	19	2	34
water facility is	Professor	3%	12%	24%	56%	6%	100%
available for students	Guest	0	5	7	12	5	29
and faculties	Faculty	0%	17%	24%	41%	17%	100%
	Whole	1	3	4	19	5	32
	Time						
	Faculty	3%	9%	13%	59%	16%	100%
	Associate	2	12	11	11	2	38
	Professor	5%	32%	29%	29%	5%	100%
	Senior	0	0	1	2	1	4
	Assistant	0%	0%	25%	50%	25%	100%
	Professor		0	10	1.1	12	2.4
The buildings and	Assistant	2	9	10	11	2	34
The buildings and furniture are well	Professor	6%	26%	29% 7	32%	6%	100%
maintained	Guest	0	3%	24%	19	7%	100%
mamama	Faculty Whole	0%	5	5	66%	7%	32
	Time	U	3	3	15	/	32
	Faculty						
	racuity	00/	1.60/	1.60/	470/	220/	1000/
	A	3	16%	16%	47% 13	3	100% 38
	Associate Professor	3 8%	-	10	34%		
	Professor	8%	24%	26%	34%	8%	100%
	Senior	0	0	2	1	1	4
	Assistant	0%	0%	50%	25%	25%	100%
	Professor						
The laboratories are	Assistant	2	3	8	20	1	34
adequately equipped	Professor	6%	9%	24%	59%	3%	100%
(wherever	Guest	1	3	8	14	3	29
applicable)	Faculty	3%	10%	28%	48%	10%	100%
	Whole	0	2	5	20	5	32
	Time	00/	60/	1.60/	620/	1.60/	1000/
	Faculty	0%	6%	16%	63%	16%	100%
	Associate	3	6	8	17	5	39
	Professor	8%	15%	21%	44%	13%	100%
	Senior	0	250/	0	2	25%	100%
	Assistant Professor	0%	25%	0%	50%	25%	100%
	Assistant	0	6	9	15	4	34
Parking facilities are	Professor	0%	18%	26%	44%	12%	100%
available adequately	Guest	0%	3	8	17	12%	29
in the campus	Faculty	0%	10%	28%	59%	3%	100%
· · · · · · · · · · · · · · · · · · ·	Whole	0%	5	5	17	5	32
	Time	U	J	J	1/	J	32
	Faculty	0%	16%	16%	53%	16%	100%
	1 acuity	070	10/0	10/0	22/0	10/0	10070

	Associate	3	10	10	14	2	39
	Professor	8%	26%	26%	36%	5%	100%
	Senior	0	1	2	1	0	4
	Assistant	0%	25%	50%	25%	0%	100%
	Professor						
Sports infrastructure	Assistant	0	5	6	21	2	34
is adequate	Professor	0%	15%	18%	62%	6%	100%
	Guest	0	3	8	16	2	29
	Faculty	0%	10%	28%	55%	7%	100%
	Whole	0	2	4	21	5	32
	Time	0%	6%	13%	66%	16%	100%
	Faculty						



C. INFRASTRUCTURE:

1. The classrooms and furniture available are adequate

• **Associate Professor**: 1. 36% agrees with the condition.

2. 18% marks the condition as neutral3. 38% disagrees with the condition

4. 5% strongly agrees with the condition.

Senior Assistant Professor: 1. 50% agrees with the condition.

2. 25% regards the condition as neutral and strongly

agree.

• **Assistant Professor:** 1. 59% agree with the condition.

2. 21% marks the condition as neutral. Remaining

percentages are not significant.

• **Guest Faculty:** 1. 41% agree with the condition.

2. 31% marks the condition as neutral.3. 10% strongly agree with the condition.

4. 17% disagrees with the condition.

• Whole time faculty: 1. 63% agree with the condition.

2. 16% marks the condition as neutral.

3.19% strongly agree with the above condition. Remaining percentages are not significant.

2. The toilet facilities are sufficient for faculty and students

Associate Professor:1. 31% agrees with the condition.

2. 15% regards the condition as neutral.

3. 49% disagrees with the condition. Remaining

percentages are not significant.

• **Senior Assistant Professor**: 1. 50% agrees with the condition.

2. 50% regards the condition as neutral.

• Assistant Professor: 1. 35% agree with the condition.

2. 29% marks the condition as neutral.

3.29% disagree with the condition. Remaining

- Guest Faculty: 1. 66% agree with the condition.
 - 2. 10% strongly agree with the condition.
 - 3. 3% disagrees with the condition
 - 4. 21% marks the condition as neutral.
- Whole time faculty: 1. 47% agree with the condition.
 - 2. 16% marks the condition as neutral and disagree 3.19% strongly agree with the condition. Remaining
 - percentages are not significant.

3. The safe drinking water facility is available for students and faculties

- Associate Professor:
 1. 46% agrees with the condition.
 - 2. 18% marks the condition as neutral.3. 5% strongly agree with the condition
 - 4. 28% disagrees with the condition. Remaining

percentages are not significant.

- **Senior Assistant Professor**: 1. 50% agrees with the condition.
 - 2. 25% regards the condition as neutral.
 - 3. 25% strongly agrees with the condition.
- **Assistant Professor:** 1. 56% agree with the condition.
 - 2. 24% marks the condition as neutral.
 - 3. 12% disagrees with the condition. Remaining

percentages are not significant.

- Guest Faculty: 1. 41% agree with the condition.
 - 2. 17% strongly agrees with the condition
 - 3. 24% marks the condition as neutral.
 - 4. 17% disagrees with the condition. Remaining

percentages are not significant.

- Whole time faculty: 1. 59% agree with the condition.
 - 2. 13% marks the condition as neutral.
 - 3. 16% strongly agrees with the condition
 - 4. 9% disagrees with the condition. Remaining

4. The buildings and furniture are well maintained

Associate Professor:1. 29% agrees with the condition.

2. 29% marks the condition as neutral.

3. 32% disagrees with the condition.

Senior Assistant Professor:
 1. 50% agrees with the condition.

2. 25% regards the condition as neutral.

3. 25% strongly disagree with the condition.

Assistant Professor:
 1. 32% agree with the condition.

2. 29% marks the condition as neutral.

3. 26% disagrees with the condition. Remaining

percentages are not significant.

• **Guest Faculty:** 1. 66% agree with the condition.

2. 24% marks the condition as neutral.3. 7% strongly agree with the condition.

4. 3% disagrees with the condition.

• Whole time faculty: 1. 47% agree with the condition.

2. 16% marks the condition as neutral.

3. 22% strongly agree with the condition. Remaining

percentages are not significant.

5. The laboratories are adequately equipped (whenever applicable)

• **Associate Professor**: 1. 34% agrees with the condition.

2. 26% marks the condition as neutral

3. 8% strongly agrees with the condition and disagree.

4. 24% disagrees with the condition.

• **Senior Assistant Professor**: 1. 25% agrees with the condition and strongly agree.

2. 50% regards the condition as neutral.

Assistant Professor:
 1. 59% agree with the condition.

2. 14% strongly agrees with.

3. 24% marks the condition as neutral.

4. 9% disagrees with the condition. Remaining

- Guest Faculty: 1. 48% agree with the condition.
 - 2. 28% marks the condition as neutral.
 - 3. 10% strongly agree and disagree with the condition.

Remaining percentages are not significant.

- Whole time faculty: 1. 63% agrees with the condition.
 - 2. 16% marks the condition as neutral
 - 3. 16% strongly agrees with the condition.
 - 4. 6% disagrees with the condition. Remaining

percentages are negligible.

6. Parking facilities are available adequately in the campus

- **Associate Professor**: 1. 44% agrees with the condition.
 - 2. 21% regards the condition as neutral.
 - 3. 15% disagrees with the condition.
 - 4. 13% strongly agrees with the condition. . Remaining

percentages are negligible.

- Senior Assistant Professor: 1. 50% agrees with the condition.
 - 2. 25% regards the condition as disagree and strongly

agree.

- Assistant Professor:
 1. 44% agree with the condition.
 - 2. 26% marks the condition as neutral.
 - 3. 18% disagrees with the condition. Remaining

percentages are not significant.

- Guest Faculty: 1. 59% agree with the condition.
 - 2. 10% disagree with the condition.
 - 3. 28% marks the condition as neutral. Remaining

percentages are not significant.

- Whole time faculty: 1. 53% agree with the condition.
 - 2. 16% marks the condition as neutral and strongly

agree.

3.19% disagree with the condition. Remaining

7. Sports infrastructure is adequate

• **Associate Professor**: 1.36% agrees with the condition.

2. 26% marks the condition as neutral3. 26% disagrees with the condition.

4. 5% strongly agrees with the condition.5. 8% strongly disagree with the condition.

Senior Assistant Professor:

1. 25% agrees with the condition and disagree.

2. 50% regards the condition as neutral.

Assistant Professor:

1. 62% agree with the condition.

2. 6% strongly agrees with.

3. 18% marks the condition as neutral.4.15% disagrees with the condition.

Guest Faculty:

1. 55% agree with the condition.

2. 28% marks the condition as neutral.

3. 10% disagree with the condition. Remaining

percentages are negligible.

• Whole time faculty:

1. 66% agree with the condition.

2. 13% marks the condition as neutral.

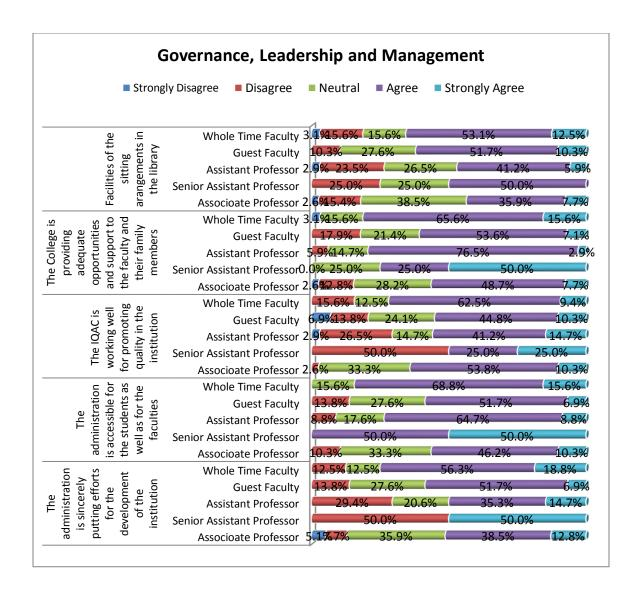
3.16% with strongly agree. Remaining

percentages are negligible.

Table 4: GOVERNANCE, LEADERSHIP AND MANAGEMENT

		Strongly Disagree	Disagree	Neutral	Agree	Strongly Agree	Total
	Associate	2	3	14	15	5	39
	Professor	5%	8%	36%	38%	13%	100%
	Senior	0	2	0	0	2	4
	Assistant Professor	0%	50%	0%	0%	50%	100%
The administration is	Assistant	0	10	7	12	5	34
sincerely putting	Professor	0%	29%	21%	35%	15%	100%
efforts for the	Guest	0	4	8	15	2	29
development of the	Faculty	0%	14%	28%	52%	7%	100%
institution	Whole	0	4	4	18	6	32
	Time Faculty	0%	13%	13%	56%	19%	100%
	Associate	0	4	13	18	4	39
	Professor	0%	10%	33%	46%	10%	100%
	Senior	0	0	0	2	2	4

	Assistant	0%	0%	0%	50%	50%	100%
	Professor	070	0 70	070	3070	3070	10070
The administration is	Assistant	0	3	6	22	3	34
accessible for the	Professor	0%	9%	18%	65%	9%	100%
students as well as for	Guest	0%	4	8	15	2	29
the faculties		0%					
the faculties	Faculty		14%	28%	52%	7% 5	100%
	Whole	0	0	5	22	5	32
	Time	00/	00/	1.60/	600/	1.60/	1000/
	Faculty	0%	0%	16%	69%	16%	100%
	Associate	0	1	13	21	4	39
	Professor	0%	3%	33%	54%	10%	100%
	Senior	0	2	0	1	1	4
	Assistant	0%	50%	0%	25%	25%	100%
TI TO LOT	Professor						
The IQAC is working	Assistant	1	9	5	14	5	34
well for promoting quality in the	Professor	3%	26%	15%	41%	15%	100%
quanty in the institution	Guest	2	4	7	13	3	29
institution	Faculty	7%	14%	24%	45%	10%	100%
	Whole	0	5	4	20	3	32
	Time	0%	16%	13%	63%	9%	100%
	Faculty						
	Associate	1	5	11	19	3	39
	Professor	3%	13%	28%	49%	8%	100%
	Senior	0	0	1	1	2	4
The College is	Assistant	0%	0%	25%	25%	50%	100%
providing adequate	Professor						
opportunities and	Assistant	0	2	5	26	1	34
support to the faculty	Professor	0%	6%	15%	76%	3%	100%
and their family	Guest	0	5	6	15	2	28
members	Faculty	0%	18%	21%	54%	7%	100%
	Whole	100%	0%	500%	2100%	500%	3200%
	Time	3%	0%	16%	66%	16%	100%
	Faculty						
	 		1	1	1		
	Associate	1	6	15	14	3	39
	Professor	3%	15%	38%	36%	8%	100%
	Senior	0	1	1	2	0	4
	Assistant	0%	25%	25%	50%	0%	100%
E 1141 641 444	Professor						
Facilities of the sitting	Assistant	1	8	9	14	2	34
arrangements in the	Professor	3%	24%	26%	41%	6%	100%
library	Guest	0	3	8	15	3	29
	Faculty	0%	10%	28%	52%	10%	100%
	Whole	1	5	5	17	4	32
	Time	3%	16%	16%	53%	13%	100%
	Faculty				1		



D. GOVERNANCE, LEADERSHIP AND MANAGEMENT

1. The administration is sincerely putting efforts for the development of the institution

- Associate Professor:
 1. 38% agrees with the condition.
 - 2. 36% regards the condition as neutral.
 - 3.13% strongly agrees with the condition. Remaining

- **Senior Assistant Professor**: 1. 50% disagrees with the condition.
 - 2. 50% strongly agrees with the condition.
- **Assistant Professor:** 1. 35% agree with the condition.
 - 2. 21% marks the condition as neutral.
 - 3. 29% disagree with the condition. Remaining

• **Guest Faculty:** 1. 52% agree with the condition.

2. 7% disagree with the condition.

3. 28% marks the condition as neutral. Remaining

percentages are not significant.

• Whole time faculty: 1. 56% agree with the condition.

2. 13% marks the condition as neutral and disagree.

3. 19% strongly agree with the condition. Remaining

percentages are not significant.

2. The administration is accessible for the students as well as for the faculties

• **Associate Professor**: 1. 46% agrees with the condition.

2. 33% regards the condition as neutral.

3. 10% strongly agrees with the condition and

disagree. Remaining percentages are not significant.

• **Senior Assistant Professor**: 1. 50% strongly agrees with the condition.

2. 50% regards the conditions as strongly agree.

• **Assistant Professor:** 1. 65% agree with the condition.

2. 18% marks the condition as neutral.

3. 9% strongly agree with the condition and disagree.

Remaining percentages are not significant.

• **Guest Faculty**: 1. 52% agree with the condition.

2. 14% disagree with the condition.

3. 28% marks the condition as neutral. Remaining

percentages are not significant.

• Whole time faculty: 1. 69% agree with the condition.

2. 16% marks the condition as neutral.

3. 16% strongly agree with the condition. Remaining

percentages are not significant.

3. The IQAC is working well fo4 promoting quality in the institution

• **Associate Professor**: 1. 54% agrees with the condition.

2. 33% marks the condition as neutral.

3.10% strongly agree with the condition. Remaining

percentages are not significant.

Senior Assistant Professor: 1. 25% agrees with the condition.

2. 25% regards the condition as neutral and strongly

agree.

3. 50% disagree with the condition.

Assistant Professor: 1. 41% agree with the condition.

2. 15% marks the condition as neutral and strongly

agree.

3. 26% dis agrees with the condition. Remaining

percentages are not significant.

Guest Faculty: 1. 45% agree with the condition.

2. 24% marks the condition as neutral.

3. 14% disagree with the condition. Remaining

percentages are not significant.

• Whole time faculty: 1. 63% agree with the condition.

2. 16% marks the condition as disagree. Remaining

percentages are not significant.

4. The College is providing adequate opportunities and support to the faculty and their family members

Associate Professor: 1. 49% agrees with the condition.

2. 28% regards the condition as neutral.

3. 13% disagrees with the condition. Remaining

percentages are not significant.

• **Senior Assistant Professor**: 1. 25% regards the condition as neutral and agree.

2. 50% strongly agrees with the condition.

• **Assistant Professor:** 1. 76% agree with the condition.

Guest Faculty:

2. 15% marks the condition as neutral.Remaining percentages are not significant.

54% agree with the condition.
 18% disagree with the condition.

3. 21% marks the condition as neutral. Remaining

• Whole time faculty: 1. 66% agree with the condition.

2. 16% marks the condition as neutral and strongly agree. Remaining percentages are not significant.

5. Faculties are given freedom to express their opinions

Associate Professor: 1. 36% agrees with the condition.

2. 38% regards the condition as neutral.

3. 15% disagrees with the condition. Remaining

percentages are not significant.

• **Senior Assistant Professor**: 1. 25% regards the condition as neutral and disagree.

2. 50% agrees with the condition.

• **Assistant Professor:** 1. 41% agree with the condition.

2. 26% marks the condition as neutral. Remaining

percentages are not significant.

• Guest Faculty: 1. 52% agree with the condition.

2. 10% strongly agree with the condition.

3. 28% marks the condition as neutral. Remaining

percentages are not significant.

• Whole time faculty: 1. 53% agree with the condition.

2. 16% marks the condition as neutral and disagree.

Remaining percentages are not significant