

DVV Clarification

CRITERIA VII

METRIC 7.1.3

GREEN AUDIT REPORTS

Submitted to



THE NATIONAL ASSESSMENT AND ACCREDITATION COUNCIL



PRAGJYOTISH COLLEGE

[ESTD: 1954; NAAC ACCREDITED (2004-09, 2011-16, 2021-26); RECOGNISED UNDER SECTIONS 2(f) AND 12(B) OF UGC]
GUWAHATI – 781009, ASSAM, INDIA
https://pragjyotishcollege.ac.in/

DECLARATION

I hereby declare that the data furnished and the documents submitted with regard to Green and Environment Audit Report are true and authentic to the best of my knowledge and belief.

Dr. Manoj Kumar Mahanta

(Principal)

Pragjyotish College

Guwahati-09

PRINCIPAL
PRAGJYOTISH COLLEGE
BHARALUMUKH
GUWAHATI-9

GREEN AUDIT REPORT

2018-19

PRAGJYOTISH COLLEGE, GUWAHATI, ASSAM





Prepared By
Department of Environmental Science
Gauhati University
Guwahati-781014

PRINCIPAL DULEGE
PRINCIPAL OULEGE
PRAGNOTISH COLLEGE
PRAGNOTISH COLLEGE
PRAGNATISH COLLEGE
PRAGNATISH COLLEGE
PRINCIPAL
PRINCI

Coordinator
Coordinator
Coordinator
Coordinator



গুৱাহাটী বিশ্ববিদ্যালয় GAUHATI UNIVERSITY

Department of Environmental Science পৰিৱেশ বিজ্ঞান বিভাগ Gopinath Bardoloi Nagar,

Guwahati : Assam : India, PIN- 781014

অধ্যাপক হবি প্ৰসাদ শৰ্মা মৰকী

Prof. Hari Prasad Sarma Head (1/4)

Ref.....

Date. 14.09.2019

CERTIFICATE

This is to certify that the Green Audit of Pragjyotish College, Guwahati has been carried out by the Department of Environmental Science, Gauhati University, Guwahati-14 under my supervision and guidance. This work was carried out within a very short period of time and with limited resources and therefore there remains more to be investigated for a comprehensive Green Audit of the College.

I offer my best wishes to the college in its pursuit for excellence in higher education and all its future endeavours.

(Prof. Hari Prasad Sarma)

Xl6an-

PREFACE

Green Audit in the Institutions of Higher Educations (IHEs) is nowadays considered to be a very important aspect of self-assessment within the framework of National Assessment Accreditation (NAAC) process. In fact, NAAC has made it mandatory for colleges and universities to submit the Green Audit report (Criteria 7). Further, raising concerns about the degrading quality of natural environment and imbibling the values of environment is a natural outcome of the teaching-learning process in IHEs. Therefore, it becomes imperative that all such institutes should carry out a self-inquiry/assessment with regards to its contribution towards environmental sustainability. Green Audit is a method of such self-inquiry which has been adopted by various colleges and Universities throughout India.

Pragjyotish College, in its pursuit for maintaining and improving the wholesome environmental quality of its campus, has taken up an initiative of carrying out a self-assessment through Green Audit with the following objectives: (1) To establish a baseline of existing environmental conditions (2) To document the best practices already adopted by the college to achieve environmental sustainability (3) To promote environmental awareness through the participatory auditing process and (4) To generate a report based on the auditing process that would contain the baseline environmental data, best practices with regards to pollution control, waste management, energy conservation, biodiversity conservation and also the future strategies for achieving environmental sustainability.

The college authority in order to maintain transparency and avoid self-biasness had decided to entrust the Department of Environmental Science, Gauhati University as an external expert agency to carry out the green audit of the college.

In absence of a standardized model of Green Audit of Institute of Higher Education (IHEs) in the State of Assam, the Department of Environmental Science, Gauhati University decided to carry out a rapid assessment through questionnaire method and standard field cum laboratory based environmental analytical methods.

The Green Audit assessment team collected most of the data with the help of students, teachers and officials of the college. The field based environmental analyses were carried out with standardized portable monitoring kits available with the Department of Environmental Science, Gauhati University. Laboratory investigations were also carried out in the same department following standard methods. Based on the database generated, the audit team has recommended some short term and long term suggestive measures which would be instrumental in improving the overall environmental quality of the Pragjyotish College campus.

It is hoped that this report will receive due attention of all the stakeholders of the college and shall help in bringing about a paradigm shift in the administrative policy of the college which will ultimately lead to environmental sustainability.

Prof. Hari Prasad Sarma

GREEN AUDIT PRAGJYOTISH COLLEGE, GUWAHATI, ASSAM

Team Members:

1. Professor Hari Prasad Sarma

Rector, Gauhati University & Head(i/c), Department of Environmental Science, Gauhati University

2. Dr. Bidyut Bikash Sharma

Lab Assistant Department of Environmental Science, Gauhati University

3. Mr. Tikendrajit Gogoi

Research Scholar Department of Environmental Science, Gauhati University

4. Mr. Rakesh Choudhury

M.Sc. 4th Semester Student, Department of Environmental Science, Gauhati University

5. Mr. Nayan Jagdola

M.Sc. 4th Semester Student, Department of Environmental Science, Gauhati University

CONTENTS

SI. I	No.	TITLE	Page No.
1	1.	INTRODUCTION	, 1
2	2.	LAND USE	2
3	3.	CAMPUS BIODIVERSITY	4
4	4.	DRINKING WATER QUALITY	7
5	5.	WATER USE AND CONSERVATION	8
6	3.	AIR QUALITY	8
7	7.	AMBIENT NOISE LEVEL	9
8	3.	WASTE MANAGEMENT	10
ç	9.	CAMPUS CLEANLINESS	11
1	10.	ENERGY REQUIREMENT AND MANAGEMENT	11
•	11.	BEST PRACTICES	12
	12	SUGGESTIVE MEASURES	13

1. INTRODUCTION

Pragjyotish College is located at the southern bank of the mighty river Brahmaputra within the Guwahati metropolitan area and towards the northern edge of the Shillong plateau. It is one of the oldest undergraduate, co-educational colleges in Assam, established in 1954 and affiliated to Gauhati University. The main campus of the college spreads over an area of 7.35 acres as per land record.

The college campus has a good percentage of green cover and harbours several medicinal trees and edible fruit plants. Apart from that there are also two water bodies that provide a good environmental landscape to the institution. Presently, the college boasts of 31 Departments imparting 28 Programmes at Undergraduate level and 3 Masters level programmes. The college has 110 numbers of teaching faculty and 58 numbers of non-teaching staff with a strength of approximately 2,935 (PG:190; UG:2745) students. The college also has a hostel for the female students.

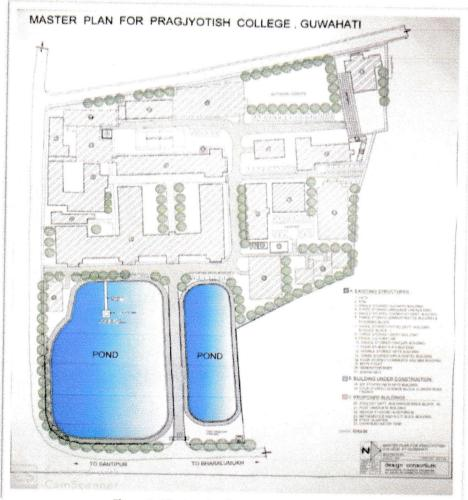


Figure 1: Master plan for Pragjyotish College

2. LANDUSE

Pragjyotish College has a total land holding of 7.35 acre of which approximately 2.09 acre is classified as water bodies and approximately 1.46 acre of the total area is under green cover. The presence of flower garden and the Orchid house covering an area of 0.15 acre inside the campus augments the aesthetic value of the college. A brief note on the built-up environment (Table1) of the college is provided below:

a. Built-up environment:

The total built-up area is approximately 1.96 acre out of the total 7.35 acre of the campus. Both Assam type and multi-storied RCC constructions are found within the campus. Another important feature of the college campus is the aquaculture and orchid house. The waterbodies inside the college campus covering an area of about 2.09 acre provide support in maintaining a good ecological habitat for a wide variety of flora & fauna which are listed in the Table 2 & 3.



Figure 2: Panoramic pictures of Pragjyotish College campus

Also one orchid house, maintained by Department of Botany of the college, harbours more than 20 species of orchids.

Table 1: Summary of land use/land cover of college campus

Land use	Type	Number	Area	% of Total land		
category			(acre)	area (acre)		
	Single storied academic building	2				
	Single storied canteen building	1				
	Two storied academic building	1				
Built-up	Three storied academic building	4				
land	Three storied girls hostel building	1	1.96	27		
	Four storied academic building	2	1.90	21		
	Four storied academic building	4		9		
	Under construction	1				
	Six storied academic building					
	Under construction	1				
Green	Flower garden		1.46	20		
cover	Plantation areas		1.40	20		
Water	Ponds and wetland	3	2.09	28		
bodies						
Roads	Gravel roads	The state of the s	0.46	6		
	Katcha Roads	V25-5-11-0-20-20-20-20-20-20-20-20-20-20-20-20-2	0.38	5		
Unutilized			0.94	13		
lands				I Q		
Drains			0.06	1		
	Т	otal Area	7.35	100		

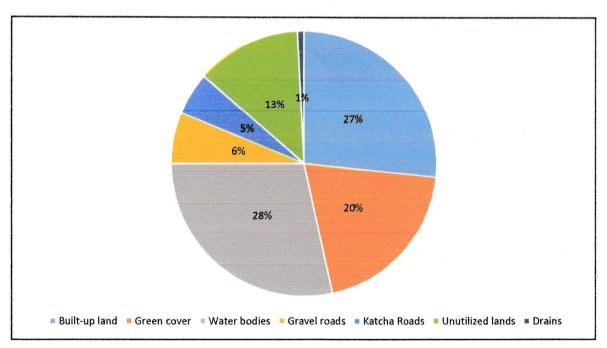


Figure 3: Percentage distribution of different categories of Landuse

3. CAMPUS BIODIVERSITY

The natural landscape of Pragjyotish college campus includes green vegetation covers, botanical Garden, open water bodies and marshy land which provides a unique environmental setting conducive for a wide range of floral and faunal diversity. This includes species belonging to mammalian, avian, herpeto-faunal and invertebrate groups. From the data collected from the college authority and team observations, it has been found that atleast 6 species of mammals & 11 species of birds are found within the campus. Apart from these, 11 species belonging to herpeto-fauna, 10 species of butterfly have been reported earlier. There are 15 species of fishes distributed in the two ponds of the college.

Also, there are many invertebrate species belonging to various orders which needs detailed survey. A summary of faunal diversity is listed below in Table 2:

Table 2: Summary of faunal diversity in Pragjyotish college campus

SI. No.	Type of fauna	Number of species	Name of Species
1	Mammal	06	Macaca mulatta
			Herpestes javanicus
			Rattus sp.
			Pteropus giganteus
			Funambulus palmarum
			Pipistrellus coromandra
2	Bird	11	Bubulcus ibis
			Ardeola grayii
			L. javanicus
			Eudynamys scolopacea
			Cuculus micropterus
			Upupa epops
			O. oriolus
			Dicrurus macrocercus
			Acridotheres tristis
			Corvus splendens
DATE OF THE PROPERTY OF THE PARTY OF THE PAR		The state of the s	Passer domesticus
3	Amphibian	03	Bufo melanostictus
	The second secon		Rana tytleri
			Euphlyctis cyanophlyctis
4	Snake	06	Naja Kaouthia
	The second secon		Bungarus fasciatus
			Enhydris enhydris
		unpresentation .	Ptyas mucosa
		- Angeles and -	Lycodon aulicus
	again the same of	recommender from	Ahaetula nasutus

5	Lizard	T02	Sphenomorphus macculatus
	Lieuro	02	Eutropis carinata
6	Butterfly	10	
O	butterny	10	Hasora badra
		at the same of the	Badamia exclamationis
			Matapa aria
			G. doson
			D. eucharis
			Catopsila Pomona
			Eurema hecabe
-			Ypthima baldus
			Y. hubenri
			A. merione
7	Spider	03	Argiope pulchella
			Phintella vittata
			Nephilia pilipes
8	Fish	15	Catla catla
			Amphipnous cuchia
9			Anabus testudineus
December			Channa punctata
a-political entered			Cirrhina mrigala
			Glossogobius giuris
			Heteropneustes fossilis
			Mystus vittatus
***************************************	-		Mystus cavasius
and the same of th	4	Report Control of Cont	Labeo gonius
- Anna Carlo		-	Colisa lalius
1	***************************************		Channa striatus
		-	Danio rerio
			Rasbora bonensis

The college campus though has a small area, yet it boasts of 54 numbers of species of plants. Among these, there are several medicinal and edible fruit plants. A list of plant species is given below in table:

Table 3: Summary of floral diversity in Pragjyotish college campus

SI No.	Common names	Botanical names				
1.	Guava	Psidium guajava L.				
2.	Papaya	Caricapaya I.				
3.	Weeping bottle brush	Callistemon citrinus(Curtis)Stapff				
4,	Eucalyptus	Eucalyptus maculate Hook				
5.	Mango	Mangifera indicaL.				
6.	Sisso	Dalbergia sisoo Roxb.				
7.	Champa	Michelia champaka				
8.	Arjuna	Terminalia arjuna (DC) W.& a.				

9.	Kadam	Anthocephalus cadamba Miq.
10.	Neem	Azadirecta indica A.Juss
11.	Krishnachura	Delonix regia(Borjr.) Rof.
12.	Peepal	Ficus religiosa L.
13.	Gamari	Gmmelina arborea Roxb.
14.	Moj	Pithecellobium monadelphum kosterm
15.	Bhomra	Terminalia bellirica Roxb.
16.	Thuja	Thuja occidentalis
17.	Rangal	Ixora
18.	Acacia	Acacia auriculformis A.Cunn.ex.Benth
19.	Copper pod	Peltophorum pterocarpum
20.	Khajur	Phoenix silvetris
21.	Musanda	Canis lupus
22.	Kathal	Artocarpus heterophyllus Lamk.
23.	Sewali	Nyctanthus arbour-tristis L.
24.	Bokul	Minusops elengi Roxb.
25.	Chatiana	Alstoni scholaris L.
26.	Silikha	Terminalia chebula Terz.
27.	Boga jam	Syzygium kurzi (Duthie)Black
28.	Jam	Syzygium cumin(L.) Skeels
29.	Dung	Dillenia indica
30.	Cyas	Cycas pectinate Griff.
31.	Ratka Joba	Hibiscus-rosa sinensis L.
32.	Sthallapadma	Hibiscus mutabilis L.
33.	Bael	Angel marmelos L.
34.	Narasingha	Murrya koengii Spreng
35.	Kamini Kanchan	Murrya paniculata(L.) Jack
36.	Poma	Toon ciliate M.Roem
37.	Bogori	Zizipus jujube Lamk.
38.	Siris	Samane saman(Jacq)Merr.
39.	Kanchan	Bauhinia purpurea L.
40.	Radhachura	Caesalpinia pulcherima(L.)
41.	Xonaru	Cassia fistula L.
42.	Boga Gulap	Rosa alba L.
43.	Tagor	Gardenia florida L.
44.	Chegun	Tectona grandis L.f
45.	Silveroak	Grevillea robusta R, Br.
46.	Narikal	Cocos nucifera L.
47.	Momai Tamul	Chrysalidocarpus lutescens
48.	Xendur goch	Bixa Orellana L.
49.	Tamul	Areca catechu L.

50.	Odal	Sterculia villosa Roxb.
51.	Kathanda	Coffea benghalensis Wall et.Roxb.
52.	Koros	Derris indica (Lamk) Bennet.
53.	Kanchan	Bauhinia accuminata L.
54.	Marigold plant	Calendula officilanis

Apart from the above, the college fraternity actively taken up plantation drives in the last five years in and outside of the campus. However, such plantation programmes are confined to celebration of World Environment Day and other such special occasions. As such, the college can take up initiative of maintenance of planted tree saplings and conservation of other floral and faunal resources on a regular basis through the involvement of teachers, students and non-teaching staff of the college.

4. DRINKING WATER QUALITY

Table 4: Water quality data

Sample Sites	Sample ID	рН	TDS (ppm)	Temp (°C)	ORP (mV)	Conductivity (µs)	Salinity (ppm)	Total Hardness (mg/L)
Aquaguard Near Library	S-1	6.29	398.5	25.2	~	397.6	392.5	194
Boring (Zeolite Exchanger)	S-2	6.17	464.0	25.6	160.8	463.3	460.1	243
Tapwater (Boring)	S-3	6.08	264.4	26.6	466	264.1	259.5	126
Tapwater (Boring)	S-4	6.65	304.6	24.8	190	304.1	300.2	144

Sample Source	Sample ID	Fe (ppm)	PO ₄ 3- (ppm)	NO ₃ ·	SO ₄ ² - (ppm)	F- (ppm)
Aquaguard	S-1	1.44	BDL	1.20	16.68	BDL
Boring (Zeolite Exchanger)	S-2	0.39	BDL	0.85	14.28	BDL
Tapwater (Boring)	S-3	1.93	BDL	BDL	21.99	BDL
Tapwater (Boring)	S-4	0.91	BDL	0.69	23.82	BDL

Drinking water within the college campus including Girls' hostel is supplied from 11 numbers of water reservoirs of having total capacity of 11,000 Litres. The source of water in the reservoirs is mainly groundwater extracted from deep bore wells using external and submersible water pumps. Water quality analyses were carried out on

sample collected from 4 numbers of sites (Table 4). The water quality analyses were carried out using 12 parameters (pH, TDS, Temperature, ORP, Conductivity, Salinity, Total Hardness, Fe, PO₄³⁻, NO₃⁻, SO₄²⁻ and F⁻) and as per standard procedures prescribed by APHA (1984). Onsite measurements of some of the parameters were carried out using portable water analysis kit- EUTECH Cyber scan PCD650 model. Analysis of other parameters were carried out in the laboratory of the Department of Environmental Science, Gauhati University. All the parameters that were analyzed were found to be within the permissible limits as recommended by World Health Organization(WHO).

5. WATER USE AND CONSERVATION

The college campus has a total of 11 numbers of water reservoirs which can store a total amount of 11,000 litres of water as depicted below:

Location	No. of storage tanks	Capacity (Litres)
Girls' hostel	3	3,000
Commerce building	2	2,000
RUSA building	1	1,000
Girls' common room	1	1,000
Heritage building	1	1,000
Administrative building	1	2,000
	Tota	11,000

Table 5: Location and Size of Water reservoirs

It has been observed that the college does not have rain water harvesting system. In absence of any rain water harvesting system, the entire quality of said volume of water is extracted from ground water aquifers. The conserve ground water it is important that the college authority should implement rainwater harvesting scheme in the campus. Further, this will also contribute towards reduction in electricity bill amount which is significantly contributed by daily the operation of water pumps.

6. AIR QUALITY

Table 6: Average monthly air quality data for the year May, 2018-April,2019

Para- meters (Units)	Monthly Average Data for 2018-19								Annual Average (µg/m³)	CPCB Permissible Limits (Annual Average)				
	May	Jun	Jul	Aug	Sep	Oct	Nov	Dec	Jan	Feb	March	April		
PM ₁₀ (μg/m³)	67.96	75.33	60.45	64.58	59.91	109.41	102.14	133.45	172.58	207.49	127.21	100.59	106.76	60
SO ₂ (μg/m³)	12.33	8.9	5.79	6.84	6.4	5.54	6.95	8.04	8.04	8.49	5.83	7.705	7.51	50
NO _x (μg/m³)	20.76	20.67	14.94	19.04	15.46	18.83	18.15	16.67	19.38	17.67	17.5	17.25	18.03	-

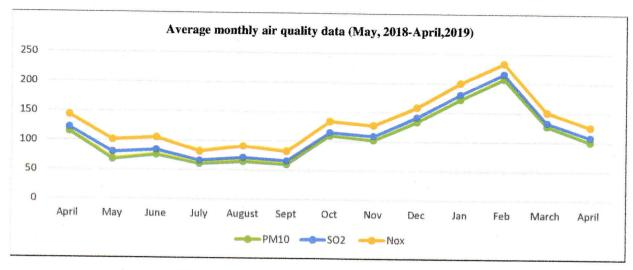


Figure 4 Monthly variation of air quality parameters

The continuous monthly air quality data were taken from NAMP station, Pragjyotish College under Central Pollution Control Board, Assam from 1 April,2018 to 30 April,2019. An average monthly data and graphical representation are given in Table 6 and Fig.3 respectively. The data collected from NAMP station, Pragjyotish college, PM₁₀ shows higher level of annual average exposure level than the permissible limit according to the guidelines of CPCB. Both SO₂ and NO_x levels were found below the permissible limit. Highest concentration of PM₁₀ has been found in the month of February. It is possibly due to temperature inversion that occurs during this month.

High density of vehicles and Indian railway trains tracks, dust from construction activities outside the college campus, and private vehicles of staff members inside the college campus during the peak college hours are the main source of air pollution within the campus. A holistic approach is required to improve the air quality on a priority basis.

7. AMBIENT NOISE LEVEL

The noise level measurements were carried out within the college at nine different sites. The entire campus can be classified as per CPCB norms and hence the daytime limit of Leq is taken as 50db. Considering this and on carrying out the measurements, it has been found that except for Girls' hostel, all other sampling sites exceeded the limit. The measurements were carried out within 12 noon-4 pm and during the sampling period, student activities within the campus was not observed. Therefore, considering this fact, it can be safely assumed that the Leq would be much higher than the recorded values if sampling is carried out during the peak hours of the day. The results also show that there is significant contribution from vehicles plying across the road adjacent to the campus. Therefore, adequate mitigations measures should be taken up to reduce the noise level owing to vehicles plying in the road. Also, steps should be taken up to reduce noise levels within the campus through implementation of prohibitory rules and application of noise damping structures

Table 7: Noise Levels in different categories of area in Pragjyotish College Campus

SI. No.	Site Name	L _{eq}	Day Time Limit of Leq		
1	Main gate entrance		59.1	66.2	*
2	Administrative and academic block		56.7	59.4	
3	Physics department and science block		54.2	58.5	
4	Girls' hostel building	Silence	35.6	48.6	
5	Boys' toilet	zone as per CPCB rules	51.8	56.0	50
6	New Arts building	0. 00 (0.00	47.6	51.1	
7	Zoology department		39.1	52.5	
8	Indoor stadium		46.5	54.7	
9	Mathematics department /NCC/NSS		50.1	56.0	

The College authority can implement strategies like "No Horn Day/ No Vehicle Day" in every month to promote the culture of use of public vehicle along with the reduction of both air and noise pollution.

8. WASTE MANAGEMENT

Through the audit it was found that the 26 academic departments together generated about 8.5 kg of solid waste per day which would amount to 221kgs/month (considering 26 working days/month). It was also reported that only two departments (Chemistry and Botany) had some sort of arrangements for segregation of biodegradable and non-biodegradable wastes. However, in the absence of such facility for the whole college, the department's initiative shall not be fruitful. The absence of dustbins in 5 departments were reported during questionnaire survey. Absence of the basic need of having dustbins in the immediate vicinity of workplace would lead to dirty and unhygienic conditions. The no. of dustbins to be provided to each department should be based on the number of people in the department and the kind of regular activities carried out in classes and laboratories. Chemistry and Physics department has reported generation of hazardous wastes and so such wastes must be disposed only as per the Govt. of India/MoEF rules. The college authority should take note of this and implement effective measures in this regard.

As informed the college has a tie up with the Guwahati Municipal Corporation (GMC) for disposal of waste generated in the college on daily basis. But as said earlier,

segregation of waste at source and thereafter its disposal should be given utmost priority. A very good initiative of the college authority is the installation of sanitary napkin vending and disposal machines within the campus. The college authority should have established a committee/ cell for monitoring the waste management and also should start the vermicomposting unit at the earliest.

9. CAMPUS CLEANLINESS

The College authority has maintained cleanliness throughout the college campus which has been observed by the audit team during its visit. During interaction with students and teachers and from the data provided it is learnt that the students and the other members of the fraternity has been actively taking part in cleanliness drives organized every year. Some of the major cleanliness drives were organized during the Swachhta Samaroh/Swachhta Pakhawada, Swach Bharat Abhiyan during the last two years which were primarily part of government initiatives. However, all these cleanliness drives were mobilized through NSS and NCC units of the college. Therefore, the audit team is of the view that the students, teachers and non-teaching staff members from different departments should be made part of such initiatives.

10. ENERGY REQUIREMENT AND MANAGEMENT

Pragjyotish College receives its power supply through the dedicated lines of Assam Power Distribution Company Ltd., Govt. of Assam apart from its own generation from solar installations. Presently the connected load for the college campus is about 80 KW. Considering the growth prospects of the college, there will be a significant increase in power bill over the present expenditure of approximately 9-10 Lakhs annually.

Through the energy audit, it has been observed that the college now relies mostly on incandescent lights for lighting of the various departments and establishments of the college. From the assessment it has been found that 78% of the lighting is carried out using incandescent lights. Only 09% of the lighting arrangement involves LED bulbs. Approximately 4.55 kWh of energy is consumed per day (i.e. approx.118.5 kWh/month) for lighting arrangements of the college. Considering future growth prospects of the college. It is very important that the financial gains can be achieved by replacing all incandescent and CFL lamps with the LED bulbs. This will help in saving energy bill against around 75 kWh.

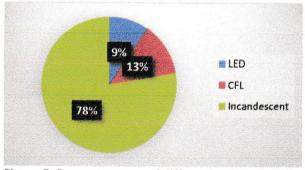


Figure 5: Percentage use of different categories of light bulbs

Efforts must be taken by the college authority for providing power efficient installations in the campus which shall include steps for changing over to LED lighting and harnessing solar energy.

Increase in green energy through solar installations will help the college in massive financial gains. Steps also must be taken for installation of sub-meters for different academics, administrative and residential blocks for monitoring and rationalization of power requirements.

Table 8: Different types of lighting arrangements in various establishments

Type of bulb/tube	No. of bulb/tube	% of Total
Incandescent (60 Watt)	59	78
LED (14 Watt)	31	9
CFL (20 Watt)	29	13
Total	119	100

The college must take necessary steps for rain water harvesting, replacement of all incandescent/ CFL bulbs with LED bulbs and installation of solar power plants for reducing energy demand. However, a detailed energy audit for individual administrative units, academic departments and hostels need to be carried out for better energy management.

11.BEST PRACTICES

The audit team has observed the following best practices of the college which contributes towards environmental sustainability:

- i. Annual celebration of W.E.D by the college helps in generating awareness of environment among the students, college fraternity and the general public as well.
- ii. The college has taken up a good imitative of setting up vermicomposting unit alongwith the installation of sanitary napkin disposal machines in the campus. These steps alongwith the other waste disposal management steps, will prove to be very effective for sustainable management of waste in the college.
- iii. Another best practice of the college is the setting up of the 5KW Solar power plant. The college has also installed 18 Nos. of 15W LED street light with modules throughout the campus. This initiative can be considered to be a positive step towards energy conservation.
- iv. Regular participation of student community in cleanliness drives like Swachhta Samaroh/Swachhta Pakhawada etc. and other similar other government initiatives goes on to deliver a strong message to the community on the necessity of cleanliness.

12. SUGGESTIVE MEASURES:

- i. The college should maintain the existing green cover and increase if possible through creation of botanical garden and other such measures.
- ii. The college should emphasize on regular monitoring of drinking water quality, air quality and ambient noise level within the campus.
- iii. The noise levels were found to be exceeding the permissible levels and so the authority should take up adequate measures for providing the students a better classroom environment (acoustic modifications).
- iv. The college authority should entrust the departments of Zoology and Botany for cataloging/ documentation and annual assessment of floral and faunal diversity of the campus. The college should also plant trees along the boundary of the campus which will help in mitigating air pollution as well as noise pollution.
- v. The built-up environment of the college can be effectively utilized for rain water harvesting.
- vi. Along with the existing 5KW solar power plant, the authority should try to establish more of such plants for tapping solar energy to compensate around 50% of the current energy requirement (i.e. approx. 40-50KW).
- vii. All the science departments dealing with biological, chemical and other hazardous waste should be supplied with color coded bins as per SPCB rules and disposal of the same as per existing rules.
- viii. Color coded bins for segregation of biodegradable and non-biodegradable waste should be installed in different zones within the campus.
- ix. Signage depicting various environmental rules and prohibitory orders should be installed in different areas of the college to generate mass awareness.
- x. The college should put in place a mechanism for collecting yearly data required for green audit process and store the same in a single database. Further, the college should prepare itself and carry out a comprehensive Green Audit during the next academic calendar.

Data Sources:

- i. Land use data, flora-fauna assemblage data, student enrollment, staff data, water usage, electricity data collected from Pragjyotish College authority.
- ii. Air quality data- Pollution Control Board of Assam, Assam
- iii. Water quality, Noise Data Department of Environmental Science, Gauhati University

Acknowledgement:

The audit team members hereby acknowledge the Pragjyotish College for entrusting the Department of Environmental Science, Gauhati University with the task of carrying out Green Audit of the College.

We offer our special thanks to Dr. Manoj Kumar Mahanta, Principal of Pragjyotish College for his kind help and cooperation. We also sincerely thank all the teachers, non-teaching staff and students of the college who helped us in collecting the data.

GREEN AND ENVIRONMENT AUDIT REPORT

[2021 - 2022]

FOR



PRAGJYOTISH COLLEGE SANTIPUR, GUWAHATI-781009, ASSAM, INDIA

Conducted By





ENVIRO-TESTING-SERVICES
BIJAY NAGAR, NOONMATI, GUWAHATI-781020, ASSAM
MAY-2022

GREEN AND ENVIRONMENT AUDIT REPORT [2021 - 2022]

FOR



PRAGJYOTISH COLLEGE SANTIPUR, GUWAHATI-781009, ASSAM, INDIA

Conducted By



ENVIRO-TESTING-SERVICES

BIJAY NAGAR, NOONMATI, GUWAHATI-781020, ASSAM May-2022

01	18-05-2022	Pragjyotish College Santipur, Guwahati-781009, Assam, India	TING SEPTING S	
No.	Date	Description	Checked	Approved
ETS, ENVIRO-TESTING-SERVICES Guwahati	A Report on Green and Environment Audit (2021 – 2022) Job No. :ETS /KM /GE dated 18/05/2022 Doc: Final Report		?	

ETS-GUWAHATI

ENVIRO-TESTING-SERVICES

Accredited by SPCB Assam, ISO 9001, ISO 45001, MSME

Bijoy Nagar, House No - 35, Noonmati, Guwahati -781020, Assam

Telephone: 91(0) 3612551788, 919435492765, Email: envirotesting2011@gmail.com

Ref: ETS/PC/GEAR/01/2022

Date: 18th May 2022

COMPLETION CERTIFICATE

This is a Green and Environmental Audit report compiled on the basis of field survey and

field investigation of various environmental components such as Land Use Land Cover,

Micro meteorological Quality, Ambient Air Quality, Drinking Water Quality, Soil

Quality, Noise Quality, Illumination Level, Carbon Footprint, Flora, Fauna along with

environmental and Energy management practices.

The present work was carried out at the request of the Principal, Pragjyotish College,

Santipur, Guwahati, Assam-781009 vide order number PC /Green & Env

Audit/Invitation/2021-22 Dated 10.04.2021. The findings of the study carried out during

the period of May 2021 to April 2022 are presented in this report. All the Analysis of

Environmental Quality Parameters is done at the laboratories of Enviro Testing Services,

Noonmati, Guwahati. The Laboratory is duly recognised by State Pollution Control

Board, Assam, ISO 9001:2015; ISO 45001:2018 and MSME.

For Enviro Testing Services

OWAHATI AS

(Dr. Hrishikesh Sarma) Ex. Director, ETS, Guwahati

Date: 18.05.2022

i



ENVIRO-TESTING-SERVICES

Accredited by SPCB Assam, ISO 9001, ISO 45001, MSME

Bijoy Nagar, House No - 35, Noonmati, Guwahati -781020, Assam

Telephone: 91(0) 3612551788, 919435492765, Email: envirotesting2011@gmail.com

ACKNOWLEDGEMENT

Green and Environment Audit Assessment Team thanks Dr. Manoj Kumar Mahanta, Principal, Pragjyotish College for assigning this important work of Green and Environment Audit. We appreciate the cooperation to us for completion of the study.

We would like to convey our sincere thanks to all the Heads of the various Departments of Pragjyotish College for giving us necessary inputs to carry out this very vital exercise of Green Audit.

Our special thanks go to the faculty of Pragjyotish College:

Dr. Jyoti Prasad Das, Department of Geography

Mr. Amit Kumar Pradhan, Department of Botany

Mr. Bhrigu Kumar Nath, Department of Geography

Mr. Himadri Saikia, Department of Botany

Date: 18.05.2022

We are also thankful to other staff members who were actively involved while collecting the data and conducting field survey

For Enviro Testing Services



(Dr. Hrishikesh Sarma) Ex. Director, ETS, Guwahati

Contents

S/N	Titles/ Topics	Page No
	Completion Certificate	i
	Acknowledgement	ii
	Contents	iii
1	Introduction of the Institute	1
2	Brief Outlines of Green Audit	2
3	Objective of Green Audit	3
4	Methodology	3
5.0	Objective wise Analysis	4
5.1	Land Use & Built-up Environment	4
5.2	Geographical Location with Campus Map, Glimpses of College Campus	4-6
5.3	Present status of Micrometeorology, Ambient air, Water, Soil, Noise, Illumination Quality	7-15
5.4	Floral and Faunal diversity	16 - 25
5.5	Management Practices with respect to Water, Energy and Waste	26 -29
6.0	Carbon Footprint	30 - 32
7.0	Organizational Level Efforts	33 - 35
8.0	Recommendations	36
	Annexure	37
	Green Campus Committee	1
	Copy of Electric Power Consumption Bill	II
	Scanned copy of ISO Certificate	III
	Scanned copy of PCB Certificate	IV
	Scanned copy of MSME Certificate	V

1.0 Introduction of the Institute

1.1 Brief Introduction

Pragjyotish College, established on 1st September 1954, seven years after Independence, became a beacon of learning and a symbol of aspirations for the common people of Assam, raring to build a new nation. Pandit Tirthanath Sarma, eminent scholar and litterateur, responded to and actively participated in the nation building by taking charge as the founder Principal of Pragjyotish College. From its modest inception as an arts college, Pragjyotish College has now developed into one of the premier institutions of higher education in Guwahati. At present, it is a well-known full-fledged under-graduate college imparting higher education in multiple streams.

Situated on the western bank of the Bharalu, a rivulet, in the western part of Guwahati, Pragjyotish College is about 1 kilometre away from its confluence with the mighty Brahmaputra. It is about 4 kilometres from the Guwahati Railway Station and at a distance of about 20 kilometres from the Lokapriya Gopinath Bordoloi International Airport. At the backdrop of the college is a beautiful panoramic view of Nilachal Hills, the famous abode of Mother Goddess Kamakhya.

In the emblem of the college, is ingrained the motto "तेजस्विनावधीतमस्तु" (May our study make us illumined) and a conch shell at the centre on an eight-petalled full-blown beautiful-lotus, which symbolizes pure knowledge and the relationship between the teacher and the learner, praying to the Almighty for energy, protection, maintenance that ultimately leads to peace and bliss.

Motto of the College

Tejasvinavadhitamastu (May our study make us illumined)

Vision

To fulfill the visionary aspirations of the regional youth segment through a process of vibrant and continuous innovations and initiatives in multiple spheres of academic as well as professional development, leading to the fullest realisation of the potential of the students.

Mission

- To make teachers and the taught partners in the learning process.
- To promote a student friendly atmosphere for encouraging them to be self-reliant and self-employable.
- To promote extra-curricular activities simultaneously with curricular activities.
- To mould the students into socially conscious human beings.
- To encourage students to think globally and act locally as productive citizens, through the promotion of scientific temper and action.
- To foster and inculcate moral and spiritual accomplishments amongst the students.
- To develop a transparent and responsive administration.
- To undergo self-analysis and self-discovery leading to elimination of bottlenecks in the context of a holistic framework

In its glorious existence of six decades, Pragjyotish College, as alma mater, has produced a galaxy of eminent personalities in all walks of life. The college celebrated its Diamond Jubilee Year during 2013–14.

1.2 Location of the College Campus

Location : Urban

Campus Area : 7.35 Acres Built Up Area : 1.95 Acres

1.3 Physical Structure of the College Campus

Total No of Departments :31 Auditorium :01 Hostel :01 Cafeteria :01 Health Centre :00 Heritage Corner :01 **Stationery Corner** :00 Gymnasium :01 **Teachers Common Room** :01 Libraries :01

1.4 Student, Teacher & Employees Strength

Total Number of Students : 4027

Total Number of Teachers : 83

Total Number. of Employees: 20 (non-teaching)

2.0 Brief Outlines of Green Audit

Green Audit is a process of systematic identification, quantification, recording, reporting and analysis of components of environmental diversity of organization. It aims to analyse environmental practices within and outside of the concerned place, which will have an impact on the eco-friendly atmosphere. Green audit is a valuable means for a college to determine how and where they are using the most energy or water or other resources; the college can then consider how to implement changes and make savings. It can create health consciousness and promote environmental awareness, values and ethics. It provides staff and students better understanding of green impact on campus. If self-enquiry is a natural and necessary outgrowth of a quality education, it could also be stated that institutional self-enquiry is a natural and necessary outgrowth of a quality educational institution. Thus, it is imperative that the college evaluate its own contributions toward a sustainable future. As environmental

sustainability is becoming an increasingly important issue for the nation, the role of higher educational institutions in relation to environmental sustainability is more predominant. The rapid urbanization and economic development at local, regional and global level has led to several environmental and ecological crises. On this background it becomes essential to adopt the system of the Green Campus for the institutes which will lead for sustainable development and at the same time reduce a sizable amount of atmospheric CO₂ from the environment.

The National Assessment and Accreditation Council, New Delhi (NAAC) has made it mandatory that all Higher Educational Institutions should submit an annual Green Audit Report. Green Audit is assigned to the Criteria 7 of NAAC, which is a self-governing organization of India that accredits the institution according to the scores assigned at the time of accreditation. Moreover, it is part of Corporate Social Responsibility of the Higher Educational Institutions to ensure that they contribute towards the reduction of global warming through carbon footprint reduction measures.

3.0 Objective of Green Audit

- (i) Landuse & Built-up Environment
- (ii) Geographical Location with Campus Map
- (iii) Present status of Micro meteorology, Ambient air, Noise, Soil quality and Water quality
- (iv) Floral and Faunal diversity
- (v) Management Practices with respect to Water, Waste and Energy
- (vi) Carbon footprint
- (vii) Organizational Level Efforts

4.0 Methodology

Methodology includes

- (i) Physical inspection of the campus
- (ii) Collection of Primary & Secondary Data
- (iii) Observation and review of the documentation
- (iv) Data analysis

5.0 Objective wise Analysis

5.1 Landuse & Built-up Environment

It encompasses area about 30351.42 sq. mts. Total built-up area is 17199.14 sq.mts. out of the total 30351.42 sq. mts of the campus. Both Assam type and multi-storied RRC construction are found within the campus. The play ground inside the college campus covering an area of about 5058.57 sq mts. The presence of garden inside the campus augments the aesthetic value of the college.

The area coverage of different land use classes

<u>Features</u>	Area (Acres)
Building	1.96
Statue	0.02
Playground	0.21
Roads (inside campus)	0.84
Trees	1.34
Parking Area	0.22
Garden	1.46
Open space	1.30
Total Area	7.35

5.2 Geographical Location with Campus Map

Pragjyotish College is situated at Shantipur, Guwahati, Kamrup(M) district of Assam, within the geo-position

Latitude N 26.253836⁰

Longitude E 92.357961⁰

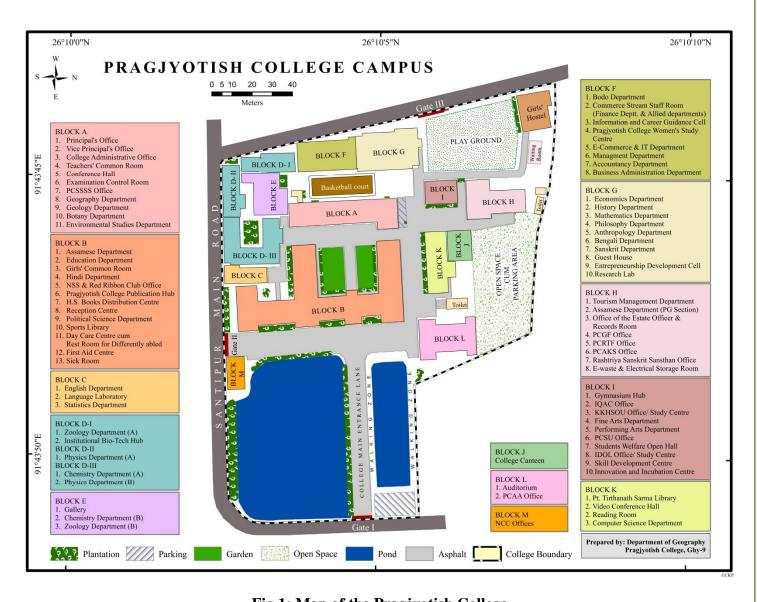


Fig 1: Map of the Pragjyotish College













Glimpses of Pragjyotish College

5.3 Present status of Micrometeorology, Ambient air, Water quality and Soil Quality

5.3.1 Micrometeorology Status

Monitoring Station	Date	GPS Coordinate	
Micrometeorology	11.03.2022	N 26 ⁰ 10 ['] 6.88 ^{''}	E 91 ⁰ 43 ⁷ 47.91 ⁷

Table 1: Micrometeorological Study at Pragjyotish College

S/N	Parameters	Unit	Metrological Data at Pragjyotish College Date: 11.03.2022		
1			Min	16	
1	1 Temperature 0	°C	Max	24	
	Relative Humidity	%	10.30am	68	
2			16.30pm	75	
2			10.30am	3.6	
3	Wind Speed	Km/hr	16.30pm	4.8	
4 Wind Direction	Wind Direction		10.30am	SE	
	Wind Direction	-	16.30pm	SW	

5.3.2 Ambient Air Quality

The average results obtained in the month of March 2022 at Pragjyotish College are presented in Tables 2. All the results meet the National Ambient Air Quality (NAAC) standards.

Monitoring Station	Date	GPS Coordinate	
Ambient Air Quality	11.03.2022	N 26 ⁰ 10 ⁷ 6.88 ⁷	E 91 ⁰ 43 ⁷ 47.91 ⁷

Table 2: Ambient Air Quality at Pragjyotish College

	AMBIENT AIR QUALITY							
	Duration (24 Hour)	Average	1	1				
S/N	Parameters	Unit	Concentration	Limit	Weather Condition*	Test Method		
1	Particulate Matter (PM10)	μg/m ³	94.6	100		IS5182(23)		
2	Particulate Matter (PM2.5)	μg/m³	56.2	60		CPCB Guideline		
3	Sulphur Dioxide (SO ₂)	μg/m³	8.2	80		IS5182(2)		
4	Nitrogen Dioxide(NO ₂)	μg/m³	9.8	80		IS5182(vi)		
5	Pb in PM 10	μg/m³	<0.2	1.0		IS5182(vi)		
6	Pb in PM2.5	μg/m³	<0.2	1.0	Clear	IS5182(vi)		
7	Ni in PM10	ng/m³	<0.2	20		IS5182(vi)		
8	Ni in PM2.5	ng/m³	<2.0	20		IS5182(vi)		
9	As in PM10	ng/m³	BDL	06		IS5182(vi)		
10	As in PM2.5	ng/m³	BDL	06		IS5182(vi)		

5.3.3 Noise Quality study

In the present study, the noise level measurements were recorded using a precision sound level meter (Envirotech SLM100) with a measuring range between 0-150 dB. The instrument is calibrated before the measurements are recorded. The microphone was placed at 1.0 m from the facades of house, away from any reflecting surface and 1.2 m above the ground. In each location, adequate number of samples was taken at 10-minute intervals. The noise levels were recorded during day time and meteorological conditions: no wind no rain. The Noise Level Monitored (Table 3) and analyzed is found to be within the CPCB Prescribed Limit

Table 3: Noise Quality at Pragjyotish College

S/N	Locations	GPS Co-ordinate			e SPL(dB) to 10 pm]	CPCB Limit SPL(dB)
				Leq	Range	
1	College Main Gate	N 26 ⁰ 10 ⁷ 3.59 ⁷	E 91º43/50.96 ^{//}	75.5	61 – 72	
2	Near Principal Office	N26 ⁰ 10 ⁷ 5.718 ⁷	E 91º43/49.037//	62.2	52 – 67	
3	Near Library	N26 ⁰ 10 ['] 5.968 ^{''}	E91º43'46.8282"	63.1	45 – 62	
4	Near Conference Hall	N26 ⁰ 10 ⁷ 4.73 ⁷	E91º43/45.47//	60.8	55 – 64	75
5	Room no C001	N26º10/3.28//	E91 ⁰ 43 ⁷ 47.002 ⁷⁷	60.1	56 - 63	
6	Room no E001	N26 ⁰ 10 ⁷ 3.53 ⁷	E91º43/45.390 ^{//}	60.1	58 - 68	
7	Room no B3	N26º10/5.79//	E91 ⁰ 43 ⁷ 46.128 ⁷⁷	59.8	54 - 67	
8	Near Canteen	N26 ⁰ 10 ⁷ 6.43 ⁷⁷	E91º43'46.64"	60.8	59 – 69	

5.3.4 Drinking Water Quality

Drinking Water and Pond Water samples were collected from various locations of Pragjyotish College and the sampling locations are as follows

Sr.No.	Sampling Locations	GPS Co	-ordinate
1	Pond Water Near College Gate (PW)	N26 ⁰ 10 ⁷ 4.51 ⁷ E91 ⁰ 43 ⁷ 50.04	
3	Inside college drinking water facility (DW)	N26 ⁰ 10 ⁷ 4.54 ⁷⁷	E 91º43/46.38//

Results of analysis of the most relevant water quality parameters are given in Tables 4. The test method for all the parameters along with tolerance limit as suggested by IS-10500 is presented in Table 3. All the parameters with respect to drinking water quality are found to be within the tolerance limit as suggested by IS: 10500.

Table 4: Various Test Methods of Water Quality Monitoring at Pragjyotish College

S/N	Parameters	Test Methods	IS-10500
1	Odour	APHA 20 th Edition, 2150 B	Unobjectionable
2	Temperature (°C)	Thermometry Method	50
3	Turbidity (NTU)	APHA 20th Edition, 2130B	5
4	рН	APHA 20th Edition, 4500-H+B	6.5 - 8.5
5	Conductance (mS/cm)	APHA 20th Edition, 2510B	-
6	Total Dissolved Solid (mg/L)	APHA 20th Edition, 2540 B	500
7	Total Suspended Solid (mg/L)	APHA 20 th Edition, 2540 B	-
8	Chloride (mg/L)	APHA 20th Edition, 4500-Cl-B/D	250
9	Residual Chlorine (mg/L)	APHA 20 th Edition, 4500-Cl-B	0.2
10	Sulphates as SO ₄ (mg/L))	APHA 20 th Edition, 4500-SO ₄ ²⁻ E	250
11	Nitrate (mg/L)	APHA 20 th Edition, 4500-NO ₃ -B	45
12	Fluoride (mg/L)	APHA 20 th Edition, 4500-F ⁻ D	1
13	Calcium (mg/L)	APHA 20 th Edition, 3500 B	75
14	Magnesium (mg/L)	APHA 20 th Edition, 3500 B	-
15	Iron (mg/L)	APHA 20 th Edition, 3111 B	0.3
16	Manganese	APHA 20 th Edition, 3111 B	0.1
17	Zinc	APHA 20 th Edition, 3111 B	5
18	Arsenic	APHA 20 th Edition, 3112 B	0.01
19	Total Coliform (MPN/100 mL)	APHA 20 th Edition, 3111 B	0
20	Faecal Coliform (MPN/100 mL)	APHA 20th Edition, 9221 E	0

 Table 5 : Results of Water Quality Monitoring at Pragjyotish College

S/N	Parameters	Unit	DW	PW
1	Odour		NS	NS
2	Temperature (⁰ C)	⁰ C	27	27
3	Turbidity (NTU)	NTU	0.4	3.6
4	рН	-	7.2	7.8
5	Conductance (mS/cm)	mS/cm	0.48	0.62
6	Total Dissolved Solid (mg/L)	mg/L	68.0	138.0
7	Total Suspended Solid (mg/L)	mg/L	28.0	64.0
8	Chloride (mg/L)	mg/L	22.1	28.2
9	Residual Chlorine (mg/L)	mg/L	<0.01	<0.01
10	Sulphates as SO ₄ (mg/L))	mg/L	9.8	11.7
11	Nitrate (mg/L)	mg/L	7.8	8.4
12	Fluoride (mg/L)	mg/L	0.36	0.21
13	Calcium (mg/L)	mg/L	24.1	28.4
14	Magnesium (mg/L)	mg/L	26.1	29.3
15	Iron (mg/L)	mg/L	0.12	1.1
16	Manganese	mg/L	0.002	0.006
17	Zinc	mg/L	0.02	0.06
18	Arsenic	mg/L	<0.001	<0.001
19	Total Coliform (MPN/100 mL)	mg/L	03	10
20	Faecal Coliform (MPN/100 mL)	mg /L	NIL	5

5.3.5 Quality of Soil in the Study Area

Soil sample collected locations of the study area is as follows.

Sr.No.	Sampling Locations	GPS Co	-ordinate
1	Near Garden Area	N26 ⁰ 10 ⁷ 4.51 ⁷⁷	E91 ⁰ 43 [/] 50.04 ^{//}

It was analyzed for the most relevant physical and chemical parameters. It may be noted from the results of analysis that many of the soil samples have acidic pH . The presence of N, P, K and organic matter content is considerable for all the locations.

Table 6: Results of Soil Quality Monitoring at Pragjyotish College

S/N	Parameters	[S1]
1	PH (1: 2)	6.8
2	Conductance (ms)	0.38
	Sand (%)	87.0
3	Silt (%)	1.04
	Clay (%)	11.9
4	Water Holding Capacity (%)	48.3
5	Bulk Density (gcm ⁻³)	1.2
6	Cation Exchange capacity (meq/kg)	0.31
7	Nitrogen (%)	0.07
8	Potassium (mg/kg)	18.2
9	Sodium (mg/kg)	23.1
10	Calcium (g/kg)	18.4
11	Magnesium (mg/kg)	36.2
12	Phosphorous (mg/kg)	12.2
13	Organic matter (%)	0.67
14	Sodium Absorption Ratio (SAR)	1.4
15	Zinc (mg/kg)	16.8
16	Copper (mg/kg)	6.4

5.3.6 Illumination Study

Adequate, well-balanced levels of illumination are essential in establishing safe and productive working conditions. Good lighting plays an important role in safeguarding health at work by enabling employees to perform their work comfortably and efficiently. Accordingly, there should be an appropriate level of the light falling on the surface on which workers are working. Excessive contrast, strong glare and light flickering in their fields of vision are also inappropriate.

To ensure good lighting the person responsible for a workplace should arrange for a suitable assessment on the lighting levels in the workplace. Good lighting can decrease errors by 30-60 % as well as decrease eye-strain and the headaches, nausea, and neck pain which often accompany eyestrain.

The Lux Levels were measured during day time in the college campus as well as in the office buildings. In this present study the Installed load Efficacy Ratio (IIER) are calculated as per BEE Lighting Code.

1	A	В	C	D
2		Equation	Value	Unit
3	Time of Measurement		Day time	
4	Room Identification			
5	Number Of lamps			
6	Length of the room			m
7	Width of the room			m
8	Floor Area	A=Length*Width		m^2
	Height of the lamp from			
9	the Plane of measurement			m
10	Room index	(L*W)/Hm*(L+W)		
	Average room	(Max+Min.lux)/2*Correction		
11	illuminance	factor		lux
	Measured/estimated			
12	circuit power			W
		(Avg.illum*Floor		
13	Installed lighting Efficacy	area)/Circuit watts		lm/W
14	Target lighting efficacy			lm/W
		Installed lighting		
	Installed lighting Efficacy	efficacy/Target lighting		
15	ratio (ILER)	efficacy		

Installed lighting Efficacy ratio (ILER)	Assessment
0.75 or above	Satisfactory to good
0.51 to 0.74	Review suggested
0.5 or less	Urgent action required

Table 7: Results of Installed lighting Efficacy ratio (ILER) at Pragjyotish College

S/N	Location	ILER	Assessment
1	Room No. B1	2.76	Satisfactory
2	Room No. B3	1.58	Satisfactory
3	Room No B14	2.25	Satisfactory
4	Room No C001	2.56	Satisfactory
5	Room No E001	2.75	Satisfactory
6	Office of the Principal	2.14	Satisfactory
7	Library	1.87	Satisfactory
8	Conference Hall	2.64	Satisfactory





Ambient Air and Noise Monitoring at Pragjyotish College





Illumination Study at College Premises





Soil and water Sampling at different locations of Pragjyotish College

Photographic view of Environmental Monitoring at Pragjyotish College

5.4 Floral and Faunal diversity

5.4.1 Floral Biodiversity

The survey was conducted in the month of February and March 2021 following the Quadrat sampling procedure. In the study area the vegetation is a complex of plant communities with considerable diversities. Since the plants showed normal and very good growth, there appears to be no adverse environmental factors prevailing in the area.

Plants of all types, in general, showed healthy and luxuriant growth in terrestrial, aquatic and aerial habitats in the study areas. Leaf diseases (leaf spot and shot-holes) on the aerial parts of the plants were very infrequently observed and did not show any adverse effect on the growth of the plants.

In this present study, different types of flora along with the total of species of the respective flora identified in the college campus are as follows.

Different types of flora	Total number of species

Tree : 145

Shrubs : 72

List of trees are presented in Table- 7 - 8

Table 7 : List of Trees recorded at Pragjyotish College

S/ N	Family	Scientific name	Vernacular name	English Name	Uses	No.
1	Myrtaceae	Psidium guajava L.	Modhuriaam	Guava	Fruitis edible, young leaves are edible	10
2	Rhamnaceae	Ziziphus jujube Mill.	Bogori	Jujube	Fruitsedible	3
3	Meliaceae	Azadiracta indica Nees.	Neem	Indianlilac	Seed oil is used as pesticides and Insecticides	10
4	Combretaceae	Terminalia bellirica Roxb.	Bhomora	Beleric myrobalan	Dried fruits are used as medicine	1
5	Rubiaceae	Neolamarckia cadamba	Kadam	Burflower tree	Shade tree	6
6	Fabaceae	Cassia fistula	Sonaru	Goldens hower	Avenue tree	2
7	Moraceae	Ficus religiosa	Aahot	Peepal	Bark and ripe fruits are used in treatment of asthma	1
8	Myrtaceae	Syzygium cumini	Kolajamu	Javaplum	Fruitis edible	3
9	Arecaceae	Areca catechu L.	Tamul	Betelnut	Nut is chewed with betel leaf and works as digestive.	2
10	Annonaceae	Monoon longifolium	Debadaru	Masttree	Ornamental	12
11	Arecaceae	Cocos nucifera	Narikol	Coconut	Fruitis edible	2
12	Sapotaceae	Mimusops elengi L.	Bokul	Spanish cherry	Ornamental	13
13	Caesalpinace ae	Delonix regia	Krishnasura	Flame tree	Ornamental	3
14	Fabaceae	Dalbergia sissoo	Sisoo	Indian Rosewood	Avenue tree, Timber is used for making Furnitures	10
15	Anacardiace ae	Mangifera indica L.	Aam	Mango	Fruits Edible	5
16	Myrtaceae	Syzygium jambos	Bogijamu	Roseapple	Fruits edible	1
17	Putranjiviacea e	Putranjiva rouxburghii Wall.	Putranjivi	Child life tree	Leaves are used to treat skin disorders, seed oil is used in siddha and unani practices.	3
18	Santalaceae	Santalum album L.	Chandan	Sandal wood	Used for skin care and beauty purpose	2

19	Fabaceae	Pterocarpus santalinus	Rokto chandan	Red sandal wood	Used for skin care and beauty purpose	3
20	Lamiaceae	Tectona grandis	Segun	Teak	Wood is used in many Purpose	1
21	Araucariacea e	Araucaria columnaris		Christmas pine	Ornamental	6
22	Lythraceae	Lagerstroemia speciosa	Ajar	Queen flower	Ornamental	5
23	Comretaceae	Terminalia chebula	Hilikha	Chebulic myroabalan	Fruit is edible	8
24	Fabaceae	Peltophorum pterocarpum	Radhachura	Copperpod	Ornamental	1
25	Dilleniaceae	Dillenia indica	Ou tenga	Elephant apple	Fruits are edible	1
26	Musaceae	Musa paradisica L.	Kolgos	Banana	Whole plant along with fruits are edible	10
27	Myrtaceae	Eucalyptus maculata Hook.		Spotted Gum	Provide wood, gum and oil is used as medicine	7
28	Phyllanthace ae	Phyllanthus emblica	Aamlakhi	Gooseberry	Fruitis edible	2
29	Rubiaceae	Gardenia angusta L.	Togor	Cape jasmine	Ornamental	1
30	Moraceae	Ficus racemosa	Dimoru	Cluster fig	Ornamental	1
31	Arecaceae	Dypsis lutescens	Momai tamul	Golden canepalm	Fruitsareedible	5
32	Myrtaceae	Melaleuca viminalis		Weeping bottle brush	Ornamental	1
33	Combretacea e	Termanalia arjuna	Arjun	Arjun tree	Bark has medicinal properties, used to treat many diseases	3
34	Moraceae	Ficus rumphii	Pakari bor	Mock Bodh tree	Shade tree	1
35	Fabaceae	Acacia auriculformis	Akashmoni	Earleaf acacia	Ornamental plant	1
35	Rutaceae	Aegel marmelos	Bael	Golden apple	Fruits are edible	1
36	Moraceae	Artocarpus heterophyllus	Kothal	Jackfruit	Fruit is edible	2
37	Fabaceae	Leucaena leucochephala	Subabul	River tamarind	Shade tree	1
38	Arecaceae	Phoenix dactylifera	Khejoor	Date palm	Fruits are edible	5
39	Fabaceae	Albiiz lucidior	Moj	Potka Siris	Shade tree	1

Table 8 : List of Shrubs recorded at Pragjyotish College

SL no.	Family	Scientific name	Vernacular Name	English name	Uses	No.
1	Malvaceae	Gossypiu m arboreum	Kopah	Cotton	Seed hairs are used in textile industry.	1
2	Apocyanaceae	Tabernaemontana divaricata	Kathana	Jasmine	Ornamental	3
3	Apocyanaceae	Cascabela thevetia	Korobi	Yellow Oleander	Ornamental	3
4	Rosaceae	Photinia sp.	Lalbati	Christmas berry	Ornamental	16
5	Cycadaceae	Cycas circinalis	Cycas	Cycas	Ornamental	3
6	Cupressaceae	Cryptomeria spp.		Cryptomeria	Ornamental	8
7	Rutaceae	Citrus limon	Kajinemu	Lemon	Fruits edible	5
8	Apocyanaceae	Calotropis gigantea	Aakon	Milkweed	Gum is used to treat skin disease traditionally	5+
9	Fabaceae	Bauhinia purpurea	Kanchan	Camelfoot tree	Ornamental	5
10	Rubiaceae	Mussaenda erythrophylla	Mussanda	Mussanda	Ornamental	2
11	Rubiaceae	Ixora coccinia L.	Ashok	West Indian Jasmine	Ornamental	7
12	Euphorbiaceae	Codiaeum variegatum	Pataa bahar	Golden dust croton	Ornamental	5
13	Euphorbiaceae	Riccinus communis	Eragos	Castor	Castor oil obtained	5+
14	Cupressaceae	Thuja ocidentalis	Mayurpakhi	Thuja	Ornamental	9



Eucalyptus maculate Hook.



Ficus racemosa



Cycas circinalis



Phoenix dactylifera



Psidium guajava L.



Pterocarpus santalinus

Photographic View of the Floral Diversity at Pragjyotish College

5.4.2 Faunal Biodiversity

In view of the need to determine the faunal characteristics of the study areas within the constraints of time, a checklist survey method was followed. Checklist surveys are employed primarily to confirm the presence of species, and sometimes the number of individuals of species in a surveyed area.

The survey was conducted during February – March 2022. The natural landscape of Pragjyotish college campus includes green vegetation covers, botanical Garden, open water bodies and marshy land which provides a unique environmental setting conducive for a wide range of floral and faunal diversity. The campus is rich in animals that includes different animal species belonging to the Phylum Arthropoda and Chordata.. Among Arthropods 18 species of butterfly and 4 species of Spiders were recorded. Among Chordates, 11 fishes, 4 amphibians, 7 reptiles, 16 birds and 5 mammalian fauna were recorded in the college campus.

Table 9: Different butterfly species recorded at Pragjyotish College Campus

Serial No.	Common Name	Scientific Name
1	Grey Pansy	Junonia alites
2	2 Common palmfly Elymnias hypern	
3	Black veined Albatros	Appias olferna
4	Great eggfly	Hypolimnas bolina
5	Small branded swift	Pelopidas mathias
6	Himalayan Spangle	Papilio protenor
7	Common Mormon	Papilio polytes
8	Red Helen	Papilio helenus
9	Lime(Swallowtail)	Papilio demoleus
10	Black and white helen	Papilio nephelus
11	Common crow	Eupolea core
12	One Spot grass yellow	Eurema andersonii
13	Indian cabbage white	Appiascanidia
14	Lemon Pansy	Junonia lemonias
15	Common mime	Papilio clytia
16	Common banded demon	Notocrypta paralysos
17	Chocolate demon	Ancistroides nigrita
18	Tailed Joy	Graphium agamemnon
19	Bush hopper	Ampittia dioscorides camerta
20	Dark blue tiger	Tirumala septentrionis





Photographic View of the Fnunal Diversity at Pragjyotish College

Table 10: Different species of spider recorded in the college campus

Serial No.	Scientific Name
1	Argiope pulchella
2	Phintella vittata
3	Nephilia pilipes
4	Ampittia dioscorides camerta

Table 11: Different fishes recorded in two ponds of the college

S.NO	Scientific Name of Fish	Common Name
1	Channa punctatus	Goroi
2	Channa striatus	Shol
3	Cyprinus carpio	Common carp
4	Amblypharyngodon mola	Moa
5	Catla catla	Bhakua
6	Cirrhinus mrigala	Mirika
7	Puntius sophore	Senduri puthi
8	Clarius batrachus	Magur
9	Heteropneustes fossilis	Singi
10	Monopterus cuchia	Kuchia
11	Labeo rohita	Rohu
12	Anabus testudineus	Kawoi
13	Mystus vittatus	Tengra

Table12: Different species of amphibia found in the college campus

Serial No.	Name
1	Bufo melanostictus
2	Rana tigerina
3	Euphlyctis cyanophlyctis_
4	Microhyla ornata

 Table13: Different species of reptiles found in the college campus

Serial No.	Name
1	Bungarus fasciatuS
2	Enhydris enhydris
3	Ptyas mucosa
4	/ Lycodon aulicus
5	Ahaetula nasutus
6	Sphenomorphus macculalus
7	Eutropis carinata

Table14: Different species of birds found in the college campus

Sr. No.	Common Name	Scientific Name
1	Coppersmith Barbet	Megalaima haemacephala
2	Black Drongo	Dicrurus macrocercus
3	Indian Jungle Crow	Corvus culminatus
4	Common Myna	Acridotheres tristis
5	Spotted Dove	Spilopelia chinensis
6	Oriental Magpie Robin	Copsychus saularis
7	White-breasted kingfisher	Halcyon smyrnensis
8	House Sparrow	Passer domesticus
9	Red Vented Bulbul	Pycnonotus cafer
10	Purple Sunbird	Cinnyris asiaticus
11	Asian Pied Starling	Gracupica contra
12	Blue Throated Barbet	Megalaima asiatica
13	House crow	Corvus splendens
14	Jungle Myna	Acridotheres fuscus
15	Asian barred owlet	Glaucidium cuculoides
16	Asian Koel	Eudynamys scolopaceus





Channa punctatus

Catla catla





Labeo rohita

Anabus testudineus





House crow

Blue Throated Barbet

Asian Pied Starling







White-breasted kingfisher

Asian Pied Starling

Black Drongo

5.5 Management Practices with respect to Water, Energy and Waste

5.5.1 Water Management Practices

- ➤ Water Storage per day= 13000. Lt
- ➤ Water Tank Cleaning=Twice per Annum
- ➤ Daily Consumption of water= 12,500 Lt

S/N	Location	Number of storage tank	Capacity
1	ADM Building	2	2000
2	RUSA Building	2	3000
3	Commerce Building	2	2000
4	Heritage Building	1	2000
5	Girls Common Room	1	1000
6	Girls'Hostel	3	3000

Observations

- (i) No leaking taps, pipes, valves were identified in the college premise.
- (ii) There are no any push button taps
- (iii) The college has set-up the one rain water harvesting unit capacity 1000 L within the college campus. The stored water is mainly used in gardening and many other purposes. Apart from this one big pond is also in the campus.
- (iv) The college has optimized its irrigation system at night or early morning hours to minimize evaporation for gardening.
- (v) Water escaping from overflows either inside or outside building was not identified during onsite audit.

5.5.2 Energy Management Practices

- ➤ Electric Load = 80 KW
- ➤ Daily Consumption=unit 334 kwh
- Electric Bill paid for the period of 2021-22 =Rs. 6,75,676

Electrical Items in the college	No. of Tubes	No. of CFL Light	No. of LEDs	No. of Fens Celling+wall+exhust	No. of LCD projector	No. of Computers +Printers	No. of photocopier	Common /sophisticated analytical equipments	No. of Ac
Total Electrical components used in the college campus	848	110	349	758	30	30	05	-	42

Observations:

- i) There is minimum or practically negligible use of lights during day time as the building structure has possibility of daylight usage
- ii) The lighting arrangements are well balanced with arrangements to switch ON and OFF
- iii) The policy of college is switch off the lights and other electrical equipment when they are not in use.
- iv) Cleanliness is well maintained. In-house light fittings are cleaned time to time.
- v) Lights are negligibly operated during day time. The lights are operated manually. There is no any sensor-based lighting system
- vi) The college is utilising natural lighting as first preference
- vii) Computers, printers, photocopiers and other equipment are switched off at the end of the day.
- viii) The all the electrical equipment is well operated. The overall electrification system is regularly monitored by a duly qualified electrician.
- ix) Regarding the use of renewable energy college has installed solar panels and Solar street light also
- x) College Management is evaluating the feasibility of introduction of the solar PV generation.

5.5.3 Waste Management Practices

Waste can be solid as well as liquid. Solid waste can be further divided into

- (i) Biodegradable- Like food waste, Garden waste, waste from toilets etc.
- (ii) Non-biodegradable-Like Plastics, tins, glassware etc.

Along with these, there are some hazardous wastes generated from laboratories, and E-waste (Computers, electric and electronic parts). Besides this, liquid waste is also there. The institute has over 4000 stakeholders which includes students, teaching staff and non-teaching staffs, thus a huge amount of waste is generated on a daily basis.

Sl/No.	Source	Type of waste	Approximate amount of waste generated per day
1.	Classroom,	Paper, pen,	
	staff room,	wrappers, plastic	
	Library	bottles etc	Biodegradable waste $= 8.5 \text{ kg}$
			Non-biodegradable waste = 2.5 kg .
2.	Laboratories	Chemicals,	Liquid waste= 9.5 kL
		glassware, waste	E waste per annum = 90 kg
		water and solvents	
3.	Toilets	Sanitary napkins,	
		waste water etc.	
4.	Canteen	Disposable plates,	
		leftover food and	
		water, wrappers,	
		plastic bottles etc.	
5.	Office and	Papers, wrappers,	
	computer	plastics, paper	
	centre	pins, E-waste etc.	

Waste management practices adopted by the College

- 1. Solid waste generated in the campus
 - > dry and wet waste are collected in dustbins with two chambers which are placed in the library, teachers' common room, canteen, lecture hall, near classroom etc.
 - > Segregation of solid waste into dry and wet waste in different bins.
 - ➤ Specific waste management plans are adopted to manage solid waste in the campus. College has tie-up with Guwahati Municipal Corporation (GMC) and the generated solid waste is managed with help of GMC.
 - ➤ E-waste includes malfunctioning computer monitors, printers, scanners, calculators, keyboards, mouse, cables, circuit boards, bulbs etc. generated from campus is subjected to handover E-waste authorised agency

2. Toilet waste

- ➤ Soak pits are available in toilets
- ➤ Toilet waste is connected to large tanks. These tanks are cleaned periodically.

3. Other waste

- > Sanitary napkins are subjected to burn in the incinerator.
- ➤ Leaf litters and organic waste are used in the vermicomposting unit
- ➤ Waste like broken bulbs, tubes etc. which cannot be repaired are dumped temporarily at the dumping bin and later on disposed of to the municipality collection van.



Vermicomposting unit at Prgjyotish College Campus

6.0 Carbon footprint due to Transport System

Emission of CO₂ through transport system – both public and private – is very high in India as India is credited with the third rank in carbon emission in this regard. It is estimated that in India, 9% of the total carbon is emitted by the transport system.

In Pragjyotish College during survey it was observed that on an average, there are 49 number of four wheelers are used by faculty while 150 number of two wheelers are used by students and staff. Further very few student uses bicycles. It is appropriate to calculate the petrol consumption separately for four wheelers and two wheelers.

The fuel consumption by vehicles is determined by the type of vehicle, year of manufacturing, maintenance status, traffic system of the particular area, etc. High-end and medium-range bikes consume different quantities of petrol.

Conversion table to calculate carbon emission by vehicles per litre is very complicated in view of the local variables to be taken for calculation. Instead, a simple but universally accepted calculation calendar for various types of fuels and their CO₂ conversion rate was adopted.

6.1 Emissions of CO₂ by transport system at Pragjyotish College

It is estimated that the average mileage covered by each vehicle is about	10 km.
The total mileage covered by the 150 number of two wheelers per year	$(150 \times 10 \times 200) = 300000 \text{ km}$
The average mileage covered by four wheelers is also the same	8 km per day
The total mileage covered by 49 four wheelers per year	$(49 \times 8 \times 200) = 78400 \text{ km}$
The total mileage covered by two and four wheelers per year	(300000+ 78400) = 378400km
The standard fuel consumption for two wheelers is taken	35 km / 1L of Fuel
The standard fuel consumption for Four wheelers is taken	15 km / 1L of Fuel
The total quantity of petrol consumed by 150 number Two Wheelers	(300000 /35) = 8571L
The total quantity of fuel consumed by 49 number four wheelers per year	(78400/15) = 5227 L
The total fuel consumption per year (Two+ Four) Wheelers	(8571 + 5227) = 13798 L
Combustion of 1 litre of diesel/petrol leads to the emission of CO ₂	2.68 kg
The total quantity of CO ₂ emitted by 13798 litres of fuel per year	$(13798 \times 2.68) = 36978 \text{ kg}$

6.2 Flora and Carbon Footprint Reduction

Carbon Absorption Capacity of Flora at Pragjyotish College

The carbon footprint calculation is based on the following standard accepted assumptions

- Carbon absorption capacity of one full grown tree = 6.8 kg CO₂
- Carbon absorption capacity of one semi grown tree = 3.4 kg CO₂
- Carbon absorption capacity of one Shrubby vegetation = 0.2 kg CO₂

Total CO₂ absorption Capacity of Flora

Type of Tree	Total No. of Tree	Amount of CO ₂ absorption/ tree (kg)	Total CO ₂ absorption (kg)
Full Grown	145	6.8	986
Semi Grown	72	3.4	245
	Total a	1231	

6.3 Oxygen Emission Capacity of Flora at Pragjyotish College

The carbon footprint calculation is based on the following standard accepted assumptions

- Oxygen Emission capacity of one full grown tree = 117.6 kg O_2
- Oxygen Emission capacity of one semi grown tree = 58.8 kg O₂
- Oxygen Emission Capacity of 400 number of Shrubby vegetation = 550 kg O₂

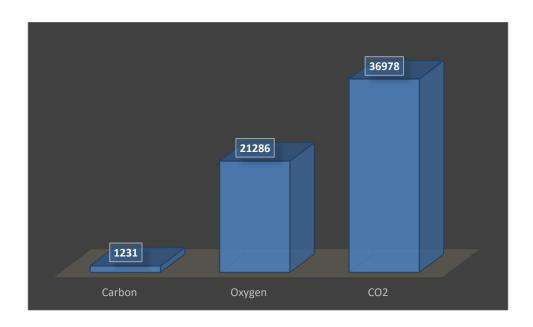
Type of Tree	Total No. of Tree	Amount of O ₂ Emission / tree (kg)	Total O ₂ Emission (kg)
Full Grown	145	117.6	17052
Semi Grown	72	58.8	4234
	Total	21286	

6.4 Summary of Carbon Footprint Reduction at Pragjyotish College

Carbon Absorption Capacity of Flora	1231 kg
Oxygen Emission Capacity of Flora	21286 kg
The total quantity of CO ₂ emitted by vehicles	36978 kg

6.5 Summary of Carbon Footprint per person at Pragjyotish College

Total Carbon Footprint in Tonnes	:	36.9
Total Carbon Footprint in kg	:	36978
Total Average number of persons in the College	:	3800
Carbon emission per person in kg	:	36978/3800 = 9.7
Carbon emission per person in kg	:	9.7 kg



7.0. Organizational effort

S/N	Items	Responses				
Orgai	Organizational effort					
1	Is the college having campus green team?	Yes. Copy Attached				
2	Have you established an environmental mission/vision for your campus	Yes. College has established Environment to make the students and teachers aware about the environmental issues and challenges. The college has organized several programmes addressing environmental awareness among students and community as well (e.g. World Wetland Day, 2 nd February; World Environment Day, 5 th June; World Wildlife Conservation Day, 4 th December; World Soil Day 5 th December).				
3	College initiates any tree plantation programme	Yes. programme organized within and outside the college campus particularly on College Foundation Day and World Environment Day (5 th June)				
4	How may numbers of existing tree, shrubs and herbs species	Tree- 145, Shrubs- 72				
5	How may numbers of existing full-grown tree, semi grown trees	Full Grown - 145 Semi Grown – 72				
6	Is there any lawn in the college campus? If yes what is area	Yes				

7	Is the college encouraging sustainable behaviour via: Education campaigns? Such as Posters, placards, Messages, incentives? Contests? awards?	Yes, College organized various programme encouraging sustainable behaviour such as World Environment day (5 th June), World Wetlands day (2 nd February), National Science day (28 th February), International Yoga Day (21 st June), World AIDS Day(1 st December), No Tobacoo Day (31 st May), Ekta Divas (31 st October); Wildlife Conservation Day (4 th December); World Soil Day (5 th December) and many more.
8	Is the college staff modelling sustainable behaviour for students, peers, and community?	Yes. Various community development works in terms of education, health & hygiene, environmental education etc. has been initiated.
9	Is the college having solar, wind, or other forms of renewable energy?	Yes. Planning for solar PV generation
10	What are the good practices pertaining to Transport?	Encourage the use of public transport, Bicycle and Zero vehicle movement in the college campus atleast one day in a week.
11	What is the average number of vehicle movements in terms of two & Four wheelers	Two Wheelers: 140 - 150 Four Wheelers: 40 - 50
12	Has the college initiated to reduce its carbon footprint	Yes, College has taken several initiatives to reduce total carbon footprint amount within the college campus.
13	Has the college adopted any specific measures to reduce pollution	To motivate students, social service competitions are being held on special occasion such as college week, environment day, Science Day, Azadi ka Amrit Mahotsav etc., where they are awarded for their active participation.



Celebration of Independence Day in the College Campus





Observe Health day and Clean Drive by student of Pragjyotish College





Street Solar Light, Dust bin and Rain water harvesting Unit

8.0 Recommendations

Water Management

- (i) The college Management needs to consider the low flow faucets, as the replacement for the existing conventional taps.
- (ii) The toilet and wash room should be equipped with push button
- (iii) Sprinkler and drip irrigation should use for gardening
- (iv) The college should install more rain water harvesting unit to cater the need of the college as well as to save ground water
- (v) More advanced water purification treatment facilities may be installed within the campus in order to ensure safe drinking water.

Energy Management

- > The public lights within the campus may be run with solar panels and the existing capacity of the solar panels should increase. Authority should take action to replace the existing lights with LED lamps.
- ➤ Energy auditing should be done with the help of Energy Management Centre (EMC)

Waste Management

- > Specific waste management plans should be adopted to manage solid waste in the campus, use of plastic carry bags, plastic glass/ cups/plates and flex boards should be banned inside the College to create a plastic free zone.
- > For managing organic wastes, the existing vermicompost plant may be improved in organised way
- There should be a proper system for the management of hazardous wastes.
- > ETP and STP should install in the campus properly

Green Management

- > Green habitat concept should be adopted for all the building construction activities of the college in future, which may help a long way in reducing energy usage, increasing aesthetic appeal of the buildings and class rooms, besides reducing carbon foot print.
- Further, more green spaces should be established all around the campus around larger trees and shades for the benefit of the students. All these aspects should monitor by Green Campus Committee.
- Air quality, drinking water quality should monitor annually.

Scanned copy of Green Campus Committee of Kanya Mahavidyalaya Annexure 1:

Scanned copy of electric bill paid receipt Annexure 2 :

Scanned copy of ISO Certificate Annexure 3: Scanned copy of PCB Certificate Annexure 4: Annexure 5 : Scanned copy of MSME Certificate



OFFICE OF THE PRINCIPAL

PRAGJYOTISH COLLEGE

GUWAHATI - 781 009

Email: pragcollege@yahoo.co.in

Website: www.pragjyotishcollege.org.in
Fax & Telephone: 0361-2544531


Dated: 28.02.2019

A Committee is constituted with the following faculty members to undertake a **Green Audit** for the college.

Members of the Green Audit Committee:

- 1. Dr. Manoj Kumar Mahanta, Principal, Chairperson
- 2. Dr. Jyoti Prasad Das, Convener (Department of Geography)
- 3. Amit Kumar Pradhan, Member (Department of Botany)
- 4. Bhrigu Kumar Nath (Department of Geography)
- 5. Himadri Saikia, Member (Department of Botany)

The Committee will continue until further orders from Authority.





Assam Power Distribution Company Limited

NAME OF ELECTRICAL SUB-DIVISION / IRCA IRCA GEC-I CIN: U40109AS2003SGC007242 GSTIN: 18AABCL1354J1ZJ ELECTRICITY BILL

Website: www.apdcl.org

Centralized Customer Care Number: 1912

Consumer Name: THE PRINCIPAL, PRAGJYOTISH COLLEGE

Address: ,SANTIPUR GUWAHATI 9,GUWAHATI

Consumer Number: 006000002737

Old Consumer Number, 63900001300

DTR Number: 2171

Pole Number :000

Connected Load in KW: 80.0

Contracted Demand in KVA: 94.11

Load Security:175480.000

Tariff Category: HT IV BULK SUPPLY (GOVERNMENT Meter Number: APD19648 EDUCATION)

Bill Amount: 83076.000

Due Date: 26-Apr-2022

Bill Number:900057360

Bill Period: 01-Mar-2022 To 31-Mar-2022

Bill Date: 11-Apr-2022 Number of Days: 31

Meter Status: DEFECTIVE Billing Status: ESTIMATED

006000002737

Supply Voltage Level: HT

Contact Number : 9864049782

Email: Pragcollege@yahoo.co.in

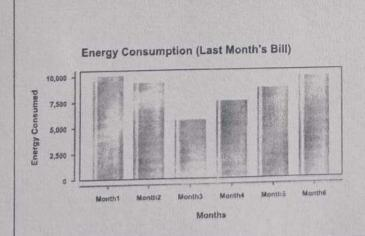
Meter Reading Details

Reading Type	Meter Number	MF	Previous Reading in KWh	Previous Export in KWh	Current Reading in KWh	Current Export in KWh	Difference Reading in KWh	Difference Export in KWh
KWH(Normal)	APD19648	30.0	20897.600	0.000	20897.600	0.000	0.000	0.000

Units Consumed	PF Pen	alty/Rebate	LT Metering Pe	nally	DTR Penalty	HT Rebate	Voltag	e Rebate	Voltage Pr	enalty	Billabl KWh	e Units in
Normal 10034.700	0.000		301,040		0.000	0.000	0.000		0.000		10335	.740
Recorded Demand (In	ACCUSED OF THE OWNER, THE	0.66		Maxim	um Demand (in KVA)	19.8		Billing Demand (in KVA)	94,11	Avera Power Factor		99.4
Power on Hours		744.0		in the			NO ESTOY	Availability Pe	ercentage			

Billing Details

Current Demand	Outstanding Amount	Adjustment Amount	Solar Rebate	Net Bill Amount
Rs. 83075.870	Rs. 0.000	Rs. 0.000	0.00	Rs. 83076.000
NS. 03013.010				In Words: Rupees Eighty Three Thousands Seventy Six Only



PLEASE PAY YOUR BILL ON TIME AND HELP US TO SERVE YOU BETTER

Charges Breakup						
Units	Rate	Amount				
10335.740	6.450	66665.520				
		66665.52				
		0.000				
1 1888	Teller 10	0.00				
94.11	130.0	12454.36				
		3955.99				
	0.0	0.0				
		0.0				
	0.0	0.0				
		0.0				
		0.000				
		0.000				
		0.000				
		0.000				
Rebate if paid before due date						
Payable amount before due date						
		83076.00				
	94.11 due date	10335.740 6.450 94.11 130.0 0.0 0.0 due date re due date				



Certificate

This is to Certify that

ENVIRO TESTING SERVICES

Bijay Nagar, Noonmati, Guwahati - 781020, Assam, India

has been found in Compliance with requirements of

Quality Management System

ISO 9001:2015

for the following scope:

Environment Work Deals With Testing of Soil, Water and Air.

Certificate No. : QMS/025224/1221

Original Certificate Date: 08-December-2021

Issue Date : 08-December-2021

Expiry Date : 07-December-2024

To check this certificate status visit: "http://uasl.uk.com/certifiedorganization.html" Authorised Signature

Quality Control Certification

UK Office: 1929, Chynoweth House, Trevissome Park, Truro-TR48UN, Cornwall, UK India Office: 2nd Floor, Aman Market, Narela Mandi, Delhi - 110 040, India













Certificate

This is to Certify that

ENVIRO TESTING SERVICES

Bijay Nagar, Noonmati, Guwahati - 781020, Assam, India

has been found in Compliance with requirements of Occupational Health and Safety Management Systems

5001:2018

for the following scope:

Environment Work Deals With Testing of Soil, Water and Air.

OHSMS/025225/1221 Certificate No.

Original Certificate Date: 08-December-2021

Issue Date 08-December-2021

Expiry Date : 07-December-2024

To check this certificate status visit: "http://uasl.uk.com/certifiedorganization.html" **Authorised Signature**

Quality Control Certification

UK Office: 1929, Chynoweth House, Trevissome Park, Truro-TR48UN, Cornwall, UK India Office: 2nd Floor, Aman Market, Narela Mandi, Delhi - 110 040, India













Pollution Control Board, Assam

(Department of Environment & Forests : : Government of Assam)

অসম প্ৰদূষণ নিয়ন্ত্ৰণ পৰিষদ

(অসম চৰকাৰৰ বন আৰু পৰিৱেশ বিভাগ)



No.WB/GUW/T-2445/13-14/198

Dated Guwahati the 19th Feb 2022

OFFICE ORDER

In exercise of the powers conferred under section 17(2) of the Water (Prevention & Control of Pollution) Act, 1974 and section 17(2) of the Air (Prevention & Control of Pollution) Act, 1981, the Pollution Control Board, Assam is pleased to renew the recognition of the Laboratory for One (1) year subject to the outcome of Hon'ble Guwahati High Court Order WP(C)/8468/2018 to M/s. Enviro Testing Services, Bijoy Nagar ,House No.35. Noonmati, Guwahati-22, Kamrup (M),Assam awarded vide Pollution Control Board, Assam order No. WB/GUW/T-2445/13-14/197 dtd. 19.02.2022. This Renewal of recognition is awarded subject to the following terms & conditions for the purpose of analyzing certain parameters discharged from the industries or any other institutions.

Terms & Conditions:

- The recognition may be revoked or withdrawn subject to the violation of the following conditions:
 - i. The laboratory shall carry out analysis only for the parameters authorized by the Board as mentioned in the certificate of approval.
 - The laboratory shall carry out analysis of samples as per IS, APHA code of Federal Regulation and should specify the method in the analysis report.
 - iii. The laboratory will keep a proper record of receipt of samples, the reading of each and every parameter analyzed and calculation of results of all parameters on permanent register and will subject to inspect by the Board.
 - iv. The samples collected should be analyzed within seven (7) days from the date of collection and copy of the same along with the brief inspection report to be sent to Pollution Control Board, Assam.
 - v. The accredited laboratory will collect samples as required by the process, which will be divided in two parts. One part will be analyzed, while the other part will be preserved for thirty days. For air samples, the used thimbles and filter papers will be preserved for six(6) months so that the Board can check randomly and verify the credibility.
 - vi. The Board officials may visit laboratory for checking preserved samples at random.
- vii. The Laboratory must submit information on whether ETPs/APCDs installed by the respective unit was running or not along with test report. At the time of collection samples by the Laboratory, all the processes of the unit should invariably be running. The analysis report should generally reflect site conditions and capacity at which the industry was running at the time of sampling.
- viii. Records pertaining to inventory of the chemicals/ reagents shall be kept properly on a permanent register and will be subject to inspection by the Board.
- ix. Laboratory will submit details of staff involved in sampling and testing and the person coming for collection of sample should have authority letter of Laboratory.
- x. Any change in address, staff or other additions/ alterations in the facilities of the laboratory should immediately be reported to this office within fifteen (15) days.

Contd....p/2







Pollution Control Board, Assams

(Department of Environment & Forests : : Government of Assam)

অসম প্ৰদূষণ নিয়ন্ত্ৰণ পৰিষদ

(অসম চৰকাৰৰ বন আৰু পৰিৱেশ বিভাগ)

- xi. Prior information is to be given to the concerned Regional Officers and Head Office for collection of sample and Regional Officers/Field Officer will associate during the sampling.
- xii. The approval shall be suspended or cancelled if the Board has reason to believe that the data reported by the Laboratory is repeatedly erroneous. Further the Laboratory and its key personnel shall be liable to be proceeded against for imposition of penalty in case the Board has reason to believe that the data reported by the Laboratory is intentionally manipulated.
- xiii. If it is found that the aforementioned Laboratory has any involvement with any of the industry against whom allegations have been made forging of Board's Authority, will result in withdrawal of recognition apart from other legal proceeding as provided under existing laws.
- xiv. If the laboratory failed to achieve the satisfactory performance regarding testing of the coded samples supplied by the Pollution Control Board, Assam will result in withdrawal of recognition.
- xv. The instruments/equipment should be always kept in working and perfectly calibrated condition.
- xvi. The Laboratory has to submit a brief plan on safety measures undertaken for risk management pertaining to the work environment.
- xvii. In legal matters, the analytical reports of the above laboratories will not be binding to the Board and such reports generated by the State Board will always prevail over.
- xviii. Regarding compliance of occupiers, Boards analytical report and opinion will stand final over the reports and opinion of the aforesaid laboratory.
 - xix. Board will have every right to accept or reject the analytical and other reports submitted by the aforesaid laboratory without assigning any reason thereof.
 - xx. National Accreditation Board for Testing and Calibration Laboratories (NABL) is mandatory at the time of Next renewal of recognition i.e from the year 2023 onward.
- 2. This order will remain valid for one (1) year with effect from 20 Feb, 2022 subject to the outcome of Hon'ble Gauhati High Court Order in WP(C)/8468/2018. But the said recognition may also be withdrawn at any time in case of violation of any of the aforementioned conditions or any of the conditions mentioned in Annexure-A(i) & (ii) or for any other unlawful activities, which are not proper under the law of the land.

3. This order has been passed as per the approval of the Competent Authority.

Member Secretary

Memo No.WB/GUW/T-2445/13-14/198-A Copy to: 1949

Dated Guwahati the 19th Feb 2022

- 1. The Chairman, Pollution Control Board, Assam for favour of information.
- 2. The Incharge, Central Laboratory, PCBA for information & necessary action.

 3. M/s. Enviro Testing Services Rijov Negas Heres No. 25 No. 25
- M/s. Enviro Testing Services, Bijoy Nagar, House No.35, Noonmati, Guwahati-22, Kamrup (M) for information and necessary action.

Member Secretary

LIST OF PARAMETERS MENTIONED BELOW:-

Annexure-A(i) Control Boa

A. Water & Waste Water

SL No	Parameters	SI, N	o Parameters
I	pH	2	
2	The state of the s	28	
3		20	
4	Zinc	30	
5		31	
6	COD	32	
7	Total Dissolved Solids	33	- Lida
8	Chloride	34	
9	Sulphate	35	The state of the s
10	Oil & Grease	36	
-11	Sodium	37	
12	Phenol	38	
13	Odour	39	Insecticides
14	Turbidity	40	Total Acidity
15	Alkalinity	41	DO
16	Conductivity	42	Cobalt
17	Total Hardness	43	Vanadium
1.8	Calcium hardness	44	Molybdenum
19	Magnesium Hardness	45	Silver
20	Nitrate	46	Hydrazine
21	Sulphite	47	Silica
22	Fluoride	48	Colour
	Residual Chloride	49	Anionic Detergent
24	Boron	50	TVC
	Free Ammonia	51	MLSS
26	Sulphide	52	Nitrite

B. Bacteriology & Bio-Assay

SI. No	Parameters
1	Total Coliform
2	Fecal Coliform

C. Noise Parameter

Noise Level Monitoring - Noise in dB(A)

D. Ambient Air Parameters

Annexure-A(ii)

SI. No	Parameters	SI. No	Dament
1	Oxides of Sulphur		Parameters
2		8	Benzene
	Oxides of Nitrogen	9	Benzo (a) Pyrine
3	PM 10	10	Arsenic
4	PM 2.5	11	Nickel
5	Ozone	12	
6	Lead		Total Hydrocarbon
7		13	Formaldehyde
	Carbon Monoxide	14	Ammonia



E. Stack Parameters

SI. No	Parameters	SI. No		
j	Oxides of Sulphur		Parameters	
2		7	Nickel	
	Oxides of Nitrogen	8	Hydrogen Sulphide	
3	Particulate Matter	0	Carbon Dioxide	
4	Oxygen	10		
5		10	Hydrogen Fluoride (HF)	
	Carbon Monoxide	11	Vanadium	
6	Hydrochloric Acid Vapour & Mist (HCI)	12	Chlorine	

F. Parameters For Soil Analysis

SL No	Parameters	SI. No	Parameters
1	pH		
2	Soil Type	9	Phosphorous
		10	Manganese
3	Water Holding Capacity	11	Nitrogen
4	Iron	12	
5	Organic Matter		Sodium
6		13	Potassium
0	Copper	14	SAR
1	Nickel	15	
8	Chlorides		Boron
	Cindides	16	Zinc

G. Fugitive Emission (LEL-CH₄),

Light Intensity (Lux Meter), VOC

- H. Work Zone Monitoring
- I. Waste Sludge Parameters (Non Hazardous & Hazardous)

Member Secretary

Pollution Control Board, Assam



भारत सरकार Govt. of India सूक्ष्म, लागु और मध्यम नंत्रालय MINISTRY OF MIGRO, SMALL & MEDIUM ENTERPRISES





उद्योग आधार



Udyog Aadhaar

GM-DIC -	KAMRUP ME	TROPOL	ITAN
UAN	AS03D00	100207	
Services	D	E	F
Manufacturing	A	В	C
Type of Enterprise	Micro	Small	Medium

Udyog Aadhaar Memorandum

Name of Entrepreneur

SATYA NATH GOSWAMI

2 Social Category

GENERAL

3 Name of Enterprise

ENVIRO - TESTING SERVICES

4 Type of Organization Postal Address

H. NO. 35, BIJAY NAGAR, NOONMATI, GUWAHATI - 781020, ASSAM. KAMRUP METROPOLITAN

State ASSAM

781020

Mobile No: 15/12/2001

9435707936

Email: envirotesting2011@gmail.com

6 Date of commencement

7 Previous Registration details-if any 8 Bank Details

IFS Code

SBIN0006196 30368995867

Bank Account:

9 Major Activity

SERVICES

11	SN	NIC 2 Digit	NIC 4 Digit	NIC 5 Digit Code	Activity Type
	1	71 - Architecture and engineering activities; technical testing and analysis	7120 - Technical testing and analysis	71200 - Technical testing and analysis	Services

11 Persons employed

12 Investment (Plant & Machinery / Equipment's)

10(Rs. in Lakhs)

13 District Industry Centre

KAMRUP METROPOLITAN

Declaration

hereby declare that information given above is true to the best of my knowledge. Any information, that may be required to be verified, shall be provided immediately before the concerned authority.




Click here for Udyog Aadhaar Acknowledgement

GREEN AND ENVIRONMENT AUDIT REPORT

[2022 - 2023]

FOR



PRAGJYOTISH COLLEGE SANTIPUR, GUWAHATI-781009, ASSAM, INDIA

Conducted By



PRACINOTISH COLLEGE
PRACINOTISH COLLEGE
PRACINOTISH COLLEGE
PRACINOTISH COLLEGE

ENVIRO-TESTING-SERVICES
BIJAY NAGAR, NOONMATI, GUWAHATI-781020, ASSAM
MAY-2023

GREEN AND ENVIRONMENT AUDIT REPORT [2022 - 2023]

FOR



PRAGJYOTISH COLLEGE SANTIPUR, GUWAHATI-781009, ASSAM, INDIA

Conducted By



ENVIRO-TESTING-SERVICES BIJAY NAGAR, NOONMATI, GUWAHATI-781020, ASSAM May-2023

01	8-05-2023	Pragjyotish College Santipur, Guwahati-781009, Assam, India	TING STORY	
No.	Date	Description	Checked	Approved
ETS, ENVIRO-TESTING-SERVICES Guwahati	A Report on Green and Environment Audit (2022 – 2023)		Job No. :ETS /KM dated 8/05/2023 Doc: Final Report	

ETS-GUWAHATI

ENVIRO-TESTING-SERVICES

Accredited by SPCB Assam, ISO 9001, ISO 45001, MSME

Bijoy Nagar, House No - 35, Noonmati, Guwahati -781020, Assam

Telephone: 91(0) 3612551788, 919435492765, Email: envirotesting2011@gmail.com

Ref: ETS/PC/GEAR/01/2023

Date: 8th May 2023

COMPLETION CERTIFICATE

This is a Green and Environmental Audit report compiled on the basis of field survey and

field investigation of various environmental components such as Land Use Land Cover,

Micro meteorological Quality, Ambient Air Quality, Drinking Water Quality, Soil

Quality, Noise Quality, Illumination Level, Carbon Footprint, Flora, Fauna along with

environmental and Energy management practices.

The present work was carried out at the request of the Principal, Pragjyotish College,

Santipur, Guwahati, Assam-781009 vide order number PC /Green & Env

Audit/Invitation/2022-23 Dated 18.03.2022. The findings of the study carried out during

the period of May 2022 to April 2023 are presented in this report. All the Analysis of

Environmental Quality Parameters is done at the laboratories of Enviro Testing Services,

Noonmati, Guwahati. The Laboratory is duly recognised by State Pollution Control

Board, Assam, ISO 9001:2015; ISO 45001:2018 and MSME.

For Enviro Testing Services

CHAHATI R

(Dr. Hrishikesh Sarma) Ex. Director, ETS, Guwahati

Date: 8.05.2023

i



ENVIRO-TESTING-SERVICES

Accredited by SPCB Assam, ISO 9001, ISO 45001, MSME

Bijoy Nagar, House No - 35, Noonmati, Guwahati -781020, Assam

Telephone: 91(0) 3612551788, 919435492765, Email: envirotesting2011@gmail.com

ACKNOWLEDGEMENT

Green and Environment Audit Assessment Team thanks Dr. Manoj Kumar Mahanta, Principal, Pragjyotish College for assigning this important work of Green and Environment Audit. We appreciate the cooperation to us for completion of the study.

We would like to convey our sincere thanks to all the Heads of the various Departments of Pragjyotish College for giving us necessary inputs to carry out this very vital exercise of Green Audit.

Our special thanks go to the faculty of Pragjyotish College:

Dr. Jyoti Prasad Das, Department of Geography

Mr. Amit Kumar Pradhan, Department of Botany

Mr. Bhrigu Kumar Nath, Department of Geography

Mr. Himadri Saikia, Department of Botany

Date: 8.05.2023

We are also thankful to other staff members who were actively involved while collecting the data and conducting field survey

For Enviro Testing Services



(Dr. Hrishikesh Sarma) Ex. Director, ETS, Guwahati

Contents

S/N	Titles/ Topics	Page No
	Completion Certificate	i
	Acknowledgement	ii
	Contents	iii
1	Introduction of the Institute	1
2	Brief Outlines of Green Audit	2
3	Objective of Green Audit	3
4	Methodology	3
5.0	Objective wise Analysis	4
5.1	Land Use & Built-up Environment	4
5.2	Geographical Location with Campus Map, Glimpses of College Campus	4-6
5.3	Present status of Micrometeorology, Ambient air, Water, Soil, Noise, Illumination Quality	7-15
5.4	Floral and Faunal diversity	16 - 27
5.5	Management Practices with respect to Water, Energy and Waste	28 -31
6.0	Carbon Footprint	32 - 34
7.0	Organizational Level Efforts	35 - 37
8.0	Recommendations	38
	Annexure	39
	Green Campus Committee	1
	Copy of Electric Power Consumption Bill	II
	Scanned copy of ISO 14001 Certificate	III
	Scanned copy of ISO 9001 Certificate	IV
	Scanned copy of PCB Certificate	V
	Scanned copy of MSME Certificate	VI

1.0 Introduction of the Institute

1.1 Brief Introduction

Pragjyotish College, established on 1st September 1954, seven years after Independence, became a beacon of learning and a symbol of aspirations for the common people of Assam, raring to build a new nation. Pandit Tirthanath Sarma, eminent scholar and litterateur, responded to and actively participated in the nation building by taking charge as the founder Principal of Pragjyotish College. From its modest inception as an arts college, Pragjyotish College has now developed into one of the premier institutions of higher education in Guwahati. At present, it is a well-known full-fledged under-graduate college imparting higher education in multiple streams.

Situated on the western bank of the Bharalu, a rivulet, in the western part of Guwahati, Pragjyotish College is about 1 kilometre away from its confluence with the mighty Brahmaputra. It is about 4 kilometres from the Guwahati Railway Station and at a distance of about 20 kilometres from the Lokapriya Gopinath Bordoloi International Airport. At the backdrop of the college is a beautiful panoramic view of Nilachal Hills, the famous abode of Mother Goddess Kamakhya.

In the emblem of the college, is ingrained the motto "तेजस्विनावधीतमस्तु" (May our study make us illumined) and a conch shell at the centre on an eight-petalled full-blown beautiful-lotus, which symbolizes pure knowledge and the relationship between the teacher and the learner, praying to the Almighty for energy, protection, maintenance that ultimately leads to peace and bliss.

Motto of the College

Tejasvinavadhitamastu (May our study make us illumined)

Vision

To fulfill the visionary aspirations of the regional youth segment through a process of vibrant and continuous innovations and initiatives in multiple spheres of academic as well as professional development, leading to the fullest realisation of the potential of the students.

Mission

- To make teachers and the taught partners in the learning process.
- To promote a student friendly atmosphere for encouraging them to be self-reliant and self-employable.
- To promote extra-curricular activities simultaneously with curricular activities.
- To mould the students into socially conscious human beings.
- To encourage students to think globally and act locally as productive citizens, through the promotion of scientific temper and action.
- To foster and inculcate moral and spiritual accomplishments amongst the students.
- To develop a transparent and responsive administration.
- To undergo self-analysis and self-discovery leading to elimination of bottlenecks in the context of a holistic framework

In its glorious existence of six decades, Pragjyotish College, as alma mater, has produced a galaxy of eminent personalities in all walks of life. The college celebrated its Diamond Jubilee Year during 2013–14.

1.2 Location of the College Campus

Location : Urban

Campus Area : 7.35 Acres Built Up Area : 1.95 Acres

1.3 Physical Structure of the College Campus

Total No of Departments :31 Auditorium :01 Hostel :01 Cafeteria :01 Health Centre :00 Heritage Corner :01 **Stationery Corner** :00 Gymnasium :01 **Teachers Common Room** :01 Libraries :01

1.4 Student, Teacher & Employees Strength

Total Number of Students : 4027

Total Number of Teachers : 83

Total Number. of Employees: 20 (non-teaching)

2.0 Brief Outlines of Green Audit

Green Audit is a process of systematic identification, quantification, recording, reporting and analysis of components of environmental diversity of organization. It aims to analyse environmental practices within and outside of the concerned place, which will have an impact on the eco-friendly atmosphere. Green audit is a valuable means for a college to determine how and where they are using the most energy or water or other resources; the college can then consider how to implement changes and make savings. It can create health consciousness and promote environmental awareness, values and ethics. It provides staff and students better understanding of green impact on campus. If self-enquiry is a natural and necessary outgrowth of a quality education, it could also be stated that institutional self-enquiry is a natural and necessary outgrowth of a quality educational institution. Thus, it is imperative that the college evaluate its own contributions toward a sustainable future. As environmental

sustainability is becoming an increasingly important issue for the nation, the role of higher educational institutions in relation to environmental sustainability is more predominant. The rapid urbanization and economic development at local, regional and global level has led to several environmental and ecological crises. On this background it becomes essential to adopt the system of the Green Campus for the institutes which will lead for sustainable development and at the same time reduce a sizable amount of atmospheric CO₂ from the environment.

The National Assessment and Accreditation Council, New Delhi (NAAC) has made it mandatory that all Higher Educational Institutions should submit an annual Green Audit Report. Green Audit is assigned to the Criteria 7 of NAAC, which is a self-governing organization of India that accredits the institution according to the scores assigned at the time of accreditation. Moreover, it is part of Corporate Social Responsibility of the Higher Educational Institutions to ensure that they contribute towards the reduction of global warming through carbon footprint reduction measures.

3.0 Objective of Green Audit

- (i) Landuse & Built-up Environment
- (ii) Geographical Location with Campus Map
- (iii) Present status of Micro meteorology, Ambient air, Noise, Soil quality and Water quality
- (iv) Floral and Faunal diversity
- (v) Management Practices with respect to Water, Waste and Energy
- (vi) Carbon footprint
- (vii) Organizational Level Efforts

4.0 Methodology

Methodology includes

- (i) Physical inspection of the campus
- (ii) Collection of Primary & Secondary Data
- (iii) Observation and review of the documentation
- (iv) Data analysis

5.0 Objective wise Analysis

5.1 Landuse & Built-up Environment

It encompasses area about 30351.42 sq. mts. Total built-up area is 17199.14 sq.mts. out of the total 30351.42 sq. mts of the campus. Both Assam type and multi-storied RRC construction are found within the campus. The play ground inside the college campus covering an area of about 5058.57 sq mts. The presence of garden inside the campus augments the aesthetic value of the college.

The area coverage of different land use classes

<u>Features</u>	Area (Acres)
Building	1.96
Statue	0.02
Playground	0.21
Roads (inside campus)	0.84
Trees	1.34
Parking Area	0.22
Garden	1.46
Open space	1.30
Total Area	7.35

5.2 Geographical Location with Campus Map

Pragjyotish College is situated at Shantipur, Guwahati, Kamrup(M) district of Assam, within the geo-position

Latitude N 26.253836⁰

Longitude E 92.357961⁰

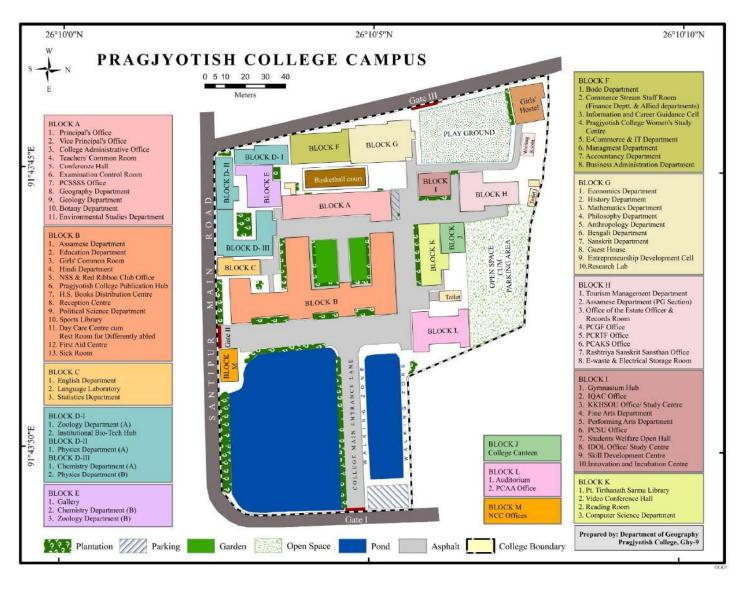


Fig 1: Map of the Pragjyotish College













Glimpses of Pragjyotish College

5.3 Present status of Micrometeorology, Ambient air, Water quality and Soil Quality

5.3.1 Micrometeorology Status

Monitoring Station	Date	GPS Coordinate	
Micrometeorology	16.02.2023	N 26 ⁰ 10 ['] 6.88 ^{''}	E 91 ⁰ 43 ⁷ 47.91 ¹¹

Table 1 : Micrometeorological Study at Pragjyotish College

S/N	Parameters	Unit	Metrological Data at Pragjyotish College Date: 16.02.2023		
1	Tomoroustumo	°C	Min	16	
1	1 Temperature	· · ·	Max	22	
2	Relative Humidity	0/	10.30am	64	
2	Relative Humidity	%	16.30pm	71	
2		17 /1	10.30am	3.8	
3	Wind Speed	Km/hr	16.30pm	4.1	
4	Wind Direction	-	10.30am	NE	
4			16.30pm	SE	

5.3.2 Ambient Air Quality

The average results obtained in the month of February 2023 at Pragjyotish College are presented in Tables 2. All the results meet the National Ambient Air Quality (NAAC) standards.

Monitoring Station	Date	GPS Coordinate	
Ambient Air Quality	16.02.2023	N 26 ⁰ 10 ['] 6.88 ^{''}	E 91 ⁰ 43 ⁷ 47.91 ¹¹

Table 2: Ambient Air Quality at Pragjyotish College

		AMBIEN	NT AIR QUALITY			
	Duration (24 Hour)	T	Average			
S/N	Parameters	Unit	Concentration	Limit	Weather Condition*	Test Method
1	Particulate Matter (PM10)	μg/m³	86.4	100		IS5182(23)
2	Particulate Matter (PM2.5)	μg/m³	54.2	60		CPCB Guideline
3	Sulphur Dioxide (SO ₂)	μg/m³	7.8	80		IS5182(2)
4	Nitrogen Dioxide(NO ₂)	μg/m³	9.1	80	Clear	IS5182(vi)
5	Pb in PM 10	μg/m³	<0.2	1.0		IS5182(vi)
6	Pb in PM2.5	μg/m³	<0.2	1.0		IS5182(vi)
7	Ni in PM10	ng/m³	<0.2	20		IS5182(vi)
8	Ni in PM2.5	ng/m³	<2.0	20		IS5182(vi)
9	As in PM10	ng/m³	BDL	06		IS5182(vi)
10	As in PM2.5	ng/m ³	BDL	06		IS5182(vi)

5.3.3 Noise Quality study

In the present study, the noise level measurements were recorded using a precision sound level meter (Envirotech SLM100) with a measuring range between 0-150 dB. The instrument is calibrated before the measurements are recorded. The microphone was placed at 1.0 m from the facades of house, away from any reflecting surface and 1.2 m above the ground. In each location, adequate number of samples was taken at 10-minute intervals. The noise levels were recorded during day time and meteorological conditions: no wind no rain. The Noise Level Monitored (Table 3) and analyzed is found to be within the CPCB Prescribed Limit

Table 3: Noise Quality at Pragjyotish College

S/N	Locations	GPS Co-ordinate		-	e SPL(dB) to 10 pm]	CPCB Limit SPL(dB)
				Leq	Range	
1	College Main Gate	N 26 ⁰ 10 ⁷ 3.59 ⁷	E 91°43′50.96″	71.2	58 – 71	
2	Near Principal Office	N26 ⁰ 10′5.718″	E 91º43'49.037"	64.2	51 – 66	
3	Near Library	N26º10/5.968//	E91º43'46.8282"	58.1	48 – 61	
4	Near Conference Hall	N26 ⁰ 10'4.73"	E91 ⁰ 43 ⁷ 45.47 ⁷	61.2	54 – 68	75
5	Room no C001	N26 ⁰ 10/3.28//	E91º43/47.002//	54.1	56 - 65	
6	Room no E001	N26 ⁰ 10 ⁷ 3.53 ⁷	E91º43/45.390 ^{//}	56.4	54 - 66	
7	Room no B3	N26 ⁰ 10 ⁷ 5.79 ⁷	E91º43/46.128//	57.4	52 - 64	
8	Near Canteen	N26º10'6.43"	E91 ⁰ 43 ⁷ 46.64 ⁷⁷	57.6	54 – 67	

5.3.4 Drinking Water Quality

Drinking Water and Pond Water samples were collected from various locations of Pragjyotish College and the sampling locations are as follows

	Sr.No.	Sampling Locations	GPS Co-ordinate	
Ī	1	Pond Water Near College Gate (PW)	N26 ⁰ 10 ⁷ 4.51 ⁷ E91 ⁰ 43 ⁷ 50.04 ⁷	
	3	Inside college drinking water facility (DW)	N26 ⁰ 10 ['] 4.54 ^{''} E 91 ⁰ 43 ['] 46.38	

Results of analysis of the most relevant water quality parameters are given in Tables 4. The test method for all the parameters along with tolerance limit as suggested by IS-10500 is presented in Table 3. All the parameters with respect to drinking water quality are found to be within the tolerance limit as suggested by IS: 10500.

Table 4: Various Test Methods of Water Quality Monitoring at Pragjyotish College

S/N	Parameters	Test Methods	IS-10500
1	Odour	APHA 20th Edition, 2150 B	Unobjectionable
2	Temperature (°C)	Thermometry Method	50
3	Turbidity (NTU)	APHA 20th Edition, 2130B	5
4	рН	APHA 20th Edition, 4500-H+B	6.5 - 8.5
5	Conductance (mS/cm)	APHA 20th Edition, 2510B	-
6	Total Dissolved Solid (mg/L)	APHA 20th Edition, 2540 B	500
7	Total Suspended Solid (mg/L)	APHA 20th Edition, 2540 B	-
8	Chloride (mg/L)	APHA 20th Edition, 4500-Cl-B/D	250
9	Residual Chlorine (mg/L)	APHA 20th Edition, 4500-Cl-B	0.2
10	Sulphates as SO ₄ (mg/L))	APHA 20 th Edition, 4500-SO ₄ ²⁻ E	250
11	Nitrate (mg/L)	APHA 20 th Edition, 4500-NO ₃ -B	45
12	Fluoride (mg/L)	APHA 20th Edition, 4500-F D	1
13	Calcium (mg/L)	APHA 20th Edition, 3500 B	75
14	Magnesium (mg/L)	APHA 20th Edition, 3500 B	-
15	Iron (mg/L)	APHA 20th Edition, 3111 B	0.3
16	Manganese	APHA 20th Edition, 3111 B	0.1
17	Zinc	APHA 20 th Edition, 3111 B	5
18	Arsenic	APHA 20 th Edition, 3112 B	0.01
19	Total Coliform (MPN/100 mL)	APHA 20th Edition, 3111 B	0
20	Faecal Coliform (MPN/100 mL)	APHA 20 th Edition, 9221 E	0

 Table 5 : Results of Water Quality Monitoring at Pragjyotish College

S/N	Parameters	Unit	DW	PW
1	Odour		NS	NS
2	Temperature (°C)	°C	24	25
3	Turbidity (NTU)	NTU	0.3	3.1
4	pH	-	7.1	7.8
5	Conductance (mS/cm)	mS/cm	0.46	0.64
6	Total Dissolved Solid (mg/L)	mg/L	61.0	141.0
7	Total Suspended Solid (mg/L)	mg/L	26.0	68.4
8	Chloride (mg/L)	mg/L	24.1	28.6
9	Residual Chlorine (mg/L)	mg/L	<0.01	<0.01
10	Sulphates as SO ₄ (mg/L))	mg/L	7.1	12.6
11	Nitrate (mg/L)	mg/L	6.8	8.2
12	Fluoride (mg/L)	mg/L	0.31	0.24
13	Calcium (mg/L)	mg/L	24.6	28.2
14	Magnesium (mg/L)	mg/L	26.2	29.7
15	Iron (mg/L)	mg/L	0.13	1.1
16	Manganese	mg/L	0.002	0.004
17	Zinc	mg/L	0.003	0.04
18	Arsenic	mg/L	< 0.001	<0.001
19	Total Coliform (MPN/100 mL)	mg/L	03	10
20	Faecal Coliform (MPN/100 mL)	mg /L	NIL	10

5.3.5 Quality of Soil in the Study Area

Soil sample collected locations of the study area is as follows.

Sr.No.	Sampling Locations	GPS Co-ordinate	
1	Near Garden Area	N26 ⁰ 10 ⁷ 4.51 ⁷⁷	E91 ⁰ 43 [/] 50.04 ^{//}

It was analyzed for the most relevant physical and chemical parameters. It may be noted from the results of analysis that many of the soil samples have acidic pH . The presence of N, P, K and organic matter content is considerable for all the locations.

Table 6: Results of Soil Quality Monitoring at Pragjyotish College

S/N	Parameters	[S1]
1	PH (1: 2)	6.6
2	Conductance (ms)	0.36
	Sand (%)	87.4
3	Silt (%)	1.02
	Clay (%)	11.5
4	Water Holding Capacity (%)	46.8
5	Bulk Density (gcm ⁻³)	1.1
6	Cation Exchange capacity (meq/kg)	0.36
7	Nitrogen (%)	0.08
8	Potassium (mg/kg)	17.4
9	Sodium (mg/kg)	22.6
10	Calcium (g/kg)	26.4
11	Magnesium (mg/kg)	34.2
12	Phosphorous (mg/kg)	14.8
13	Organic matter (%)	0.71
14	Sodium Absorption Ratio (SAR)	1.6
15	Zinc (mg/kg)	18.2
16	Copper (mg/kg)	6.8

5.3.6 Illumination Study

Adequate, well-balanced levels of illumination are essential in establishing safe and productive working conditions. Good lighting plays an important role in safeguarding health at work by enabling employees to perform their work comfortably and efficiently. Accordingly, there should be an appropriate level of the light falling on the surface on which workers are working. Excessive contrast, strong glare and light flickering in their fields of vision are also inappropriate.

To ensure good lighting the person responsible for a workplace should arrange for a suitable assessment on the lighting levels in the workplace. Good lighting can decrease errors by 30-60 % as well as decrease eye-strain and the headaches, nausea, and neck pain which often accompany eyestrain.

The Lux Levels were measured during day time in the college campus as well as in the office buildings. In this present study the Installed load Efficacy Ratio (IIER) are calculated as per BEE Lighting Code.

1	A	В	С	D
2		Equation	Value	Unit
3	Time of Measurement		Day time	
4	Room Identification			
5	Number Of lamps			
6	Length of the room			m
7	Width of the room			m
8	Floor Area	A=Length*Width		m^2
9	Height of the lamp from the Plane of measurement			m
10	Room index	(L*W)/Hm*(L+W)		
11	Average room illuminance	(Max+Min.lux)/2*Correction factor		lux
12	Measured/estimated circuit power			W
13	Installed lighting Efficacy	(Avg.illum*Floor area)/Circuit watts		lm/W
14	Target lighting efficacy			lm/W
15	Installed lighting Efficacy ratio (ILER)	Installed lighting efficacy/Target lighting efficacy		

Installed lighting Efficacy ratio (ILER)	Assessment
0.75 or above	Satisfactory to good
0.51 to 0.74	Review suggested
0.5 or less	Urgent action required

Table 7: Results of Installed lighting Efficacy ratio (ILER) at Pragjyotish College

S/N	Location	ILER	Assessment
1	Room No. B1	2.78	Satisfactory
2	Room No. B3	2.58	Satisfactory
3	Room No B14	2.38	Satisfactory
4	Room No C001	2.78	Satisfactory
5	Room No E001	2.91	Satisfactory
6	Office of the Principal	2.28	Satisfactory
7	Library	2.18	Satisfactory
8	Conference Hall	2.68	Satisfactory





Ambient Air and Noise Monitoring at Pragjyotish College





Illumination Study at College Premises





Soil and water Sampling at different locations of Pragjyotish College

Photographic view of Environmental Monitoring at Pragjyotish College

5.4 Floral and Faunal diversity

5.4.1 Floral Biodiversity

The survey was conducted in the month of February and March 2023 following the Quadrat sampling procedure. In the study area the vegetation is a complex of plant communities with considerable diversities. Since the plants showed normal and very good growth, there appears to be no adverse environmental factors prevailing in the area.

Plants of all types, in general, showed healthy and luxuriant growth in terrestrial, aquatic and aerial habitats in the study areas. Leaf diseases (leaf spot and shot-holes) on the aerial parts of the plants were very infrequently observed and did not show any adverse effect on the growth of the plants.

In this present study, different types of flora along with the total of species of the respective flora identified in the college campus are as follows.

Different types of flora	Total number	of species

Tree : 145

Shrubs : 72

List of trees are presented in Table- 7 - 8

Table 7 : List of Trees recorded at Pragjyotish College

S/ N	Family	Scientific name	Vernacular name	English Name	Uses	No.
1	Myrtaceae	Psidium guajava L.	Modhuriaam	Guava	Fruitis edible, young leaves are edible	10
2	Rhamnaceae	Ziziphus jujube Mill.	Bogori	Jujube	Fruitsedible	3
3	Meliaceae	Azadiracta indica Nees.	Neem	Indianlilac	Seed oil is used as pesticides and Insecticides	10
4	Combretaceae	Terminalia bellirica Roxb.	Bhomora	Beleric myrobalan	Dried fruits are used as medicine	1
5	Rubiaceae	Neolamarckia cadamba	Kadam	Burflower tree	Shade tree	6
6	Fabaceae	Cassia fistula	Sonaru	Goldens hower	Avenue tree	2
7	Moraceae	Ficus religiosa	Aahot	Peepal	Bark and ripe fruits are used in treatment of asthma	1
8	Myrtaceae	Syzygium cumini	Kolajamu	Javaplum	Fruitis edible	3
9	Arecaceae	Areca catechu L.	Tamul	Betelnut	Nut is chewed with betel leaf and works as digestive.	2
10	Annonaceae	Monoon longifolium	Debadaru	Masttree	Ornamental	12
11	Arecaceae	Cocos nucifera	Narikol	Coconut	Fruitis edible	2
12	Sapotaceae	Mimusops elengi L.	Bokul	Spanish cherry	Ornamental	13
13	Caesalpinace ae	Delonix regia	Krishnasura	Flame tree	Ornamental	3
14	Fabaceae	Dalbergia sissoo	Sisoo	Indian Rosewood	Avenue tree, Timber is used for making Furnitures	10
15	Anacardiace ae	Mangifera indica L.	Aam	Mango	Fruits Edible	5
16	Myrtaceae	Syzygium jambos	Bogijamu	Roseapple	Fruits edible	1
17	Putranjiviacea e	Putranjiva rouxburghii Wall.	Putranjivi	Child life tree	Leaves are used to treat skin disorders, seed oil is used in siddha and unani practices.	3
18	Santalaceae	Santalum album L.	Chandan	Sandal wood	Used for skin care and beauty purpose	2

19	Fabaceae	Pterocarpus santalinus	Rokto chandan	Red sandal wood	Used for skin care and beauty purpose	3
20	Lamiaceae	Tectona grandis	Segun	Teak	Wood is used in many Purpose	1
21	Araucariacea e	Araucaria columnaris		Christmas pine	Ornamental	6
22	Lythraceae	Lagerstroemia speciosa	Ajar	Queen flower	Ornamental	5
23	Comretaceae	Terminalia chebula	Hilikha	Chebulic myroabalan	Fruit is edible	8
24	Fabaceae	Peltophorum pterocarpum	Radhachura	Copperpod	Ornamental	1
25	Dilleniaceae	Dillenia indica	Ou tenga	Elephant apple	Fruits are edible	1
26	Musaceae	Musa paradisica L.	Kolgos	Banana	Whole plant along with fruits are edible	10
27	Myrtaceae	Eucalyptus maculata Hook.		Spotted Gum	Provide wood, gum and oil is used as medicine	7
28	Phyllanthace ae	Phyllanthus emblica	Aamlakhi	Gooseberry	Fruitis edible	2
29	Rubiaceae	Gardenia angusta L.	Togor	Cape jasmine	Ornamental	1
30	Moraceae	Ficus racemosa	Dimoru	Cluster fig	Ornamental	1
31	Arecaceae	Dypsis lutescens	Momai tamul	Golden canepalm	Fruitsareedible	5
32	Myrtaceae	Melaleuca viminalis		Weeping bottle brush	Ornamental	1
33	Combretacea e	Termanalia arjuna	Arjun	Arjun tree	Bark has medicinal properties, used to treat many diseases	3
34	Moraceae	Ficus rumphii	Pakari bor	Mock Bodh tree	Shade tree	1
35	Fabaceae	Acacia auriculformis	Akashmoni	Earleaf acacia	Ornamental plant	1
35	Rutaceae	Aegel marmelos	Bael	Golden apple	Fruits are edible	1
36	Moraceae	Artocarpus heterophyllus	Kothal	Jackfruit	Fruit is edible	2
37	Fabaceae	Leucaena leucochephala	Subabul	River tamarind	Shade tree	1
38	Arecaceae	Phoenix dactylifera	Khejoor	Date palm	Fruits are edible	5
39	Fabaceae	Albiiz lucidior	Moj	Potka Siris	Shade tree	1

Table 8 : List of Shrubs recorded at Pragjyotish College

SL no.	Family	Scientific name	Vernacular Name	English name	Uses	No.
1	Malvaceae	Gossypiu m arboreum	Kopah	Cotton	Seed hairs are used in textile industry.	1
2	Apocyanaceae	Tabernaemontana divaricata	Kathana	Jasmine	Ornamental	3
3	Apocyanaceae	Cascabela thevetia	Korobi	Yellow Oleander	Ornamental	3
4	Rosaceae	Photinia sp.	Lalbati	Christmas berry	Ornamental	16
5	Cycadaceae	Cycas circinalis	Cycas	Cycas	Ornamental	3
6	Cupressaceae	Cryptomeria spp.		Cryptomeria	Ornamental	8
7	Rutaceae	Citrus limon	Kajinemu	Lemon	Fruits edible	5
8	Apocyanaceae	Calotropis gigantea	Aakon	Milkweed	Gum is used to treat skin disease traditionally	5+
9	Fabaceae	Bauhinia purpurea	Kanchan	Camelfoot tree	Ornamental	5
10	Rubiaceae	Mussaenda erythrophylla	Mussanda	Mussanda	Ornamental	2
11	Rubiaceae	Ixora coccinia L.	Ashok	West Indian Jasmine	Ornamental	7
12	Euphorbiaceae	Codiaeum variegatum	Pataa bahar	Golden dust croton	Ornamental	5
13	Euphorbiaceae	Riccinus communis	Eragos	Castor	Castor oil obtained	5+
14	Cupressaceae	Thuja ocidentalis	Mayurpakhi	Thuja	Ornamental	9



Eucalyptus maculate Hook.



Ficus racemosa



Cycas circinalis



Phoenix dactylifera



Psidium guajava L.



Pterocarpus santalinus



Photinia spp.



Dypsis lutescens



Dillenia indica L.



Syzygium jambos

5.4.2 Faunal Biodiversity

In view of the need to determine the faunal characteristics of the study areas within the constraints of time, a checklist survey method was followed. Checklist surveys are employed primarily to confirm the presence of species, and sometimes the number of individuals of species in a surveyed area.

The survey was conducted during February – March 2023. The natural landscape of Pragjyotish college campus includes green vegetation covers, botanical Garden, open water bodies and marshy land which provides a unique environmental setting conducive for a wide range of floral and faunal diversity. The campus is rich in animals that includes different animal species belonging to the Phylum Arthropoda and Chordata. Among Arthropods 18 species of butterfly and 4 species of Spiders were recorded. Among Chordates, 11 fishes, 4 amphibians, 7 reptiles, 16 birds and 5 mammalian fauna were recorded in the college campus.

Table 9: Different butterfly species recorded at Pragjyotish College Campus

Serial No.	Common Name	Scientific Name
1	Grey Pansy	Junonia alites
2	Common palmfly	Elymnias hypermnestra
3	Black veined Albatros	Appias olferna
4	Great eggfly	Hypolimnas bolina
5	Small branded swift	Pelopidas mathias
6	Himalayan Spangle	Papilio protenor
7	Common Mormon	Papilio polytes
8	Red Helen	Papilio helenus
9	Lime(Swallowtail)	Papilio demoleus
10	Black and white helen	Papilio nephelus
11	Common crow	Eupolea core
12	One Spot grass yellow	Eurema andersonii
13	Indian cabbage white	Appiascanidia
14	Lemon Pansy	Junonia lemonias
15	Common mime	Papilio clytia
16	Common banded demon	Notocrypta paralysos
17	Chocolate demon	Ancistroides nigrita
18	Tailed Joy	Graphium agamemnon
19	Bush hopper	Ampittia dioscorides camerta
20	Dark blue tiger	Tirumala septentrionis





Photographic View of the Fnunal Diversity at Pragjyotish College

Table 10: Different species of spider recorded in the college campus

Serial No.	Scientific Name
1	Argiope pulchella
2	Phintella vittata
3	Nephilia pilipes
4	Ampittia dioscorides camerta

Table 11: Different fishes recorded in two ponds of the college

S.NO	Scientific Name of Fish	Common Name
1	Channa punctatus	Goroi
2	Channa striatus	Shol
3	Cyprinus carpio	Common carp
4	Amblypharyngodon mola	Moa
5	Catla catla	Bhakua
6	Cirrhinus mrigala	Mirika
7	Puntius sophore	Senduri puthi
8	Clarius batrachus	Magur
9	Heteropneustes fossilis	Singi
10	Monopterus cuchia	Kuchia
11	Labeo rohita	Rohu
12	Anabus testudineus	Kawoi
13	Mystus vittatus	Tengra

Table12: Different species of amphibia found in the college campus

Serial No.	Name
1	Bufo melanostictus
2	Rana tigerina
3	Euphlyctis cyanophlyctis_
4	Microhyla ornata

Table13: Different species of reptiles found in the college campus


Serial No.	Name
1	Bungarus fasciatuS
2	Enhydris enhydris
3	Ptyas mucosa
4	Lycodon aulicus
5	Ahaetula nasutus
6	Sphenomorphus macculalus
7	Eutropis carinata

Table14: Different species of Mammals found in the college campus

Sl No.	Name of Species
1	Macaca mulatta
2	Herpestes javanicus
3	Rattus Sp.
4	Pteropus giganteus
5	Pipistrellus coromandra

Table15: Different species of birds found in the college campus

Common Name	Scientific Name
Coppersmith Barbet	Megalaima haemacephala
Black Drongo	Dicrurus macrocercus
Indian Jungle Crow	Corvus culminatus
Common Myna	Acridotheres tristis
Spotted Dove	Spilopelia chinensis
Oriental Magpie Robin	Copsychus saularis
White-breasted kingfisher	Halcyon smyrnensis
House Sparrow	Passer domesticus
Red Vented Bulbul	Pycnonotus cafer
Purple Sunbird	Cinnyris asiaticus
Asian Pied Starling	Gracupica contra
Blue Throated Barbet	Megalaima asiatica
House crow	Corvus splendens
Jungle Myna	Acridotheres fuscus
Asian barred owlet	Glaucidium cuculoides
Asian Koel	Eudynamys scolopaceus
	Coppersmith Barbet Black Drongo Indian Jungle Crow Common Myna Spotted Dove Oriental Magpie Robin White-breasted kingfisher House Sparrow Red Vented Bulbul Purple Sunbird Asian Pied Starling Blue Throated Barbet House crow Jungle Myna Asian barred owlet





Channa punctatus

Catla catla





Labeo rohita

Anabus testudineus





House crow

Blue Throated Barbet

Asian Pied Starling







White-breasted kingfisher

Asian Pied Starling

Black Drongo

5.5 Management Practices with respect to Water, Energy and Waste

5.5.1 Water Management Practices

- ➤ Water Storage per day= 13000. Lt
- ➤ Water Tank Cleaning=Twice per Annum
- ➤ Daily Consumption of water= 12,500 Lt

S/N	Location	Number of storage tank	Capacity
1	ADM Building	2	2000
2	RUSA Building	2	3000
3	Commerce Building	2	2000
4	Heritage Building	1	2000
5	Girls Common Room	1	1000
6	Girls'Hostel	3	3000

Observations

- (i) No leaking taps, pipes, valves were identified in the college premise.
- (ii) There are no any push button taps
- (iii) The college has set-up the one rain water harvesting unit capacity 1000 L within the college campus. The stored water is mainly used in gardening and many other purposes. Apart from this one big pond is also in the campus.
- (iv) The college has optimized its irrigation system at night or early morning hours to minimize evaporation for gardening.
- (v) Water escaping from overflows either inside or outside building was not identified during onsite audit.

5.5.2 Energy Management Practices

- ➤ Electric Load = 80 KW
- ➤ Daily Average Consumption= unit 334 kwh
- Electric Bill paid for the period of 2022-23 =Rs. 11,44,334

Electrical Items in the college	No. of Tubes	No. of CFL Light	No. of LEDs	No. of Fens Celling+wall+exhust	No. of LCD projector	No. of Computers +Printers	No. of photocopier	Common /sophisticated analytical equipments	No. of Ac
Total Electrical components used in the college campus	848	110	349	758	30	30	05	-	42

Observations:

- i) There is minimum or practically negligible use of lights during day time as the building structure has possibility of daylight usage
- ii) The lighting arrangements are well balanced with arrangements to switch ON and OFF
- iii) The policy of college is switch off the lights and other electrical equipment when they are not in use.
- iv) Cleanliness is well maintained. In-house light fittings are cleaned time to time.
- v) Lights are negligibly operated during day time. The lights are operated manually. There is no any sensor-based lighting system
- vi) The college is utilising natural lighting as first preference
- vii) Computers, printers, photocopiers and other equipment are switched off at the end of the day.
- viii) The all the electrical equipment is well operated. The overall electrification system is regularly monitored by a duly qualified electrician.
- ix) Regarding the use of renewable energy college has installed solar panels and Solar street light also
- x) College Management is evaluating the feasibility of introduction of the solar PV generation.

5.5.3 Waste Management Practices

Waste can be solid as well as liquid. Solid waste can be further divided into

- (i) Biodegradable- Like food waste, Garden waste, waste from toilets etc.
- (ii) Non-biodegradable-Like Plastics, tins, glassware etc.

Along with these, there are some hazardous wastes generated from laboratories, and E-waste (Computers, electric and electronic parts). Besides this, liquid waste is also there. The institute has over 4000 stakeholders which includes students, teaching staff and non-teaching staffs, thus a huge amount of waste is generated on a daily basis.

Sl/No.	Source	Type of waste	Approximate amount of waste generated per day
1.	Classroom,	Paper, pen,	
	staff room,	wrappers, plastic	
	Library	bottles etc	Biodegradable waste = 8.5 kg
			Non-biodegradable waste = 2.5 kg .
2.	Laboratories	Chemicals,	Liquid waste= 9.5 kL
		glassware, waste	E waste per annum = 90 kg
		water and solvents	
3.	Toilets	Sanitary napkins,	
		waste water etc.	
4.	Canteen	Disposable plates,	
		leftover food and	
		water, wrappers,	
		plastic bottles etc.	
5.	Office and	Papers, wrappers,	
	computer	plastics, paper	
	centre	pins, E-waste etc.	

Waste management practices adopted by the College

- 1. Solid waste generated in the campus
 - > dry and wet waste are collected in dustbins with two chambers which are placed in the library, teachers' common room, canteen, lecture hall, near classroom etc.
 - > Segregation of solid waste into dry and wet waste in different bins.
 - ➤ Specific waste management plans are adopted to manage solid waste in the campus. College has tie-up with Guwahati Municipal Corporation (GMC) and the generated solid waste is managed with help of GMC.
 - ➤ E-waste includes malfunctioning computer monitors, printers, scanners, calculators, keyboards, mouse, cables, circuit boards, bulbs etc. generated from campus is subjected to handover E-waste authorised agency

2. Toilet waste

- > Soak pits are available in toilets
- ➤ Toilet waste is connected to large tanks. These tanks are cleaned periodically.

3. Other waste

- > Sanitary napkins are subjected to burn in the incinerator.
- ➤ Leaf litters and organic waste are used in the vermicomposting unit
- ➤ Waste like broken bulbs, tubes etc. which cannot be repaired are dumped temporarily at the dumping bin and later on disposed of to the municipality collection van.



Vermicomposting unit at Prgjyotish College Campus

6.0 Carbon footprint due to Transport System

Emission of CO₂ through transport system – both public and private – is very high in India as India is credited with the third rank in carbon emission in this regard. It is estimated that in India, 9% of the total carbon is emitted by the transport system.

In Pragjyotish College during survey it was observed that on an average, there are 51 number of four wheelers are used by faculty while 156 number of two wheelers are used by students and staff. Further very few students use bicycles. It is appropriate to calculate the petrol consumption separately for four wheelers and two wheelers.

The fuel consumption by vehicles is determined by the type of vehicle, year of manufacturing, maintenance status, traffic system of the particular area, etc. High-end and medium-range bikes consume different quantities of petrol.

Conversion table to calculate carbon emission by vehicles per litre is very complicated in view of the local variables to be taken for calculation. Instead, a simple but universally accepted calculation calendar for various types of fuels and their CO₂ conversion rate was adopted.

6.1 Emissions of CO₂ by transport system at Pragjyotish College

It is estimated that the average mileage covered by each vehicle is about	10 km.
The total mileage covered by the 150 number of two wheelers per year	$(156 \times 10 \times 200) = 312000 \text{ km}$
The average mileage covered by four wheelers is also the same	8 km per day
The total mileage covered by 49 four wheelers per year	$(51 \times 8 \times 200) = 81600 \text{ km}$
The total mileage covered by two and four wheelers per year	(312000+ 81600) = 393600km
The standard fuel consumption for two wheelers is taken	35 km / 1L of Fuel
The standard fuel consumption for Four wheelers is taken	15 km / 1L of Fuel
The total quantity of petrol consumed by 156 number Two Wheelers	(312000 /35) = 8914 L
The total quantity of fuel consumed by 51 number four wheelers per year	(81600/15) = 5440 L
The total fuel consumption per year (Two+ Four) Wheelers	(8914 + 5440) = 14354 L
Combustion of 1 litre of diesel/petrol leads to the emission of CO ₂	2.68 kg
The total quantity of CO ₂ emitted by 13798 litres of fuel per year	$(14354 \times 2.68) = 38468 \text{ kg}$

6.2 Flora and Carbon Footprint Reduction

Carbon Absorption Capacity of Flora at Pragjyotish College

The carbon footprint calculation is based on the following standard accepted assumptions

- Carbon absorption capacity of one full grown tree = 6.8 kg CO₂
- Carbon absorption capacity of one semi grown tree = 3.4 kg CO₂
- Carbon absorption capacity of one Shrubby vegetation = 0.2 kg CO₂

Total CO₂ absorption Capacity of Flora

Type of Tree	Total No. of Tree	Amount of CO ₂ absorption/ tree (kg)	Total CO ₂ absorption (kg)
Full Grown	145	6.8	986
Semi Grown	72	3.4	245
	Total a	1231	

6.3 Oxygen Emission Capacity of Flora at Pragjyotish College

The carbon footprint calculation is based on the following standard accepted assumptions

- Oxygen Emission capacity of one full grown tree = 117.6 kg O_2
- Oxygen Emission capacity of one semi grown tree = 58.8 kg O₂
- Oxygen Emission Capacity of 400 number of Shrubby vegetation = 550 kg O₂

Type of Tree	Total No. of Tree	Amount of O ₂ Emission / tree (kg)	Total O ₂ Emission (kg)
Full Grown	145	117.6	17052
Semi Grown	72	58.8	4234
	Total	21286	

6.4 Summary of Carbon Footprint Reduction at Pragjyotish College

Carbon Absorption Capacity of Flora	1231 kg
Oxygen Emission Capacity of Flora	21286 kg
The total quantity of CO ₂ emitted by vehicles	38468 kg

6.5 Summary of Carbon Footprint per person at Pragjyotish College

Total Carbon Footprint in Tonnes	:	38.5
Total Carbon Footprint in kg	:	38468
Total Average number of persons in the College	:	3800
Carbon emission per person in kg	:	38468/3800 = 10.1
Carbon emission per person in kg	:	10.1 kg

7.0. Organizational effort

S/N	Items	Responses
Orgai	nizational effort	
1	Is the college having campus green team?	Yes. Copy Attached
2	Have you established an environmental mission/vision for your campus	Yes. College has established Environment to make the students and teachers aware about the environmental issues and challenges. The college has organized several programmes addressing environmental awareness among students and community as well (e.g. World Wetland Day, 2 nd February; World Environment Day, 5 th June; World Wildlife Conservation Day, 4 th December; World Soil Day 5 th December).
3	College initiates any tree plantation programme	Yes. programme organized within and outside the college campus particularly on College Foundation Day and World Environment Day (5 th June)
4	How may numbers of existing tree, shrubs and herbs species	Tree- 145, Shrubs- 72
5	How may numbers of existing full-grown tree, semi grown trees	Full Grown - 145 Semi Grown – 72
6	Is there any lawn in the college campus? If yes what is area	Yes

7	Is the college encouraging sustainable behaviour via: Education campaigns? Such as Posters, placards, Messages, incentives? Contests? awards?	Yes, College organized various programme encouraging sustainable behaviour such as World Environment day (5 th June), World Wetlands day (2 nd February), National Science day (28 th February), International Yoga Day (21 st June), World AIDS Day(1 st December), No Tobacoo Day (31 st May), Ekta Divas (31 st October); Wildlife Conservation Day (4 th December); World Soil Day (5 th December) and many more.
8	Is the college staff modelling sustainable behaviour for students, peers, and community?	Yes. Various community development works in terms of education, health & hygiene, environmental education etc. has been initiated.
9	Is the college having solar, wind, or other forms of renewable energy?	Yes. Planning for solar PV generation
10	What are the good practices pertaining to Transport?	Encourage the use of public transport, Bicycle and Zero vehicle movement in the college campus atleast one day in a week.
11	What is the average number of vehicle movements in terms of two & Four wheelers	Two Wheelers: 145 - 160 Four Wheelers: 40 – 54
12	Has the college initiated to reduce its carbon footprint	Yes, College has taken several initiatives to reduce total carbon footprint amount within the college campus.
13	Has the college adopted any specific measures to reduce pollution	To motivate students, social service competitions are being held on special occasion such as college week, environment day, Science Day, Azadi ka Amrit Mahotsav etc., where they are awarded for their active participation.



Celebration of World Environment Day in the College Campus





Clean Drive at bank of the river Brahmaputra by student of Pragjyotish College





Rain water harvesting Unit and Street Solar Light

8.0 Recommendations

Water Management

- (i) The college Management needs to consider the low flow faucets, as the replacement for the existing conventional taps.
- (ii) The toilet and wash room should be equipped with push button
- (iii) Sprinkler and drip irrigation should use for gardening
- (iv) The college should install more rain water harvesting unit to cater the need of the college as well as to save ground water
- (v) More advanced water purification treatment facilities may be installed within the campus in order to ensure safe drinking water.

Energy Management

- > The public lights within the campus may be run with solar panels and the existing capacity of the solar panels should increase. Authority should take action to replace the existing lights with LED lamps.
- Energy auditing should be done with the help of Energy Management Centre (EMC)

Waste Management

- > Specific waste management plans should be adopted to manage solid waste in the campus, use of plastic carry bags, plastic glass/ cups/plates and flex boards should be banned inside the College to create a plastic free zone.
- > For managing organic wastes, the existing vermicompost plant may be improved in organised way
- There should be a proper system for the management of hazardous wastes.
- > ETP and STP should install in the campus properly

Green Management

- > Green habitat concept should be adopted for all the building construction activities of the college in future, which may help a long way in reducing energy usage, increasing aesthetic appeal of the buildings and class rooms, besides reducing carbon foot print.
- Further, more green spaces should be established all around the campus around larger trees and shades for the benefit of the students. All these aspects should monitor by Green Campus Committee.
- Air quality, drinking water quality should monitor annually.

ANNEXURE

Scanned copy of Green Campus Committee of Kanya Mahavidyalaya Annexure 1:

Scanned copy of electric bill paid receipt Annexure 2:

Scanned copy of ISO Certificate Annexure 3: Scanned copy of PCB Certificate Annexure 4: Scanned copy of MSME Certificate Annexure 5 :



OFFICE OF THE PRINCIPAL

PRAGJYOTISH COLLEGE

GUWAHATI - 781 009

Email: pragcollege@yahoo.co.in

Website: www.pragjyotishcollege.org.in
Fax & Telephone: 0361-2544531

Dated: 28.02.2019

A Committee is constituted with the following faculty members to undertake a **Green Audit** for the college.

Members of the Green Audit Committee:

- 1. Dr. Manoj Kumar Mahanta, Principal, Chairperson
- 2. Dr. Jyoti Prasad Das, Convener (Department of Geography)
- 3. Amit Kumar Pradhan, Member (Department of Botany)
- 4. Bhrigu Kumar Nath (Department of Geography)
- 5. Himadri Saikia, Member (Department of Botany)

The Committee will continue until further orders from Authority.



Assam Power Distribution Company Limited

NAME OF ELECTRICAL SUB-DIVISION / IRICA FATASIL ESO / IRICA GEG-L
CIN 140106NS2001SGC007242
GSTN 18AA8CL13543727
ELECTRICITY BALL

Printed attributes on the same of

Controlled Controller Care Number 1912

CONTROL THE PRINCIPAL PRAGRYOTISH

Address SANTIPUR GEWAHATI 9 GUWAHATI

Contact Number 1864049762 Errail: Pragodege@yshoo.co.in Taste Category HT LV BULK SUPPLY (GOVERNMENT Male: Number 21102485

Exectly Votinge Level. Supply Voltage Level 11 KV

Consumer Number: 906000002737

Old Consumer Number 63000001300

DIR Number 2171 Pole Number 000

Connected Load in KW 80.0 Contracted Demant H.KVA 94.11

Land Security 175400 000

Bill Amount: 160620.000

Due Date: 23-Sep-2023

Bit Number 900114463 Bit Penos 81-Aug-2023 To 31-Aug-2023

B# Date 108-Sep-2023 Number of Days: 31.

Meter Stimus RUNNING Billing Status, NORMAL

Meter Reading Details

Electronical	The Part of the Pa	100						
Reading Type	Mater Number		Previous Reading In York			Current Export in KWh	Difference Reaching in KWIII	College Control of KWIN
(KWH(Nisrmal)	21102465	30.0	4824 330	0.000	5414 230	0.000	589 500	0.000

Units Consumed	PF Fenalty/Rabate	LT Metering Penalty	OTR Penalty	HT Rotore	Voltage Rebate	Voltage Penalty	Billable Units in
Namual 17697.0	546.840	530.610	0.000	0.000	0.000	0.000	17681 070
Recorded Densand	OR RVA) 2.71	Maximum Demarkt (V	n KVA2 81.17	Billing Demand I	In (CVA) 94.11	Average Power Fac	
Power on Hours	743	Freeze Amount	0.0	Oxygen Plant	Rebate 0.00	Availability Percent	age

Billing Details

Greent Diemand	Outstanding Amount	Adjustment Amount	Solor Reballe	Net Bill Amo	witti .		
is. 180619.640	Fla. 0.000	Fla. 0.000	0.000	Rs. 16062	0.000		
				in Words: 5& Hundr	Rupees One ed Twenty C	e Lakh Sixi Inly	y Thousand
LEASE PAY YOUR	DILL ON TIME AND HELP US TO	D SERVE YOU BETTER	Charges	Breokup			
			Details		Units	Rate	Amount
			Energy C	harge(Normal)	17681.070	7.150	120419-350
			Total En	ety Charge			128419.050
			Energy C	harge Ro-			0.000
			Reoftop	Iclar Adjustment			0.000
			Demand PCVA)	Food Charge	0431V	150.0	14370-41
			FPAA CI	ROOM:		0.70	12376.75
			Electrical	Dies		11111111111	7039.5
			120000000	Approximation of the second			FQ295.00
			Gove, Su	ALCOHOL: THE PARTY OF THE PARTY		0,0	0.0
Energ	v Consumption (Las	st Month's Bill)	Gove, Su	ALCOHOL: THE PARTY OF THE PARTY		0,0	-
Energ	y Consumption (Las	st Month's BIII)	Gove, Su	mity vol Parcelly		400.0	0.0
m 17,100	y Consumption (Las	st Month's Bill)	Govi. Su Overdrav Meter Re	mity vol Parcelly			0.0
17,300 0 13,300	y Consumption (Las	st Month's Bill)	Govi. Su Overdrav Meter Re Charges	mity of Penalty of for disharoured			0.0 0.0 433.35
0 15.300 0 15.300 0 12.300	y Consumption (Las	st Month's Bill)	Govt Si Overdon Meter Ro Charges Charges	midy, yal Penalty ht for dishunaured inopal			0.0 0.0 4)3:33 0.0
# 17.300 # 15.300 # 12.700 0 10.001	y Consumption (Las	st Month's Bill)	Covil Gui Overtitat Motor Re Changas changas Areas Pi Areas Pi	midy, yal Penalty ht for dishunaured inopal			0.0 0.0 433.34 0.0
0 15.300 6 15.300 7 12.700	y Consumption (Las	st Month's Bill)	Gorf. Gu Dventov Motor Fo Charpes chaque Arrear P Arrear S Convert.	midy, and Pennally ht for dishunauted incopal witherge			0.0 0.0 403.0A 0.0 0.0 0.000
0 15.300 0 15.300 0 12.766	y Consumption (Las	st Month's Bill)	Good Gu Dverdow Motor Fo Charges charges Arrear P Arrear S Comment I Adjustin	setly, set Panelly for dehinewest inopal solvege forovege	due tlate		0.0 0.0 4)2:3A 0.0 0.000 0.000
0 17,300 0 15,300 0 12,766 0 10,005 0 7,500	y Consumption (Las	st Month's Bill)	Corr. Gu Dvertice Motor Re Charpes charges Arrear P Arrear S Comment I Adjustin	selfy, self Penelly fol for dehinewest inopal inopal inthege furchings mr. Attount			0.0 0.0 413:3A 0.0 0.000 6:300 0.000

Checked by E&OE

Prepared by: 40008501

Signature with seal





This is to Certify that the Management System of

ENVIRO TESTING SERVICES

BIJAY NAGAR, NOONMATI, GUWAHATI - 781020, ASSAM, INDIA

has been found to conform to the Environmental Management System standard:

ISO 14001:2015

This certificate is valid for the following scope of operations:

ENVIRONMENTAL ASSESSMENT, MANAGEMENT, GREEN AUDIT AND ENVIRONMENTAL AUDIT

Certificate No.: IN19503B

Date of initial registration

Date of this Certificate

Surv. audit on or before/ Certificate expiry

Recertification Due

08 February 2023

08 February 2023

07 February 2024

07 February 2026

Accreditation

This Certificate remains valid subject to satisfactory surveillance audits.





Director



ICL/FM-001/REV06

For verification and updated information concerning the present certificate visit to www.iclcert.com

This certificate is property of Integral Certification (P) Ltd. and shall be returned immediately when demanded.

Integral Certification (P) Ltd.

301, U-60 (3rd Floor), Shakar Pur, Laxmi Nagar, Delhi-110092

E-mail: info@iclcert.com Website: www.iclcert.com

Contact No.: +91-9319332223





This is to Certify that the Management System of

ENVIRO TESTING SERVICES

BIJAY NAGAR, NOONMATI, GUWAHATI - 781020, ASSAM, INDIA

has been found to conform to the Quality Management System standard:

ISO 9001:2015

This certificate is valid for the following scope of operations:

ENVIRONMENTAL ASSESSMENT, MANAGEMENT AND MONITORING FOR SOIL, WATER, AIR, FLORA AND FAUNA.

Certificate No.: 09110783A

Date of initial registration

Date of this Certificate

Surv. audit on or before/ Certificate expiry

Recertification Due

24 August 2022

24 August 2022

23 August 2023

23 August 2025

Accreditation

This Certificate remains valid subject to satisfactory surveillance audits.





ICL/FM-001/REV06

For verification and updated information concerning the present certificate visit to www.iclcert.com

This certificate is property of Integral Certification (P) Ltd. and shall be returned immediately when demanded.

Integral Certification (P) Ltd.

301, U-60 (3rd Floor), Shakar Pur, Laxmi Nagar, Delhi-110092

E-mail: info@iclcert.com Website: www.iclcert.com

Contact No.: +91-9319332223





Pollution Control Board, Assam

Department of Environment & Forests: : Government of Assam)

অসম প্রদূষণ নিয়ন্ত্রণ পরিষদ (অসম চৰকাৰৰ বন আৰু পৰিৱেশ বিভাগ)



No.WB/GUW/T-2445/13-14/200

Dated Guwahati the 09th March, 2023

OFFICE ORDER

In exercise of the powers conferred under section 17(2) of the Water (Prevention & Control of Pollution) Act. 1974 and section 17(2) of the Air (Prevention & Control of Pollution) Act, 1981, the Pollution Control Board, Assam is pleased to renew the recognition of the Laboratory for a period of six (6) months in favour of M/s. Enviro Testing Services, Bijoy Nagar, House No. 35, Noonmati, Guwahati-22, Kamrup (M), Assam awarded vide Pollution Control Board, Assam order No. WB/GUW/T-2445/13-14/198 dtd.19.02.2022. This Renewal of recognition is awarded subject to the following terms & conditions for the purpose of analyzing certain parameters discharged from the industries or any other institutions.

Terms & Conditions:

- The recognition shall be valid till 08th September, 2023.
- 2. The recognition may be revoked or withdrawn subject to the violation of the following conditions:-
 - The laboratory shall carry out analysis only for the parameters authorized by the Board as mentioned in the certificate of approval.
 - ii. The laboratory shall carry out analysis of samples as per IS, APHA code of Federal Regulation and should specify the method in the analysis report.
 - iii. The laboratory will keep a proper record of receipt of samples, the reading of each and every parameter analyzed and calculation of results of all parameters on permanent register and will subject to inspect by the Board.
 - iv. The samples collected should be analyzed within seven (7) days from the date of collection and copy of the same along with the brief inspection report to be sent to Pollution Control Board, Assam.
 - v. The accredited laboratory will collect samples as required by the process, which will be divided in two parts. One part will be analyzed, while the other part will be preserved for thirty days. For air samples, the used thimbles and filter papers will be preserved for six (6) months so that the Board can check randomly and verify the credibility.
 - vi. The Board officials may visit laboratory for checking preserved samples at random.
 - vii. The Laboratory must submit information on whether ETPs/APCDs installed by the respective unit was running or not along with test report. At the time of collection samples by the Laboratory, all the processes of the unit should invariably be running. The analysis report should generally reflect site conditions and capacity at which the industry was running at the time of sampling.
 - viii. Records pertaining to inventory of the chemicals/ reagents shall be kept properly on a permanent register and will be subject to inspection by the Board.
 - ix. Laboratory will submit details of staff involved in sampling and testing and the person coming for collection of sample should have authority letter of Laboratory.
 - x. Any change in address, staff or other additions/ alterations in the facilities of the laboratory should immediately be reported to this office within fifteen (15) days.

Contd....p/2

आस्त्रेत पेउ



Pollution Control Board, Assam

(Department of Environment & Forests : : Government of Assam)

প্ৰদ্যণ নিয়ন্ত্ৰণ পৰিষদ

(অসম চৰকাৰৰ বন আৰু পৰিৱেশ বিভাগ)

-2-

xi. Prior information is to be given to the concerned Regional Officers and Head Office for collection of sample and Regional Officers/Field Officer will associate during the sampling.

xii. The approval shall be suspended or cancelled if the Board has reason to believe that the data reported by the Laboratory is repeatedly erroneous. Further the Laboratory and its key personnel shall be liable to be proceeded against for imposition of penalty in case the Board has reason to believe that the data reported by the Laboratory is intentionally manipulated.

xiii. If it is found that the aforementioned Laboratory has any involvement with any of the industry against whom allegations have been made forging of Board's Authority, will result in withdrawal of recognition apart from other legal proceeding as provided under existing

xiv. If the laboratory failed to achieve the satisfactory performance regarding testing of the coded samples supplied by the Pollution Control Board, Assam will result in withdrawal of

xv. The instruments/equipment should be always kept in working and perfectly calibrated

xvi. The Laboratory has to submit a brief plan on safety measures undertaken for risk management pertaining to the work environment.

xvii. In legal matters, the analytical reports of the above laboratories will not be binding to the Board and such reports generated by the State Board will always prevail over.

xviii. Regarding compliance of occupiers, Boards analytical report and opinion will stand final over the reports and opinion of the aforesaid laboratory.

xix. Board will have every right to accept or reject the analytical and other reports submitted by the aforesaid laboratory without assigning any reason thereof.

- xx. National Accreditation Board for Testing and Calibration Laboratories (NABL) is mandatory at the time of Next renewal of recognition i.e from the year 2023 onward.
- 3. This order will remain valid for six (6) month with effect from the date of issue of this order subject to the outcome of Hon'ble Gauhati High Court Order in WP(C)/8468/2018. But the said recognition may also be withdrawn at any time in case of violation of any of the aforementioned conditions or any of the conditions mentioned in Annexure-A(i) & (ii) or for any other unlawful activities, which are not proper under the law of the land.

4. This order has been passed as per the approval of the Competent Authority.

Memo No.WB/GUW/T-2445/13-14/200-A

Dated Guwahati the 09th March, 2023

1. The ACES, Central Laboratory, PCBA for information and necessary action.

2. M/s. Enviro Testing Services, Bijoy Nagar, House No.35, Noonmati, Guwahati-22, Kamrup (M) for information and necessary action.

Member Secretary

Head Office: Bamunimaidam, Guwahati - 781021, Assam: India. Phone: 2652774 & 2550258: Fax: 0361-2550259; Gram: POLUTIONCONTOL E-mail: membersecretary@pcbassam.org; Website: www.pcbassam.org Regional Offices at : Dibrugarh, Golaghat, Sibsagar, Tezpur, Guwahati, Bongaigaon, Nagaon & Silchar.

LIST OF PARAMETERS MENTIONED BELOW:-

A. Water & Waste Water

SI. No	Parameters	SI. No	
1	pH	27	Ammonical Nitrogen
2	Temperature	28	TKN
3	TSS	29	Phosphate
4	Zine	30	Iron
5	BOD	31	Lead
6	COD	32	Copper
7	Total Dissolved Solids	33	Nickel
8	Chloride	34	Cr (Total & Hexa)
9	Sulphate	35	Cadmium
10	Oil & Grease	36	Aluminium
11	Sodium	37	Manganese
12	Phenol	38	Arsenic
13	Odour	39	Insecticides
14	Turbidity	40	Total Acidity
15	Alkalinity	41	DO
16	Conductivity	42	Cobalt
17	Total Hardness	43	Vanadium
18	Calcium hardness	44	Molybdenum
19	Magnesium Hardness	45	Silver
20	Nitrate	46	Hydrazine
21	Sulphite	47	Barium
22	Fluoride	48	Colour
23	Residual Chloride	49	Anionic Detergent
24	Boron	50	Mercury
25	Free Ammonia	51	Selenium
26	Sulphide	52	Nitrite

B. Bacteriology & Bio-Assay

SI. No	Parameters
1	Total Coliform
2	Fecal Coliform

C. Noise Parameter

Noise Level Monitoring - Noise in dB(A)

Addl. Chief Env. Scientist
Pollution Control B. As
Bamunimaidam, Camanati

D. Ambient Air Parameters

St. No	Parameters	SI. No	Parameters
1	Oxides of Sulphur	8	Benzene
2	Oxides of Nitrogen	9	Benzo (a) Pyrine
3	PM 10	10	Arsenic
4	PM 2.5	11	Nickel
5	Ozone	12	Total Hydrocarbon
6	Lead	13	Formaldehyde
7	Carbon Monoxide	14	Ammonia

E. Stack Parameters

Sl. No	Parameters	Sl. No	Parameters
1	Oxides of Sulphur	7	Nickel
2	Oxides of Nitrogen	8	Hydrogen Sulphide
3	Particulate Matter	9	Carbon Dioxide
4	Oxygen	10	Hydrogen Fluoride (HF
5	Carbon Monoxide	11	Vanadium
6	Hydrochloric Acid Vapour & Mist (HCl)	12	Chlorine

F. Parameters For Soil Analysis

Sl. No	Parameters	Sl. No	Parameters
1	pH	9	Phosphorous
2	Soil Type	10	Manganese
3	Water Holding Capacity	11	Nitrogen
4	Iron	12	Sodium
5	Organic Matter	13	Potassium
6	Copper	14	SAR
7	Nickel	15	Boron
8	Chlorides	16	Zinc

G. Fugitive Emission (LEL-CH₄),

Light Intensity (Lux Meter), VOC

- H. Work Zone Monitoring
- I. Waste Sludge Parameters (Non Hazardous & Hazardous)

Addi. Chief Env. and In Control B



भारत सरकार Government of India सूक्ष्म, लघु एवं मध्यम उद्यम मंत्रालय Ministry of Micro, Small and Medium Enterprises



UDYAM REGISTRATION CERTIFICATE

UDYAM REGISTRATION NUMBER

UDYAM-AS-16-0015132

NAME OF ENTERPRISE

ENVIRO TESTING SERVICES

TYPE OF ENTERPRISE *

SNo	. Classification Year	Enterprise Type	Classification Date
1	2023-24	Micro	29/04/2023

MAJOR ACTIVITY

SERVICES

SOCIAL CATEGORY OF ENTREPRENEUR

GENERAL

NAME OF UNIT(S)

S.No.	Name of Unit(s)	
1	ENVIRO TESTING SERVICES	

OFFICAL ADDRESS OF ENTERPRISE

Flat/Door/Block No.	-	Name of Premises/ Building	BIJOY NAGAR,
Village/Town	Kamrup,	Block	-
Road/Street/Lane	NOONMATI,	City	Assam,
State	ASSAM	District	KAMRUP, Pin 781020
Mobile	9435732705	Email:	envirotesting2011@gmail.com

DATE OF INCORPORATION / REGISTRATION OF ENTERPRISE

15/12/2001

DATE OF COMMENCEMENT OF PRODUCTION/BUSINESS

15/12/2001

NATIONAL INDUSTRY CLASSIFICATION CODE(S)

SNo.	NIC 2 Digit	NIC 4 Digit	NIC 5 Digit	Activity
1	70 - Activities of head offices; management consultancy activities	7010 - Activities of head offices	70100 - Activities of head offices	Services
2	70 - Activities of head offices; management consultancy activities	7020 - Management consultancy activities	70200 - Management consultancy activities	Services
3	71 - Architecture and engineering	7110 - Architectural and engineering	71100 - Architectural and engineering	Services

	activities; technical testing and analysis	activities and related technical consultancy	activities and related technical consultancy	
4	71 - Architecture and engineering activities; technical testing and analysis	7120 - Technical testing and analysis	71200 - Technical testing and analysis	Services
5	74 - Other professional, scientific and technical activities	7490 - Other professional, scientific and technical activities n.e.c.	74904 - Security consulting	Services

DATE OF UDYAM REGISTRATION

29/04/2023

Disclaimer: This is computer generated statement, no signature required. Printed from https://udyamregistration.gov.in & Date of printing:-29/04/2023

For any assistance, you may contact:

1. District Industries Centre: DIC KAMRUP (ASSAM)

2. MSME-DFO: GUWAHATI (ASSAM)

Visit: www.msme.gov.in; www.dcmsme.gov.in; wwv



Follow us @minmsme &









^{*} In case of graduation (upward/reverse) of status of an enterprise, the benefit of the Government Schemes will be availed as per the provisions of Notification No. S.O. 2119(E) dated 26.06.2020 issued by the M/o MSME.